
REPORT BY AN EXPERT GROUP

Encourage corporate measuring and reporting on research and other forms of intellectual capital RICARDIS: Reporting Intellectual Capital to Augment Research, Development and Innovation in SMEs



Interested in European Research?

RTD info is our quarterly magazine keeping you in touch with main developments (results, programmes, events, etc.). It is available in English, French and German. A free sample copy or free subscription can be obtained from:

European Commission Directorate-General for Research Information and Communication Unit B-1049 Brussels Fax (32-2) 29-58220 E-mail: research@ec.europa.eu Internet: http://europa.eu.int/comm./research/rtdinfo/index_en.html

EUROPEAN COMMISSION Directorate-General for Research Directorate M – Investment in research and links with other policies Unit M2, Open co-ordination of research policies

E-mail: rtd-invest-feedback@ec.europa.eu

Contact: Ludivine Rébala

European Commission Office: SDME 9/85 B-1049 Brussels Tel (32-2) 29-59156 Fax (32-2) 29-67026

Email: Ludivine.Rebala@ec.europa.eu

EUROPEAN COMMISSION

Reporting Intellectual Capital to Augment Research, Development and Innovation in SMEs

Report to the Commission of the High Level Expert Group on RICARDIS

Encourage corporate measuring and reporting on research and other forms of intellectual capital

June 2006

Directorate-General for Research Support for the coherent development of policies Specific Programme: 'Integrating and Strengthening the European Research Area'

EUR 22095 EN

2006

Europe Direct is a service to help you find answers to your questions about the European Union

Freephone number (*): 00 800 6 7 8 9 10 11

(*) Certain mobile telephone operators do not allow access to 00 800 numbers or these calls may be billed.

LEGAL NOTICE

Neither the European Commission nor any person acting on behalf of the Commission is responsible for the use which might be made of the following information.

The views expressed in this publication are the sole responsibility of the author and do not necessarily reflect the views of the European Commission.

Cover image copyright: @GettyImage

A great deal of additional information on the European Union is available on the Internet. It can be accessed through the Europa server (http://europa.eu.int).

Cataloguing data can be found at the end of this publication.

Luxembourg: Office for Official Publications of the European Communities, 2006

ISBN 92-79-02149-4

© European Communities, 2006 Reproduction is authorised provided the source is acknowledged.

Printed in Belgium

PRINTED ON WHITE CHLORINE-FREE PAPER

Table of Contents

Pre	ace	7
Exe	cutive Summary Introduction Intellectual Capital is the hidden driver Intellectual Capital is the result of, and the prerequisite for, successful R&D Barriers for investing in R&D The contribution of IC Reporting Existing regulations and guidelines Differences in the adoption of IC Reporting Policy options to stimulate IC Reporting	9 9
1.	Introduction 1.1 Background 1.2 Objectives of RICARDIS 1.3 Scope of RICARDIS 1.4 Working Method of RICARDIS 1.5 Structure of the report	17 17 21 21 25 26
2.	 Linking IC Reporting to R&D 2.1 The role of R&D in SMEs in the EU 2.2 The role of R&D and Intellectual Capital in value creation 2.3 Barriers to R&D investment 2.4 Finance and Investment for Intellectual Capital 2.5 The contribution of improved IC Reporting 2.6 Relationship with other Management Tools 	27 27 31 38 42 47 54
3.	 Current IC Reporting Practices 3.1 Existing Regulations on IC Reporting and their Development 3.2 Survey on existing IC Reporting methods and guidelines for research intensive companies 3.3 Differences in the Adoption of IC Reporting 3.4 IC Reporting in Research & Technology Organizations 	57 57 62 73 77
4.	 Guidance for IC Reporting	81 81 82 84
5.	 Policy Recommendations 5.1 Establish a European Adoption Task Force 5.2 Produce a practical guide on IC Reporting 5.3 Use IC Reporting as an important criteria for public support for resear intensive SMEs 5.4 Apply IC Reporting as a tool for government agencies, Higher Educa and Research Organisations 5.5 Commence further research on IC Reporting 5.6 Set up a Standardization Steering Group for IC Reporting 	107 tion 108 109 110
App	5.7 Encourage the Banks to develop new forms of financeendix A. High Level Expert Group	114 117

Appendix	κВ.	Names of Guests of Workshops June 2005	119
Appendix	сC.	Austrian Universities Act 2002	120
Appendix	۲D.	Glossary of Terms	125
Appendix	κE.	Glossary of Abbreviations and Acronyms	129
Appendix	٢F.	Information on Intangibles by Spanish Companies	131
Appendix	۲G.	Guidelines, Cases and Tools	133
1.	Danis	h: IC Statements - The New Guideline	133
2.	Germ	an: Wissensbilanz	138
3.	Austri	ian: ARC IC Report	140
4.		ish: Intellectus Model ®	141
5.		ish: IC-Rating™	143
6.		um: ICV calculation	144
7.		h: IC-dVAI [®]	145
8.	Europ	bean: MERITUM	147
9.		nese: Guidelines for Disclosure of IA Based Management	148
10.		alian: Guiding Principles on Extended Performance Manageme	
Appendix	κН.	The AIAF model	151
Appendix I.		The ELIOP case	156
Appendix J.		References	157

Preface

This report has been produced by an expert group, set up by the Directorate General for Research of the European Commission(EC), in order to stimulate Reporting of intellectual capital in research intensive SME's¹ by identifying on the one hand a number of recommendations to research intensive SME's and private stakeholders (financial organisations, accounting and other business organisations) and on the other hand public policy options to stimulate research intensive SME's to report on their intellectual capital.

The expert group was created as part of the overall implementation of the European Commission's Research Investment Action Plan² (the '3 % Action Plan'). It consisted of selected experts and stakeholder representatives in the field drawn from research bodies, the business sector and public authorities. Notably EARTO, the European Organisation of Research and Technology Organisations, has identified the importance of this issue at an early stage and supported the idea of establishing an expert group in this field. Its mandate was to define and set out:

- Guidelines for research-intensive SME's on how to highlight the business case for R&D investments by reporting on their intellectual capital;
- Recommendations for investors and private stakeholders on how to interpret and value intellectual capital statements and how to encourage companies to report on their intellectual capital.
- Recommendations for public policy makers on how to stimulate companies to report on their intellectual capital.

In order to achieve the task set out in its Terms of Reference, the expert group reviewed and assessed the definition of research intensive SME's, the relevant categories of intellectual capital, why these are important to research intensive SME's and the financial sector and how we can stimulate research intensive SME's to report on their intellectual capital. Also an overview has been provided of recent initiatives, current challenges and existing trends, as well as comparative analysis based on a number of case studies. The findings of this report are in many cases also applicable not just to SME's, but also to other types of companies and to research organizations. The group has also considered how its recommendations may be taken forward by Community, Member State or private sector initiatives.

Xabier Goenaga Head of Unit M02 – Open co-ordination of research policies DG RTD, European Commission

¹ Terms of Reference for an expert group on Reporting of Intellectual Capital for increasing investment in Research and Development. European Commission, DG Research, January 2005.

² European Commission, Investing in Research: An Action Plan for Europe, COM (2003)226

Executive Summary

Introduction

In December of 2004 the Directorate General for Research and Technological Development (DG RTD) of the European Commission (EC) set up a High-Level Expert Group to propose a series of measures to stimulate the reporting of Intellectual Capital in research intensive Small and Medium-Sized Enterprises (SMEs). The Expert Group has focused on enterprises that either perform Research and Development (R&D), or use the results of R&D to innovate and has also considered the implications for the specialist R&D units of larger enterprises, dedicated Research & Technology Organizations and Universities. In this report the Expert Group presents its findings, leading to seven recommendations to stimulate the reporting of Intellectual Capital in SMEs by raising awareness, improving reporting competencies, promoting the use of IC Reporting and facilitating standardization.

Intellectual Capital is the hidden driver

The traditional accounting model is based on the principle of *historic cost* and for this reason, only a very narrow range of intangibles is included within financial statements. In providing a record of what has happened in the past, historic cost accounts provide a useful starting point in assessing the performance of a business however, without forward looking information, the picture that they provide is incomplete.

IC Statements take a different and complementary stance by considering those things which are valuable in evaluating the future (rather than only the past) and this means that a much wider range of intangibles need to be included. The methodology of considering historical financial statements and forward-looking IC Statements together, is aimed at improving the transparency of the way in which an organisation is seeking to create value.

At the centre of this assessment is the quality of decisions being made by management, which relate to the future prospects of the business. First and foremost, IC Statements are primarily about internal reporting, management and control of the business. This internal focus is an essential prerequisite for management to develop the ability to communicate what they are doing to external audiences; this is of particular importance when the organisation needs to seek finance from banks, or equity from investors.

A good IC Report will improve an organisation's internal processes for managing its overall resources, both tangible and intangible. Even more importantly, it will provide a sound basis for improving the quality of the dialogue with financiers by explaining why the organisation does what it does and how it is building the resources and capabilities necessary to succeed in the future. IC Statements help to clarify the way in which competitive advantage is being built by providing a narrative which explains both value chain positioning and the business model for value creation.

For research-intensive SMEs, with their focus on R&D, innovation and future prospects, the ability to provide a credible picture of what is being done and why this will result in future success, is particularly important. In the Communications on Investing in Research: an Action Plan for Europe COM[2003]226 and the

Communication on business-related services COM[2003]747, the European Commission intends to address this issue of improved identification, measuring and reporting; in order to overcome the present lack of reliable information about an enterprise's Intellectual Capital. This is especially relevant for research intensive SMEs which, although IC intensive, have less means to convince investors about the value of their Intellectual Capital than larger enterprises.

Intellectual Capital has been defined as the combination of an organization's Human, Organizational and Relational resources and activities. It includes the knowledge, skills, experiences and abilities of the employees, its R&D activities, organizational routines, procedures, systems, databases and its Intellectual Property rights, as well as all of the resources linked to its external relationships; such as with its customers, suppliers, R&D partners, etc (MERITUM, 2002). Intellectual Capital can be both the product of R&D activities and the enabler for creating greater value from R&D. This combination of intangible resources and activities allows an organisation to transform a bundle of material, financial and human resources into a system capable of creating stakeholder value. For intangibles to become part of the intellectual capital of an organisation, these have to be durably and effectively internalised and/or appropriated by it.

Intellectual Capital is the result of, and the prerequisite for, successful R&D

Intellectual Capital is a key element in an organisation's future earning potential. Theoretical and empirical studies show that it is the unique combination of the different elements of Intellectual Capital and tangible investments that determines an enterprise's competitive advantage. R&D and innovation can be regarded as one element of Intellectual Capital. However, research intensive enterprises invest not only in R&D and innovation, but also in other forms of Intellectual Capital. Empirical studies provide evidence for the tight link and contingency between investments in R&D, Innovation, Human Resources and Relational Capital.

Investments in R&D alone are not sufficient. To succeed, a research-intensive SME needs to master critical complementary assets, either in ownership or as part of a wider value constellation. Reporting on R&D and innovation resources by the SME is not sufficient in itself, but needs to be supplemented by reporting on crucial complementary assets, developing the ability to sense and seize new opportunities, as well as learning to protect its Intellectual Capital.

Barriers for investing in R&D

Investments in R&D and innovation are intangible investments per se, which entail greater risk and uncertainty than other investments. The problem of protecting the Intellectual Capital, the frequent long-term character of the investment and the lack of understanding of the nature of research and innovation, make it harder for investors to assess such investments. Hence, the perceived risk is appraised as being high, often higher than necessary. Moreover, in general, research-intensive SMEs have a disadvantage in comparison to larger enterprises with respect to interest rates and bank charges. Most research-intensive SMEs cannot share this risk by carrying out a portfolio of projects, the way that larger companies do, because they can only invest in a single innovation or research project at a time.

The main barriers for investing in R&D and innovation by research-intensive SMEs can be grouped into four areas: i) lack of financial resources, ii) lack of knowledge, iii)

lack of human capital and iv) lack of management competences. Empirical evidence shows that all four barriers can be addressed by IC Reporting.

The contribution of IC Reporting

IC Reporting is the process of creating a story that shows how an enterprise creates value for its customers by developing and using its Intellectual Capital. This involves identifying, measuring, and reporting its Intellectual Capital, as well as constructing a coherent presentation of how the enterprise uses its knowledge resources. Often this process leads to the writing of an *IC Statement*, a report on the organisation's Intellectual Capital that combines numbers with narratives and visualizations, which can have two functions:

- · complement management information (internal management function);
- complement the financial statement (external reporting function).

The main idea behind IC Reporting is that financial information informs about the past performance of the enterprise but tells nothing about its future potential. The future potential of an enterprise lies, not within its financial capital, but in its Intellectual Capital. Creating transparency about the enterprise's Intellectual Capital will enable it to manage its intangible resources better, increase its staff's confidence and motivation as well as imparting greater certainty to investors and other stakeholders about its future earnings potential.

The benefits of IC Reporting for research-intensive SMEs fall into two categories: The first category is its potential to function as an internal navigation tool to help develop and allocate resources – create strategy, prioritise challenges to the SMEs development, monitor the development of the SMEs' results and thus facilitate decision-making. Within research-intensive SMEs, the need to manage intellectual resources is bigger and, at the same time, more difficult. From this function follows a second category of benefits, which is the potential of IC Reporting to function as a communication tool to the SMEs' environment. It can be used to attract resources – financial resources, human resources, relationships with partners and customers, and technological resources. This benefit is of tremendous value to research-intensive SMEs, because for them it is much more difficult and complex to attract resources.

An IC Statement is complementary to a financial statement as it provides insight into important resources that are not found on the balance sheet, including knowledge, access to networks, and human resources. An IC Statement is complementary to a business plan as it shows *how* value will be created through R&D and describes the role of the various components of intellectual capital. Therefore it can provide – unlike a business plan – transparency into the hidden value drivers of R&D investments and pinpoint the availability (or absence) of the key complementary assets that are crucial to bringing the results of R&D to the market profitably.

Empirical evidence shows that the use of IC Reporting by research-intensive SMEs can help highlight the business case for R&D, thus improving access to finance. IC Statements provide more certainty about the situation of the enterprise, thereby leading to less variance between appraisers, such as financial analysts and smaller information asymmetries. In turn, this will lead to improved capital allocation. In the long run this systemic process will stimulate extra economic growth, because research-intensive SMEs grow relatively faster and are more easily established than traditional firms.

Through its function as a communication tool, an IC Statement *directly* tackles the problem of market failure in the capital markets for research-intensive SMEs.

However, the process of creating an IC Statement will also help management to better understand its own business; which will help to improve their dialogue with investors. This *indirect* contribution of an IC Statement is just as valuable as the direct contribution.

Existing regulations and guidelines

Existing regulations on the treatment of Intellectual Capital in accounting (mostly referred to as 'intangible assets') led to its only receiving limited recognition on the Balance Sheet; as can be seen from the IAS 38 standard. IAS 38 is a restrictive accounting standard which would lead to most internally generated intangible assets being immediately expensed. This standard codifies the traditional accounting approach, which defines an asset in such a way as to exclude "assets" that cannot be directly linked to a revenue stream. The Standard does not consider the nature of the economic attributes across the different types of intangible investment and the potential relevance of this information to the firms' stakeholders.

However, in this area there are some interesting developments in Germany, Denmark and Austria. In Germany the GAS 12 standard contains a recommendation that companies report about their Intellectual Capital in the Management Report, although this is not an obligation. In Denmark there is a requirement that companies disclose in their Management Report information on their Intellectual Capital, if this is a relevant aspect of their economic activity. In Austria IC Reporting is mandatory for all universities as of January 1st, 2006. Of special interest to Europe are recent developments in Australia and Japan. In Australia a *Society for Knowledge Economics* was established in June 2005 following a mandate from the Australian government, which includes among others CPA Australia, the Institute of Actuaries of

Origin	Name	Key Focus	Benefits	Links
Austria	ARC IC Report	Structured presentation of goals, potentials, processes, and resuming intangible & tangible results.	Holistic view on the "intellectual status and current 'value'" of the organization. Justification of tax payers' investments in public R&D.	www.arcs.ac.at/publik/ fulltext/wissensbilanz/ ARCS Wissensbilanz 1999.pdf
Denmark	Danish Guidelines	Portfolio of investments in, and effects of, knowledge resources. Relates practices and purposes of IC resources.	Supports IC management and reporting. Develops IC indicators. Identifies properties of IC Statements for analysis and benchmarking.	www.videnskabsministeriet.dk/ icaccounts/
Europe	MERITUM	Differences between intangible resources and intangible activities.	Supports IC management and reporting. Provides a set of characteristics that indicators should have.	www.uam.es/meritum
France	IC-dVAL®	Performance indexes and IC value.	Support management and IC Reporting. Building awareness of IC. Internal and external signalling of IC value and performance.	www.icforcommunities.com
Germany	Wissensbilanz	IC processes	Supports management decision making	www.akwissensbilanz.org
Iceland	PiP project	Indicators	Harmonized indicators that facilitate benchmarking	<u>http://nhki.si.is/</u>
Spain	Intellectus Model ®	Dividing IC into its minimum components	Adaptability to each organisation	http://www.ofenhandwerk.com/ oklc/pdf_files/K-4_deCastro.pdf
Sweden	IC-Rating™	IC position	Visibility of IC, finds areas to improve and enables benchmarking	www.intellectualcapital.se

Australia and Microsoft Australia. The Australian government believes that the knowledge-based economy requires new business models, management skills and organisational practices. The first task of the Society was to develop Guiding Principles on Extended Performance Management aimed at the management and reporting of Intellectual Capital. In Japan a governmental Subcommittee on Management & Intellectual Assets has proposed a new model for the voluntary reporting of intellectual assets. In its interim report, the committee specifically states that the goal is to arrive at regulatory disclosure of IC related information. The decision to publish a Japanese model now is motivated by the expectation that this "(...) will have a big impact in the worldwide trend. Also it may be possible to set a de facto standard." (Subcommittee on Management & Intellectual Assets, 2005).

Across Europe several guidelines have been developed that offer help on how to draw up an IC Statement (see box on previous page). These guidelines are adapted to local circumstances and business culture and differ from one to another with respect to their orientation (internal versus external reporting) and methodology.

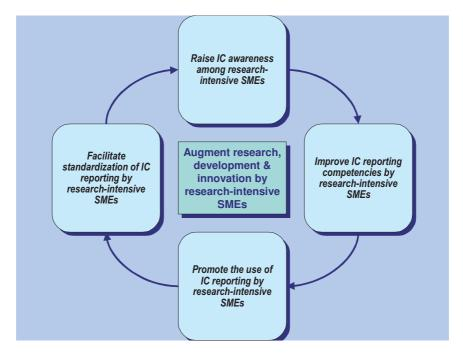
Differences in the adoption of IC Reporting

Despite the existence of a variety of useful IC guidelines, it is clear that take up is very patchy with some success stories in, for example, some of the Nordic countries whereas in most regions a culture of IC Reporting has yet to be developed. Terminology is an important aspect because the mere act of planning – which is widespread within SME's in general and research intensive SME's in particular – means that aspects of IC Reporting will be practiced as part of the planning process, although not thought of, or referred to, as IC Reporting. It is therefore vital to highlight the importance of intangibles in making the best use of existing planning processes. In this regard there is much within the range of existing IC guidelines which can help SME's to make better quality investment decisions. In companies where knowledge sharing and teamwork is important, we would expect IC Reporting to be welcomed, as an integral part of the planning process, providing it is based on practical, flexible and easy to follow guidance ("ready to use templates" for example); which will be identified by the SME's as basic common sense.

Policy options to stimulate IC Reporting

Adoption of IC Reporting will help to mitigate the difficulties encountered by researchintensive SMEs to find financing for their research and innovation projects and thereby contribute significantly to increasing research investments in Europe. Part of the well-identified market failures in the financing of research and innovation by research-intensive SMEs is due to a lack of transparency into their intellectual capital and complementary assets. The use of IC Reporting as a management and reporting tool can help to counter these failures. Creating more transparency, both externally and within enterprises, about the role of intellectual capital and complementary assets in successful innovation will lead to a better understanding of value creation by research-intensive SMEs and provide a better basis for decision-making to managers and investors.

Stimulating IC Reporting requires an approach from the European Commission aimed at a process of coordination and convergence of guidelines that will empower national policies and will allow translation and adoption in the various member states at different speeds and levels. Common in all national approaches must be the sequence starting from the internal implementation of IC awareness, followed by improving IC Reporting competencies and IC management routines that provide the basis for the use of IC Reporting. As SMEs learn how to make the best use of their intangibles and prepare relevant IC Statements, an important step towards more effective management behaviour will have been achieved. As IC Reporting is spread among research-intensive SMEs, the standardization of IC Reporting can be facilitated.



A concerted effort to augment R&D in research-intensive SMEs

The Expert Group considers governmental policy initiatives in these four areas to be necessary. This is because the capital markets for funding the research and innovation of research-intensive SMEs do not perform well. Moreover, research-intensive SMEs often do not posses the competences to develop and present the business case for R&D. Furthermore, standardisation and diffusion/dissemination of IC Reporting are important policy tasks when coordination failures impede the correct functioning of markets; resulting in lack of transparency. In the field of IC Reporting, diffusion and standardisation are very important and can be interpreted as a framework condition; because they help to reduce the risk. Furthermore, the support of competence development and investments in Intellectual Capital is vital as these complementary investments are important to become a successful innovator³. Finally, the Expert Group feels that Europe should maintain its leadership in the proliferation of IC Reporting and the development towards a global standardization of IC related information. The recent developments in Japan and Australia call for concerted and prompt action.

The Expert Group has formulated seven policy recommendations that can be seen as a set of options for the Commission to practically address improved identification, measuring and reporting of Intellectual Capital; as intended by the Commission's Communications on "Investing in Research: an Action Plan for Europe" COM[2003]226 and the Communication on business-related services COM[2003]747. Together these steps will create an upward spiral, boosting financial capital for, and investments in, R&D by research-intensive SMEs.

³ See also Bessant and Dodgson (1996) who argue that innovation policy should address the capability gap of firms.

The recommendations draw partially from earlier work done for the Commission on increasing the transparency of Intellectual Capital, especially the recommendations provided by the PRISM project (PRISM, 2003) and the Study on the "Measurement of Intangible Assets and Associated Reporting Practices" (Zambon, 2003). These recommendations support and expand ongoing activities and actions of the Commission, especially those related to the 3% Action Plan (COM[2003]226), related to business related services (COM[2003]747), the Research and Innovation Action Plan, and i2010 (SEC[2005]717). The following table provides an overview of the seven policy recommendations of the Expert Group listing the proposed actions, actors and the rationale for the activities.

WHAT SHOULD BE DONE?	WHO ACTS?	WHY SHOULD THEY ACT?
 Establish a European Adoption Task Force that oversees and catalyses the development of IC Reporting and Management in research intensive SMEs and acts as a learning platform. The Adoption Task Force should carry out three Work Packages: Raise IC awareness among research-intensive SMEs Improve IC Reporting competencies by research intensive SMEs Promote the use of IC Reporting by research intensive SMEs 	European Commission	 To maximise the speed by which good practices spread across European settings; To facilitate mutual learning between member States on prototyping experiments; To maintain momentum in developing Intellectual Capital in research intensive SMEs; To promote the sharing of good practices between member states; To highlight good practices and develop ambitions for IC Reporting towards the convergence of methods;
Work Package 1: Raise IC awareness		
1.1 Promote existing guidelines and increase awareness	 European Adoption Task Force Member States 	 To increase awareness of Intellectual Capital, complementary to ongoing activities to increase awareness about appropriate use of risk capital; To leverage what already has been achieved on IC Reporting in the EU.
1.2. Develop an IC Portal	 European Adoption Task Force Member States 	 To increase awareness; To facilitate the sharing of good practices.
1.3. Create an IC Reporting Award for countries, regions, enterprises and persons	 European Adoption Task Force Member States Business associations News papers / media Universities / Business Schools 	 To create awareness of best practices; To support those SMEs who are willing to act as frontrunners.
1.4. Motivate specific industries that involve a lot of research intensive SMEs to adopt IC Reporting (e.g. software industry)	 European Adoption Task Force Business associations 	 To engage with specific business associations and use them as leverage to stimulate adoption.
Work Package 2: Improve IC Reporting		
1.5. Act as a catalyst in the development and inclusion of state-of-the-art IC Management and Reporting modules into science, engineering and business schools curricula	 European Adoption Task Force Member states 	 To ensure that every student – especially from business – receives basic awareness/ training regarding IC Management and Reporting; To complement ongoing intellectual property awareness and training activities.
1.6. Support (examined) "IC Guides" initiatives (IC Guides are people that can help enterprises use IC Reporting)	 European Adoption Task Force Member States Business associations 	 To develop expertise and help for research intensive SMEs; To find and educate IC Guides.
Work Package 3: Promote the use of I 1.7. Establish prototyping activities with research intensive SMEs in EU countries	 C Reporting by research intensive search intensive search intensive search initiatives and coordinates together with Member States, possibly supported by the new OMC-net. 	 Sive SMEs To develop practices and awareness in the research intensive SME segment and to share best practice all over Europe.

V	WHAT SHOULD BE DONE?	WHO ACTS?	WHY SHOULD THEY ACT?
1.8.	Increase the role of banks, investors and infomediaries through networking activities	 European Adoption Task Force Business associations Professional associations 	 To complement current actions to improve access to finance with IC Reporting; To include Intellectual Capital in rating systems that enable potential investors to appraise the risks and rewards associated to investments in research intensive SMEs.
	Produce a practical guide on IC Reporting for research intensive SMEs, banks, investors and infomediaries	European Commission	 Show research intensive SMEs in an easy-to- understand way how IC Reporting can benefit their business.
	Use IC Reporting as an important criterion for public support	 European funding mechanisms and financing institutions should take the lead and act as first mover 	 To improve the quality of investment proposals by research-intensive SMEs; To create awareness about potential of IC Reporting amongst investors and analysts.
	Apply IC Reporting as a tool for government agencies	European CommissionMember States	 To set the right example; To improve the management of government agencies.
	Commence further research (from the very beginning, impact should be analysed after 2 years): e.g. research on new business models' dynamics and the importance of Intellectual Capital; research on Intellectual Capital for nations, regions, cities and other emerging communities	 European Commission Universities and Business Schools Applied science researchers 	 To facilitate learning from using IC Reporting in practice; To develop an understanding of the systemic drivers of IC development; To spread good practices systematically; To develop a systematic knowledge base; To test IC Reporting; To find a scientific, legitimate base for investments in Intellectual Capital (R&D); To support future managers' understanding of its importance and how to handle Intellectual Capital.
	Set up an International Standardization Steering Group to facilitate the development of consensus-based standardization of taxonomies, indicators, and IC Statements for research-intensive SMEs and help develop XBRL standards	 European Commission, preferably together with OECD, USA, and Japan Business associations Professional associations Accounting bodies XBRL system governing bodies 	 To initiate the development of standards on IC Reporting by organisations that represent different stakeholders, as well as the users of IC Reports; Contacting the XBRL system governing bodies with the aim of developing a prototype for IC items.
	Encourage Banks to develop new forms of finance for research based SME's	 Banks Regulatory Bodies 	 Lending by Banks based on small margins over cost of funds does not allow the Banks to provide support for any but the least risky needs of research intensive SME's. Examples of good practice of innovative lending amongst banks need to be identified, highlighted and disseminated. Encouraging banks to focus on Intellectual Capital will help them to better align what they do to assist wealth creation amongst research intensive SME's. It will also send a powerful message to research intensive SME's who are seeking support from banks, by requiring a credible plan for value creation through which the importance and relevance of Intellectual Capital is properly explained.

1. Introduction

1.1 Background

1.1.1 IC Reporting by research intensive SMEs

In December of 2004 the Directorate General for Research and Technological Development (DG Research) of the European Commission, set up a High Level Expert Group to propose a series of measures to stimulate the reporting of Intellectual Capital in research intensive Small and Medium-Sized Enterprises (SMEs) (see Appendix A). Although Intellectual Capital is the hidden driver of the Knowledge-based Economy, because it is not included in the traditional accounting model it is mostly ignored in the decision-making process for investments in Research and Development (R&D). Creating greater transparency in the process of identifying and reporting Intellectual Capital can improve the quality of the dialogue between investors and research-intensive SMEs, as well the internal process of managing resource allocation and augment the finance available to carry out R&D and innovation.

Intellectual Capital has been defined as the combination of an organization's Human, Organizational and Relational resources and activities (MERITUM, 2002). It is like the roots of a tree that allow the tree to grow, now and in the future (see Figure 1). A more detailed definition of Intellectual Capital will follow below.

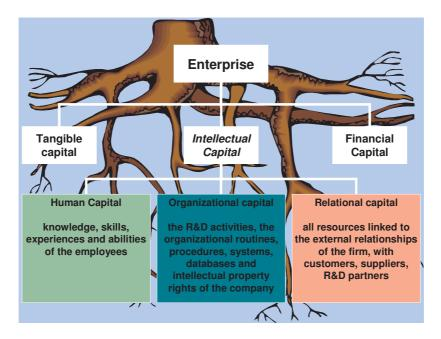


Figure 1 The Intellectual Capital roots of the enterprise

DG Research recognizes the vital role that SMEs play in creating sustainable growth in the EU. SMEs are increasingly considered to be the powerhouse of Europe's economy. They account for 99.8% of the total number of companies, for two-thirds of employment and nearly 60% of value added (TERSTI, 2003). Therefore, DG Research has asked the Expert Group to focus on research intensive SMEs. The

overall objective was to identify, on the one hand, a number of recommendations to research intensive SMEs and private stakeholders (financial organizations, accounting and other business organisations) and, on the other hand, public policy options to stimulate research intensive SMEs to develop an IC Reporting culture.

1.1.2 Innovation, R&D and the Knowledge Economy

The economy is rapidly becoming a global marketplace characterized by fierce competition, increasing consumer demands and the need for value added products and services. The only way for enterprises to survive in this Knowledge-based Economy is to differentiate themselves by continuous innovation, in order to improve their processes, products, services, networks and reputation.

Enterprises innovate in many different ways, ranging from *technological product innovation*, based on new knowledge generated by in-house basic research and via innovation by applied research, to *marketing innovation*, based on existing models and concepts. Innovation may involve the generation of knowledge that is new to the world through R&D activities and it can be based on existing knowledge that is only new to the enterprise. R&D can be done in-house, or alternatively the results of R&D can be in-sourced from specialized Research & Technology Organizations or Universities.

Knowledge plays a vital role in all these various types of innovation, which is why the Lisbon European Council in March 2000 has set the objective of making Europe the most dynamic Knowledge-based Economy in the world. The central role of knowledge was restated by the High Level Group on the Lisbon strategy, which recommended the realisation of the Knowledge-based Economy as the top priority for the EU.

The European Council of March 2005 has re-launched the Lisbon strategy by refocusing on growth and employment in Europe, striving to strengthen competitiveness by investing above all in knowledge, innovation and Human Capital; in order to raise the potential for economic growth. Knowledge, accumulated through investment in R&D, innovation and education, is a key driver for long-term growth. Policies aimed at increasing investment in knowledge and strengthening the innovation capacity of the EU economy, are at the heart of the Lisbon strategy for growth and employment.

1.1.3 The challenges of R&D

Because of the important role in innovation of the generation of new knowledge through R&D, the Barcelona European Council in March 2002, set the target of raising the European research effort to 3% of the EU's GDP and proposed that two thirds of this should come from increased funding of research by the private sector. This target was reconfirmed at the March 2005 European Council. To become a genuinely competitive, Knowledge-based Economy, Europe must become better at producing knowledge through research, diffusing it through education, and applying it through innovation.

R&D has been defined as consisting of creative work, undertaken on a systematic basis, in order to increase the stock of knowledge, including knowledge of man, culture and society, and the use of this stock of knowledge to devise new applications (OECD, 2002). Europe has two challenges when it comes to improving the role of R&D in innovation. The first is to increase the total amount of creative work undertaken. The second is to improve the new knowledge's productivity, through application and innovation, by generating value.

In order to increase the total amount of creative work undertaken, Europe needs an increase in financial investments in R&D, not only by the public sector but also from within enterprises and by attracting investment by outside investors. However, investing in the innovation-creativity process is inherently risky (Lev, 2001). Often, only a small number of R&D activities are successful in creating value. Furthermore, it is frequently difficult to exclude other enterprises from enjoying the benefits of an enterprise's investments in R&D; because it is difficult to 'protect' knowledge.

Realizing the full benefits from new knowledge and new technologies depends critically on the diffusion and application of these technologies throughout the economy. In order to improve the productivity of new knowledge in generating value, enterprises need to take into consideration the whole value constellation sitting between R&D and the end users, whose purchases underpin the value creation process. Not only the amount and quality of the R&D is important, but also the packaging of the fruits of R&D into products and services which meet the needs of end users.

1.1.4 IC Reporting and R&D

Intellectual Capital plays a vital role in the creation of value through R&D. First, R&D is an activity that *creates* Intellectual Capital in the form of knowledge. Second, to create value from the fruits of R&D, enterprises need Intellectual Capital in the form of complementary assets. According to Teece (2000, p. 25), "Complementary assets matter because knowledge assets are typically an intermediate good and need to be packaged into products or services to yield value". Typically, the design of a new car is without any value without production, marketing, distribution, servicing and even complementary financial assets.

Therefore it can be said that Intellectual Capital is the product of combining the products of R&D with the complementary assets that result in value creation. However, not many enterprises systematically analyse, manage, measure, and report their Intellectual Capital. This underexposure of their Intellectual Capital might lead to a bias in the allocation mechanism of the financial markets towards traditional sectors, rather than research based businesses. It might also lead to a bias in the internal allocation mechanism within companies.

In the Communication on "Investing in Research: an Action Plan for Europe" COM[2003]226 and the Communication on business-related services COM[2003]747 the European Commission intends to address this issue of improved identification, measuring and reporting in order to overcome the present lack of reliable information about the Intellectual Capital of an enterprise. This is especially relevant for research-intensive SMEs that often are IC intensive but have a lower capacity, in comparison with larger enterprises, to convince investors about the value of their Intellectual Capital.

Although a wide range of methods for measuring and reporting Intellectual Capital have been developed during the last decade, especially for internal managerial purposes, the take up in companies is still quite low. Articulating the value of Intellectual Capital is problematic and therefore attracting capital for investments in it is much harder to achieve than doing so for investments in tangible assets. Investors are reluctant to invest in Intellectual Capital because of its inherent high-risk nature. Since Intellectual Capital is now the main driver of value creation and growth, this negative investment bias is seen as harmful, particularly for research-intensive and innovative enterprises.

By improving transparency, IC Reporting can strengthen the business case for R&D in two ways. First, IC Reporting can help research-intensive SMEs to improve their

understanding of the value constellation of R&D, the drivers of value creation and the important role of complementary assets, thus improving the *quality* of the business case for R&D. It makes the management of the research-intensive SMEs' intangibles a conscious and deliberate exercise, so that objectives and actions are developed and implemented with a view to growth and effectiveness. The impact on the internal management of the research intensive SME, and on its ability to attract relevant resources, is very important in an intangible economy where the question of what management really is, is still relatively unknown. The IC Statement can make research intensive SMEs more professional in their approach to managing the business. The process of creating an IC Statement often proves to be a very fruitful learning experience for the management of research intensive SMEs, one that also helps the company to align various views on the enterprise that might exist within itself.

Second, IC Reporting can help improve the dialogue between investors and investees, improving the *cogency* of the business case for R&D and thereby improving access to finance. It communicates revealing information about the enterprise's intangible resources: It contributes to transparency in the business model and it provides information about the activities of research-intensive SMEs to develop and exploit them. In this way, the IC Statement makes complex resources, such as competencies and relationships, visible; thereby reducing risk and uncertainty to internal as well as external stakeholders. When the IC Statement presents the constellation of intangible resources it draws up a balance sheet of resources not previously visible. This in turn reduces uncertainty about the resources that play a key role in the enterprise's operations.

IC Reporting can improve the quality as well as the cogency of the business case for R&D, but the latter will not happen without the first. The internal purpose of IC Reporting (improving the quality of the business case) and the external purpose of IC Reporting (improving the dialogue with investors) go hand in hand. In order to be convincing, an IC Statement needs to be truthful. Using IC Reporting merely for window-dressing will not work.

Through its function as a communication tool, an IC Statement *directly* tackles the problem of market failure in the capital markets for research intensive SME's. However, the process of creating an IC Statement will help management to better understand its own business, which in turn will help to improve their dialogue with investors. This *indirect* contribution of an IC Statement is just as important as its direct contribution.

1.1.5 RICARDIS

In December of 2004 the Directorate General for Research and Technological Development (DG Research) of the European Commission (EC), set up a High Level Expert Group (HLEG) to propose a series of measures that could stimulate reporting of Intellectual Capital in research intensive SMEs. The establishment of this expert group was based on the action "Encourage corporate measuring and reporting on research and other forms of intellectual capital" that was announced in the Communication "Investing in Research, an Action Plan for Europe" COM[2003] 226.

The acronym RICARDIS reflects the objective of the High Level Expert Group to stimulate **R**eporting of Intellectual **C**apital to **A**ugment **R**esearch, **D**evelopment & Innovation in **S**MEs.

Via a combination of collective and individual work, the Expert Group prepared all of the necessary material to enable it to discuss the key issues during a series of meetings and then draw up its conclusions. It has formulated and presented a number of policy guidelines and recommendations in this Report, which includes all of the relevant background analysis and findings of the Expert Group's work. The composition of the High Level Expert Group can be found in Appendix A.

1.2 Objectives of RICARDIS

The Expert Group was asked to identify, on the one hand, a number of recommendations to research intensive SMEs and private stakeholders (financial organizations, accounting and other business organisations), and on the other hand, public policy options to stimulate research intensive SMEs to report on their intellectual capital. The focus on research intensive SME's was justified by the fact that these are a potential source for future economic growth in the EU (the Nokia's of tomorrow). Currently this group of fast growing research intensive SME's is underrepresented in comparison with the US. These recommendations and policy options will be prioritised according to their expected effectiveness in boosting investment in R&D and will therefore constitute orientations for institutional changes and policy implications at national and EU levels.

The Group was asked to review and assess the definition of research intensive SMEs, the relevant categories of Intellectual Capital, why these are important to research intensive SMEs and the financial sector and how we can stimulate research intensive SMEs to report on their Intellectual Capital. An overview will be provided of recent initiatives, current challenges, and existing trends, as well as a comparative analysis based on a selected number of national case studies.

The Group was asked to consider how its recommendations may be taken forward by Community, Member State or private sector initiatives. The target groups for the work of the Expert Group are 1) research intensive SMEs, 2) investors and other private stakeholders, and 3) policy makers. For a definition of these three target groups see Appendix D. The deliverables are:

- 1. Guidelines for research intensive SMEs, on how to highlight the business case for R&D investments by reporting on their Intellectual Capital.
- 2. Recommendations for investors and other private stakeholders on how to interpret and value IC Statements and how to encourage companies to report on their Intellectual Capital.
- 3. Recommendations for public policy makers on how to stimulate companies to report on their Intellectual Capital.

The Expert Group deliberately used the term 'guidance' so that different sectors could then define the sets of measures and approaches that would be best adapted to their context and needs. The Expert Group wants this Report to be an invitation to the reader to join the exploration of what IC Reporting can do to improve the business case for R&D. The Group is aware of the fact that IC Reporting is still in its embryonic stages and that no standards have yet been agreed. Experiments are being conducted in many European countries, in Asia, and in Australia, so new lessons are being learned everyday. There is still a lot that we do not know, so the Group has been modest in its assertions.

1.3 Scope of RICARDIS

The scope of the work of the Expert Group was limited in several ways:

• The work focused on enterprises that do R&D, or that innovate using the results of in-sourced R&D.

- The work focused on SMEs, although the results are also relevant for R&D units within larger companies as well as RTOs.
- The work focused on the reporting of Intellectual Capital and not on other types of capital.
- The work built on existing models, methods and guidelines for the reporting of Intellectual Capital and does not involve the creation of new methods.
- The work focused on Europe.

Each of these boundaries is further described below.

1.3.1 R&D and Innovation

In the so called 'Frascati Manual', research and development (R&D) comprise creative work undertaken on a systematic basis in order to increase the stock of knowledge, including knowledge of man, culture and society, and the use of this stock of knowledge to devise new products or services (OECD, 2002).

The term R&D covers three activities: basic research, applied research and experimental development:-

- **Basic research** is experimental or theoretical work undertaken primarily to acquire new knowledge of the underlying foundation of phenomena and observable facts, without any particular application or use in view.
- **Applied research** is also original investigation undertaken in order to acquire new knowledge. It is directed, however, primarily towards a specific practical aim or objective.
- Experimental development is systematic work, drawing on existing knowledge gained from research and/or practical experience, which is directed to producing new materials, products or devices, to installing new processes, systems and services, or to improving substantially those already produced or installed. R&D covers both formal R&D in R&D units and informal, or occasional, R&D in other units.

In the discussion about the borderline between R&D and other industrial activities, the Frascati Manual offers the following rule of thumb (based on the US National Science Foundation): "If the primary objective is to make further technical improvements on the product or process, then the work comes within the definition of R&D. If, on the other hand, the product, process or approach is substantially set and the primary objective is to develop markets, to do pre-production planning or to get a production or control system working smoothly, the work is no longer R&D." (OECD, 2002).

UNESCO developed the broader concept of Scientific and Technological Activities (STA) and included this in its "Recommendation concerning the International Standardization of Statistics on Science and Technology" (UNESCO, 1978). In addition to R&D, Scientific and Technological Activities comprise Scientific and Technical Education and Training (STET) and Scientific and Technological Services (STS). The latter services include, for example, S&T activities of libraries and museums, translation and editing of S&T literature, surveying and prospecting, data collection on socio-economic phenomena, testing, standardization and quality control, client counselling and advisory services, patent and licensing activities by public bodies. R&D (defined similarly by UNESCO and the OECD) is thus to be distinguished from both STET and STS.

According to the 'Oslo Manual', "an innovation is the implementation of a new (for the enterprise, the industry or the world) solution aiming at enhancing its competitive position, its performance, or its know-how. An innovation may be technological or organisational. A technological product (good or service) or process innovation comprises implemented technologically new products and processes and significant technological improvements in any of them. An organizational innovation includes the introduction of significantly changed organisational structures, the implementation of advanced management techniques and the implementation of new, or substantially changed, corporate strategic orientations." (OECD/European Commission, 1997).

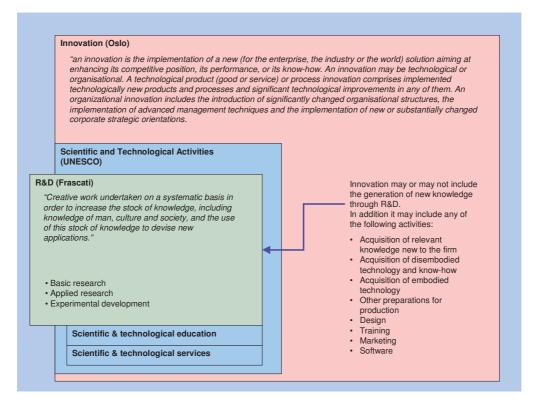


Figure 2 Relationship between R&D and Innovation

Figure 2 shows that R&D is in fact innovation (except when the R&D activity does not lead to new solutions, as indicated by the part of R&D outside of the innovation box), but not every innovation is the result of R&D activities. The basic criterion for distinguishing R&D activities from non-R&D innovation activities "*is the presence in R&D of an appreciable element of novelty and the resolution of scientific and/or technological uncertainty*". This criterion implies "that a particular project may be R&D *if undertaken for one reason, but if carried out for another reason, will not be considered R&D*". (OECD, 2002).

Competition that is based on differentiation means that you need to look at the way in which knowledge is applied in innovations, not simply the creation of new knowledge. Hence the importance of Development (as opposed to Research) - the way in which knowledge is translated into products and services which meet customer needs -, and the importance of innovation.

R&D is *all* creative work undertaken on a systematic basis in order to increase the stock of knowledge. R&D can be invisible because it is not recognized as such, which can especially happen in SMEs. IC Reporting can help identify such activities. To an ever increasing degree the R&D value constellation involves a number of different enterprises that are producers or users of knowledge, or both. As a

consequence, the complementary assets of one company can be vital for the added value of the R&D of another company. This issue requires special attention in IC Reports.

1.3.2 Research intensive SMEs

Small and medium sized enterprises are enterprises that have between 10 and 249 employees, a turnover of up to 50 million \in and a balance-sheet total of up to 43 million \in (Commission Recommendation - 2003/361/EC). The Expert Group decided to focus on this group of enterprises, but it expects that the findings are also relevant for larger enterprises.

SMEs can be further divided using the following taxonomy, which is based on the taxonomy of the publication "Third European Report on Science & Technology Indicators 2003" (TERSTI, 2003). The taxonomy divides SMEs by the level of their involvement in R&D:

- 1. High tech SMEs, including start ups. For these SMEs, R&D is a core activity.
- 2. Medium and Low tech SMEs. These SMEs perform R&D, or outsource R&D, but it is not a core activity.
- 3. Innovative SMEs who do not perform R&D but who are innovative.
- 4. Non-innovative SMEs.

The focus of the Expert Group is on the first three types of SMEs, for which this report will use the collective term 'research intensive SMEs'.

In addition, the Expert Group assumes that there are similarities between research intensive SMEs and the R&D units in larger organizations. Large organizations undertake a wide variety of activities. Within large organisations there may be specialised units which undertake activities, often referred to as projects, such as R&D and new product development. These types of activity tend to be concentrated in specific parts of the organisational structure and the units involved in this type of activity have to compete for the resources needed to undertake the work. Whilst large organisations have supporting infrastructures to facilitate budgeting and project appraisal, in essence there is little difference between the information needs of large organisations and the information needs of SMEs. The Expert Group also expects that there are similarities between high tech SMEs and Research and Technology Organizations whose sole purpose is to produce knowledge through R&D. Therefore the Expert Group expects that the results of the Group will also be useful for R&D units and RTOs; such as Fraunhofer in Germany, VTT in Finland, TNO in The Netherlands, SINTEF in Norway, ARC in Austria and Tecnalia in Spain.

Both governments and private enterprises invest in R&D. In both cases the capital allocation decisions need to be efficient and rational. Therefore the aim of the Expert Group was to come up with results that would be useful for public as well as private institutions.

Thus, in this report, a less formal, more liberal definition has been adopted by the Expert Group, which has considered research dedicated SMEs to be the privileged subject of the study, rather than any organisational unit which can be identified to be able to produce IC goods or processes. This may also be a Research & Technology Organisation (RTO), research intensive SMEs (including Spin-Offs), or Universities and their Technology Transfer Offices, or even distinct units of larger companies that serve as "internal" knowledge / research providers.

1.3.3 Intellectual Capital

Intellectual Capital covers ultimately every one of those items necessary to an organisation's daily operation in the Knowledge Economy. Intellectual Capital has been defined as the combination of an organization's Human, Organizational and Relational resources and activities. It includes its employees' knowledge, skills, experiences and abilities; the R&D activities, the organizational routines, procedures, systems, databases and its Intellectual Property (IP) rights as well as all of the resources linked to its external relationships; such as with its customers, suppliers, R&D partners, etc (MERITUM, 2002). Intellectual Capital can both be the product of R&D activities and the enabler for creating value from R&D. This combination of intangible resources and activities allows an organisation to transform a bundle of material, financial and human resources into a system capable of creating stakeholder value. For intangibles to become part of the intellectual capital of an organisation, these have to be durably and effectively internalised and/or appropriated by the organisation.

1.3.4 Existing Guidelines

It was not the intention of the Expert Group to create a new guideline for IC Reporting. Instead it aimed to contribute to the optimal use of existing guidelines and experiences. There are already many excellent guidelines available, whose further proliferation should be promoted while, in the long run, convergence of existing guidelines should be sought. The Expert Group provides an overview of recent initiatives, current challenges and existing trends, as well as a comparative analysis based on a selected number of national case studies.

1.3.5 Geographical Coverage

The focus of the Expert Group was Europe, particularly the EU-25. However, several policies and practices in other parts of the world (the US and Japan in particular) were analysed when found relevant for the EU.

1.4 Working Method of RICARDIS

The High Level Expert Group consisted of 14 members; so as to provide a variety of views and approaches (see Appendix A). A Chairperson prepared the meeting agendas, directed the meetings, organised the work of the members of the group and summarised the main conclusions and actions arising before closing each meeting.

A Rapporteur, working closely with the Chairperson, prepared the report of the Expert Group. He highlighted and exploited the main points of the reports presented by the experts and drafted summaries of the discussions held during the meetings. Each member contributed to the Expert Group's work by participating in its meetings, preparing written individual or joint contributions in his or her area of expertise, as agreed with the Chairperson, and then presenting them at the meeting, as well as commenting on the contributions of the group members. Commission officials from DG Research, DG Enterprise, DG Internal Market and Services, DG Information Society, as well as the European Investment Bank and representatives of the OECD, followed the work of the group and participated in its meetings. In several instances appropriate external experts were invited to participate in one or more of the meetings.

The Expert Group started by exploring the issues and presenting to each other initial ideas and examples of best practices. This resulted in a first outline of an end report,

which was commented on by all members. A second version of the outline was used to assign specific tasks and paragraphs to teams of between two and four members. The preliminary results of these teams were discussed during an Expert Group meeting. A draft version of the report was presented to experts from the three target groups in a workshop setting and the feedback was incorporated in the final version of the report.

The Expert Group would like to thank the guests who participated in the workshops held in June 2005. Their feedback and remarks were valuable for the renewed version of this report, which is presented here. Please refer to Appendix B for the list of their names.

1.5 Structure of the report

The report is structured as follows. Chapter 2 shows how Intellectual Capital is linked to R&D and what the role and benefits are of IC Reporting. Chapter 3 outlines existing regulations, guidelines and experiences in the area of IC Reporting in Europe and elsewhere. Chapter 4 provides hands-on advice for those who want to start reporting on their intellectual capital and banks, investors and infomediaries who use the information provided in IC Statements. Chapter 5 gives an overview of the policy recommendations the Expert Group has proposed to stimulate the reporting of Intellectual Capital in research intensive Small and Medium-Sized Enterprises.

2. Linking IC Reporting to R&D

2.1 The role of R&D in SMEs in the EU

2.1.1 Research intensive Small and Medium Sized Enterprises

In Europe more than 99% of all enterprises are SMEs, which are 19.3 million companies in the European Economic Area and Switzerland (Europe-19), (European Commission, 2003a). SMEs are an important driver for economic growth, employment, technological development and structural change. While large enterprises have decreased employment over recent years, SMEs were able to create new jobs. In fact, during the nineties, more then 80% of the new jobs have been created by SMEs. However, one has to consider that the downsizing and outsourcing strategies of large firms have influenced this trend. On the other hand, with respect to productivity growth, smaller firms lost some ground in comparison to large enterprises.

Small and medium sized enterprises are firms that have between 10 and 249 employees, a turnover of up to 50 million \in and a balance-sheet total of up to 43 million \in (Commission Recommendation - 2003/361/EC). The Expert Group has decided to focus on this group of enterprises, but it expects that the findings are also relevant for larger enterprises.

There is a long debate tracing back to the Economist Josef Schumpeter about the role of small and large firms with respect to technological progress and innovation. While during the eighties the pioneering role of large enterprises with their R&D units was stressed amongst academics and policy makers, in the nineties the role and impact of SMEs was rediscovered. The empirical evidence offers many examples of highly successful innovations, which stemmed from small enterprises, which revolutionised entire industries. Start up companies, young entrepreneurs, university spin-offs and small highly innovative firms, more than often produced major technological breakthroughs and innovations. SMEs serve as important vehicles for knowledge spill-overs; their ideas, competencies, products, strategies, innovations and technologies are often acquired, accessed and commercialised by larger enterprises. They often create new markets and fulfil new consumer demands.

SMEs can be divided up according to the following taxonomy, depending on the level of their involvement in R&D (TERSTI, 2003):

- 1. High tech SMEs including start-ups. For these SMEs, R&D is a core activity.
- 2. Medium and Low tech SMEs. These SMEs perform R&D or outsource R&D, but it is not a core activity.
- 3. Innovative SMEs who do not perform R&D but who are innovative.
- 4. Non-innovative SMEs.

For high-tech SMEs, R&D is the core activity, whereas for medium and low-tech SMEs, R&D is important - either carried out internally or outsourced - but it is not the core activity. The focus of the Expert Group is on the first three types of SMEs for which this Report will use the term 'research intensive SMEs'. They are research intensive because they are involved in R&D, or make use of the results of R&D in innovation activities.

The membership of a sector can be used to classify an SME as a 'high-tech SME'. According to the latter definition, the Observatory of SMEs accounted about 750.000 SMEs as being active in high-tech industries, such as the pharmaceutical, aeronautics, and telecommunication sectors in 2000; which are approximately 4% of all enterprises. In this context, it is of interest to note that, in general, the largest part of R&D activities in the economy is concentrated in these industries. Although the direct impact on the entire economy is limited with respect to employment, the indirect effects as generated by knowledge spill-overs are quite large.

Rothwell and Dodgson (1998) separate SMEs in 'technology start-ups', which account for about 2% of all SMEs and 'leading technological users' with or without sufficient R&D capacity, which are about 10 to 15%. 'Leading technological users' are an interesting group as they have sufficient absorptive capacity and they adopt new technologies for specific customer applications and markets. Finally, 'technological followers' are the third and major group of SMEs, which passively adopt new technologies. The latter group is split up by Prince (1998) in the group of 'potential innovators' and 'non-innovators'. Potential innovators are enterprises which are characterised by a strong customer orientation, the recruitment of highly qualified employees, the willingness to co-operate with other partners and have successfully introduced a new product in the past⁴. However, this type of enterprise does not invest in R&D but have the potential to become an R&D-based enterprise.

The Innovation Scoreboard 2004 finally distinguishes five innovation modes based on the CIS (Community Innovations Surveys) findings (European Commission, 2003b). For 'strategic innovators' R&D and innovation is the core activity, for 'intermittent innovators' innovation and R&D are important, but not the core business, 'technology modifiers' modify their products and processes by non-R&D based activities, and 'technology adopters' innovate by adopting and imitating innovations from other enterprises. Non-innovators relate to those organisations which do not invest in activities qualifying as R&D.

It is important to keep in mind that these different groups of SMEs have specific characteristics, strengths, development stages, barriers and problems; each of which have to be addressed specifically. Clearly, many SMEs are the prototype of firms which are innovative without carrying out formal R&D. The acquisition of external R&D, co-operation with suppliers, customers and research organisations, and the innovative adoption and combination of machinery and equipment, are among the most important innovation strategies of SMEs. Furthermore, it is obvious that SMEs are a very heterogeneous group, which follow different strategies; influenced by the national and regional context.

2.1.2 Research and Innovation

Innovation is important to all enterprises, whatever their size and in whatever sectors they operate. Enterprises compete with each other to come up with new and better ways to meet existing and evolving customer needs. Some changes are incremental while some are more radical, but enterprises that do not invest in the future simply do not survive.

There are many types of innovation however, they all revolve around the successful implementation of a new solution aimed at enhancing competitive positioning, capabilities or performance. Innovation includes: new products and services; the implementation of new processes, ways of working and organizing; or the development of new markets.

⁴ Classifications like this are also often used to develop specific innovation policy measures.

Knowledge provides the key building blocks for innovation and may arise from dayto-day activities and experiences, extraordinary events, or from experiment and research. It may arise within the enterprise, or from external contacts with clients, suppliers, new employees, universities, specialist research enterprises etc. Basic building blocks of innovation include:

- Research and Development the focus here is on scientific research and technical development, to understand how things work and to package this understanding into useful knowledge.
- Market Research and Product Development to understand the marketplace, what the market wants and needs, for the purpose of developing new products, processes and services which create value for customers.
- Operational Research the science of management, using mathematics and engineering to improve the way in which each aspect of a business performs and to re-design business processes to meet strategic objectives.
- **Developing People** providing people with the opportunities to learn and apply new knowledge, experience, skills and competencies in ways which benefit the enterprise both now and for the future.
- Developing Relationships building, storing and maintaining a useful picture of customer, alliance partner and other stakeholder needs and desires, in order to build profitable and lasting relationships based on a win-win style of doing business. This includes also the development of brand and image through marketing activities.

Though highlighting the fact that R&D and innovation is not without risk, failure to invest for the future should be seen in the long term as being even more risky. "Innovate or die" is a phrase which serves to remind us that, in the context of competition with low cost economies and very little control over the transfer of knowledge around the world (the unseen and intangible balance of payments), that we need to focus on the need to invest in the continual improvement of all that we do.

There is however a vast difference between a large established, enterprise – with an array of production and market orientated complementary assets – undertaking research to produce a flow of new products, processes and services to feed into its production and distribution networks, and an SME in the process of developing a single new product, process or service with little in the way of the market orientated resources required to develop a sustainable market niche.

Large enterprises, with their spread of activities, entrepreneurial experience, market position and financial strength, are inevitably considered less risky enterprises than SMEs and this means that the cost of capital and cost of borrowing is much higher for SMEs than for large enterprises.

2.1.3 Investments in Innovation

Studies such as the Community Innovation Surveys (CIS) provide information about investments in R&D and innovation in small and large firms in different sectors across Europe. Thereby, R&D expenditures still often serve as a surrogate for investments in innovation. Hence, R&D and innovation activities of SMEs are underestimated since the innovation related activities of SMEs are often informal. Within innovation surveys, innovation outputs are usually measured by the number of new products launched in markets, or the turnover achieved with products not older than 3 years.

CIS studies and similar surveys at the national level show that the expenditures in R&D and innovation and innovation output, increase with firm size. According to the recently available CIS 3 data, 40% of small firms (10-50 employees), 63% of medium-sized firms (20-250 employees) and 80% of all large firms in manufacturing sectors are innovative – measured as a percentage of firms which implemented a product or process innovation within the last three years, independently of whether or not this was successful (European Commission, 2003b). The amount of innovation in services is about 10% lower on average in the size classes.

Among the group of innovating SMEs, about 60% carries out internal R&D activities (intramural R&D) and about 30% are engaged in external R&D. The data also show that besides process and product innovation activities, SMEs often implemented important strategic or organisational change measures. When considering the R&D or innovation expenditures in relation to the turnover, some studies also provide evidence that innovative SMEs invest relatively more in R&D then their larger competitors. According to CIS 3, the innovation expenditures (as a percentage of turnover; including expenses for internal and external R&D, acquisition of machinery, licences and training) of small innovative firms are 4.1%, of medium-sized firms 2.7% and of large firms 3.1%. Moreover, research and innovation intensive SMEs also have a stronger international orientation and higher export rates than non-innovative SMEs, because domestic markets are often not sufficient to achieve the necessary returns on the R&D investments. In Figure 3 some important indicators of innovation and research activities of small, medium and large firms, based on data for the recent CIS-3 study, are summarised.

Clearly, the innovation patterns and investments in R&D and innovation are dependent on the sector. In this context, for instance, one can separate them into industries where knowledge creation is crucial, characterised by the necessity to perform R&D in-house and patent inventions, such as in the case of chemicals and electronic components. In contrast, in sectors such as transport equipment and food, the diffusion of knowledge is important. Here co-operation and investments in machinery and equipment are crucial (European Commission: European Innovation Scoreboard 2004).

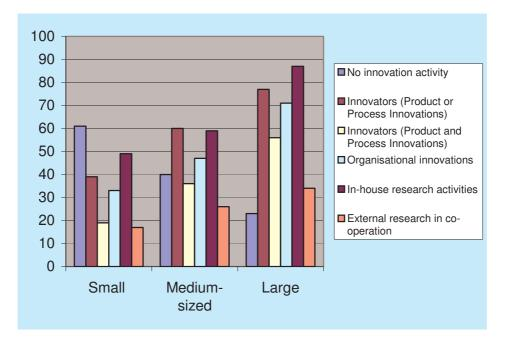


Figure 3: Innovation and research activities by European firms (EU-15) in manufacturing and services in % of firms. Source: CIS 3 (1998-2000)

2.1.4 Impact of innovation

Innovation studies have investigated the economic impact of R&D investments and innovation related activities of small and large enterprises. In general, most studies found that R&D and innovation have a positive impact on productivity, profits, sales, and employment growth. The issue of employment growth is the most difficult one to study, since innovations have compensation and displacement effects. In general, process innovations of enterprises deliver only temporary advantage. Whereas the positive potential net effects of process innovations tend to be reduced in the long run, when new competitors match the innovations, the positive potential net effects of product innovations tend to be persistent.

A closer look at high-tech SMEs shows that only a very small group of those in hightech sectors grow very fast. The main job engine thus stems from a few high-tech services such as ICT-related services. Moreover, the variation of performance amongst high-tech SMEs is quite large, which reflects the risky character of R&D and innovation. Nevertheless, on average, innovative SMEs generate more jobs, are more productive, and are more profitable than other SMEs.

Research-intensive SMEs are characterised by several factors and follow specific innovation strategies. Very often they are specialised as suppliers and niche players. SMEs have specific advantages with respect to innovation and technological competition: entrepreneurial spirit, flexibility, non-bureaucratic decision making structures, motivated and trained employees. Carrying out in-house R&D activities, both formal and informal, and developing close relationships with customers and suppliers are important prerequisites for SMEs' innovation performance. Based on the taxonomy of R&D and innovation intensity of SMEs as presented above, it becomes obvious that the regional and national context which provides the cooperative environment for carrying out R&D and innovation in-house, or in cooperation, is important. Thus, large technology-based enterprises, universities, and research organisations, are important players that determine the extent and potential for innovation activities of SMEs.

2.2 The role of R&D and Intellectual Capital in value creation

2.2.1 Intellectual Capital

In the knowledge-based economy, successful innovations require various kinds of intangible investments. These investments produce Intellectual Capital, which has been defined as the combination of the Human, Organizational and Relational resources and activities of an organization. It includes the knowledge, skills, experiences and abilities of the employees; the R&D activities, the organizational routines, procedures, systems, databases and intellectual property rights of the company; and all resources linked to the external relationships of the enterprise, such as with customers, suppliers, R&D partners and etc.

Different taxonomies for Intellectual Capital have been proposed since the mid 1990s. As far as R&D and innovation is concerned, Intellectual Capital should be considered in a broader framework. Two types of Intellectual Capital can be distinguished (Bounfour, 2005) (Figure 4):

- 'Autonomous' intellectual capital (A) is less dependent on people and consists of those assets with a secondary market like patents, brands, software etc. (A-1), and those without a secondary market such as methodologies, reputation, image etc. (A-2);
- 'Dependent' intellectual capital (B) is more dependent on people and consists of innovation capital (B-1), informational and organisational capital (B-2), marketing & distribution capital (B-3), and relational capital (B-4). These resources are considered as dependent because they are embedded in the corporate organisation and are therefore of an inseparable nature.

From this Figure, we can derive how complementary assets can complement other IC categories, especially those considered as knowledge intensive (A-1, B-1). Those complementary assets suggested here as internal (B-2, B-3 and B-4) might also be found in the external boundaries of the enterprise and those complementary assets presented here as external might also be internalised, depending upon the context of the SME and its positioning within the value constellation model.

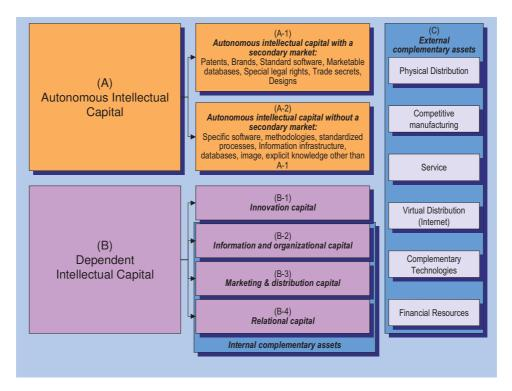


Figure 4: Typology of IC resources (Bounfour [2005], adapted by the author)

From this typology, we can derive several arguments regarding managing and reporting Intellectual Capital in the field of R&D and innovation:

- Investments in Intellectual Capital (including R&D) are important components of those resources embedded within companies;
- The performance of R&D (and innovation) resources depends upon their level of integration with other intangible resources (B2, B3 and B4) which should be considered here as "complementary assets" to R&D per se;
- Enterprises are naturally interested in the value they can derive immediately, not only from the "autonomous' intangible resources, but also from the interaction (bundling) which they can organise between

autonomous resources and dependent ones. This naturally has (should have) an impact on how to report on Intellectual Capital.

2.2.2 Intellectual Capital, R&D and innovation

Intellectual Capital is about future earning potential. Theoretical and empirical studies show that it is the unique combination of several elements of Intellectual Capital and tangible investments that determines a company's competitive advantage. R&D and innovation can be regarded as one element of Intellectual Capital. However, research intensive firms do not only invest in R&D and innovation, but also in other forms of Intellectual Capital. Econometric and empirical studies provide evidence for the tight link and contingency between investments in R&D, innovation, human resources and relational capital and its impact on economic and innovation performance (e.g. Ballot et al. 2001, Romer 1990). Innovative and research based SMEs put more emphasis on Human Capital, competence development, and co-operation, in comparison with less innovative SMEs.

2.2.3 Human Capital

Baldwin and Johnson (1996) found evidence that more innovative enterprises offer more formal and informal continuous training and have more innovative compensation packages. While almost three-quarters of the group of more innovative enterprises offer some form of training, just over half of the group of less innovative ones are engaged in training. Baldwin and Johnson also provide empirical evidence that human resources, marketing, and strategic management are important for innovation success and that more-innovative enterprises take a balanced approach to their business' operation by striving for excellence in a number of different areas.

Laursen and Foss (2000) conclude that the application of HRM practices does matter for the likelihood of a firm being an innovator. Hughes (2001) found that innovative firms address broader fields of topics and categories of staff with respect to their competence development activities. Michie and Sheehan (1999) suggest that 'low road' HRM practices characterised by short-term contracts, etc. are negatively correlated with investment in R&D and new technology, whereas 'high road' work practices are positively correlated with R&D investments and the introduction of new technology. Obviously, HRM practices influence innovation performance, e.g. new HRM often increase decentralisation, in the sense that problem-solving rights are delegated to the shop floor, which might facilitate the discovery and utilisation of local knowledge and thus enhance innovation.

2.2.4 Relational Capital

Relational Capital – like co-operation, informal knowledge transfer, networking, and brand capital – is also important for the innovation success of SMEs. Customers are the most important external sources of information for innovation, followed by suppliers and competitors. Traditional sources such as fairs, exhibitions, conferences, etc. are also important. The benefits from R&D co-operations are associated with the capability of enterprises to undertake R&D. Thus, cooperation seems to be a complement to internal technical competence building in combination with the company's ability to absorb the results of R&D.

2.2.5 Complementary Assets and Dynamic Capabilities

David Teece introduced the concept of 'complementary assets'; a very interesting conceptual framework for the link between Intellectual Capital and other forms of

assets. Complementary assets are company assets that in an enterprise are added to knowledge resources in the transformation of R&D, new product ideas, and innovations, into successful new products in markets. From this analysis, and referring to a taxonomy suggested elsewhere (Bounfour, 2005, see supra), the results of R&D (knowledge resources, A-1 & B-1) and complementary assets are therefore 'complementary'. The resulting level of complementarity of these assets, as well as their potential for income generation, is contingent to the type of innovation involved (see Figure 5).

In addition, value creation and competitive advantage are created in the marketplace by building on corporate dynamic capabilities. These can be defined as, "The ability to sense and then to seize new opportunities, and to reconfigure and protect knowledge assets, competences, and complementary assets and technologies to achieve sustainable competitive objectives" (Teece, 2000: 26). In other words, dynamic capabilities are those intangible resources which allow an enterprise to configure and reconfigure – in a Schumpeterian sense – its knowledge assets (R&D & IPRs) and complementary assets.

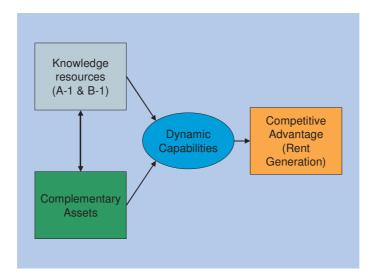


Figure 5: Knowledge Resources, Complementary Assets and Value Creation. Source: Bounfour, A.: "Knowledge resources, complementary assets and reporting", forthcoming

2.2.6 Value creation

With this model, we can explore in more detail the dynamic relationships between R&D investment and value creation. In the Knowledge Economy, value is often created in "value constellation" modes (Normann and Ramirez, 1999), rather than in value chains, i.e. in these modes interstices are more relevant than chains. Mastering the "combinatory function" for these intangible resources is therefore critical for companies. These resources are generally located within networks, which poses a problem for SMEs; especially when they have a weak bargaining power because their technology is easy to imitate and replicate and when they do not have the complementary assets that are critical for value creation.

Thus, investments in R&D alone are not sufficient. To succeed an SME needs to master critical complementary assets. These assets matter "because knowledge assets are typically an intermediate good and need to be packaged into products or services to yield value" (Teece, 2000: 25). Typically, the design of a new car is

without value without production, marketing, distribution or even financial assets. Teece distinguishes between three types of complementary assets:

- Generic Assets: General-purpose assets that need not be tailored to the innovation in question (e.g. generalised equipment and skills);
- Specialised assets: Assets with unilateral dependence (e.g. marketing and specialised distribution channels);
- Co-specialised assets: Assets with bilateral dependence (e.g. the repair facilities for the introduction of the rotary engine by Mazda).

Figure 6 provides an overview of possible complementary assets needed to create value from the results of R&D.

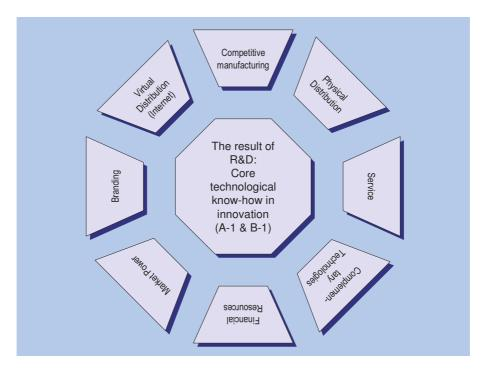


Figure 6: Complementary assets needed to create value from the results of R&D (Adapted from Teece, 2000)

From this model, we can derive several arguments with respect to the relationship between the results of R&D investment – which are knowledge assets per se –, complementary assets, and value creation:

- Complementary assets, especially co-specialised assets, are of high importance for income generation;
- Those of particular importance are those difficult to replicate, their definition is naturally fully contingent. "Ownership of difficult to replicate complementary assets can represent a second line of defence against imitators and an important source of competitive advantage" (Teece, 2000: 25)
- R&D in itself is not sufficient for income generation; complementary assets are of particular importance, especially when imitators have high bargaining power and when it is difficult to protect the know-how.

Case study 1: Data Processing in the Engineering Department of a Large Airline

Company profile: The company is an important international airline. The internal department for data processing used IC Reporting to benchmark its position against other airlines. For this department, the principal key factors of competitiveness are those relating to the improvement of the quality of the service supplied and to the realisable reduction in cost, due to the methodological developments implemented.

Case study background and objectives: From the point of view of the leaders of the department, it is important to develop internal resources with the intent to deliver "world class" service. To ensure such a quality of service, a hierarchy of criterion was established. Several factors were identified as particularly critical:

- For the resources: the investment in R&D and innovation, the general level of the financial resources available to the firm and the quality of technology and knowledge held by the firm.
- For the processes: the ability to combine intangible resources with the processes and systems dedicated to the creation of new knowledge.
- For output: the quality of the internal services.

The model used for IC Reporting: The IC-dVAl® (Intellectual Capital dynamic Value⁵)

The IC-dVAI[®] is a strategic approach to IC from a dynamic perspective. The approach has been implemented under different contexts, at microeconomic as well as at macroeconomic levels. As far as metrics are concerned, these have to be defined dynamically along four important and interrelated dimensions of competitiveness:

- Resources as inputs to the production process: tangible resources, investment in R&D, acquisition of technology, etc.
- Processes. It is through processes that the deployment of a dynamic strategy based on intangible factors can really be implemented
- The building of intangible assets (Intellectual Capital). These can be built by the combination of intangible resources.
- Outputs. It is on this level that an organizations' performance is classically measured, through the analysis of their products and services' market positioning.

The IC d-VAL® defines and measures IC in terms of relative indexes as well as in monetary terms. The starting point is a clear definition of the main components for the four dimensions – Resources, Processes, Assets and Outputs. Then a benchmarking process is conducted for these items. Basically we compare the position of a company or a nation to those considered as best performers. The benchmarking exercise leads to calculating ad hoc performance indexes, as well as to a composite index per activity, company, group, country, region or any community.

Main findings: The benchmarking of the competitive positioning of the department compared to those best in class, revealed that the department is positioned better in terms of output and resources than in terms of processes. The overall performance index was good, even though progress could be made on some items.

Key messages: This case study illustrates the possibility of valuing three aspects of Intellectual Capital: resources, processes and output. This offers several advantages:

- benchmarking corporate performance;
- correcting the market's possible value overestimates;
- indicating areas of improvement;
- the possibility to develop performance indicators that are directly connected to operational responsibilities such as: the direction of research for investment in R&D, the direction for product design responsibility, development that optimises the "time-to-market" constraints, or the direction of human resources for the motivation and development of human capital, whether it is considered on the individual or collective level;
- the presentation of a reasonable indication of the value of the firm.

In the European funded PRISM research project, the value creation process was modelled as a 'value mixer' (see Figure 7). The four blocks are intended to represent the strategic assets of an enterprise or a nation. They are laid out horizontally to represent the fact that such assets can be accessed from both within and without the traditional legal boundaries of the enterprise. The value adding generic space is on

⁵ The IC-dVAl[®] has been developed by A. Bounfour. (Bounfour, 2000, 2003)

the borderline where the internal Intellectual Capital meets the external Intellectual Capital.

To the left of the "value creation mixer" lie the tangible and intangibles assets over which ownership rights can - more or less - be elaborated. Tangible goods would include physical assets such as land and buildings, and plant, machinery and equipment. Intangible goods would include packaged and codified assets such as software, brands, trademarks, licenses, and the legal intellectual property rights (IPR) of scientific discoveries.

To the right of the "value creation mixer" lie the intangible competences and latent idle capabilities or, in other words, *capital in waiting*. Intangible competences embrace the organizational capital such as culture, networks and the human capital, which is effectively, leased for productive use from the individual knowledge workers. Latent capabilities are what investors, in particular venture capitalists, are interested in. The discovery and exploitation of this value shaping space is where top leadership truly differentiates itself. In further elaborated terms, it can be viewed as IC-in-waiting and externalized for society innovations.

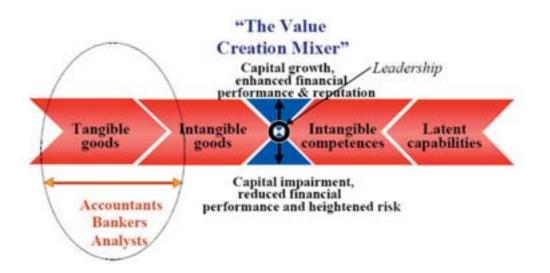


Figure 7: Value areas for IC entrepreneurship

At the core is the "Value Creation Space". It is where IC leadership faces the challenge of leveraging these longitudinal resources and create added economic value. This is the space for "Knowledge Entrepreneurship". It might lead to growth of capital on the balance sheet as well as impairment of the balance sheet. A critical question will emerge: What is the knowledge leadership of today doing to avoid erosion and instead leverage the idle Intellectual Capital in waiting and how do we know about this from improved IC Reporting?

PRISM tried to delineate the intangibles into separate parts. The enterprise value is increasingly contingent on the effective organization of its networked processes. What makes the difference is the interactive organization of the intangibles related to Human, Relational and Organizational Capital⁶.

⁶ For further reading see <u>www.euintangibles.net</u>

2.2.7 Complementary Assets and Reporting

In regard to the issue of IC Reporting, which will be discussed in paragraph 2.5, we can now conclude that:

- Reporting of R&D and innovation resources is not sufficient, especially in a situation where the knowledge involved is difficult to protect and easy to replicate;
- Reporting on complementary assets can be of high importance, especially for those hard to replicate. These resources might be internal or external;
- The links between R&D/innovation resources (knowledge assets) and complementary resources, are ensured via dynamic capabilities. Some of these are indeed internal complementary resources (organisational resources). Reporting on these might be of high importance, especially in a situation where the knowledge involved is difficult to protect and easy to replicate;
- Reporting on complementary resources of high importance might facilitate the availability of financial and human resources for R&D and innovation and might lead to a better transparency of the needed complementary resources.

2.3 Barriers to R&D investment

2.3.1 Barriers

There is much academic, public and political discussion about what the most critical barriers for investing in R&D and innovations by SMEs are. In general, the innovation and investment barriers can be grouped into four areas:

i) financial resources,

- ii) knowledge,
- iii) human capital, and
- iv) management competences (European Commission, 2003a).

These areas are equally important and lack of capital is not necessarily the most pressing obstacle for investing in R&D. In general, the problems and barriers are dependent on the size, stage of development, age, sector, type, and location of the SME. Hence, measures to address these barriers have to be developed in a differentiated way.

In addition, the perceived economic, technical and market-related risks hamper investment in R&D and innovation in SMEs (European Commission, 2004). This leads to the common argument that the costs of innovation are too high. In general, R&D activities in SMEs are mostly applied with a short-term horizon and are often carried out in an informal way and R&D activities are thus related to the acquisition, adaptation and improvement of existing technologies. Moreover, since research projects are sometimes non-separable and demand certain critical levels of scale, SMEs find it difficult to start R&D projects. In addition, SMEs usually carry out only a few and often only one project at a time and thus they are not able, as large companies are, to spread the risk over a portfolio of projects.

The quick transformation of ideas, research results or new technologies into improved or new products is typical for SMEs. Information about new technological opportunities and information about market development are therefore important, but not always available. Better information about technological and market development leads in general also to a different perception of the risks.

2.3.2 Financial resources

There are many reasons why SMEs find it difficult to raise finance from banks and equity from investors, but fundamentally, the decision rests on "The ability to construct and explain a credible business proposition".

Investment in R&D and innovation is risky and it is often very difficult to predict how successful the end result will be. Whilst large enterprises, with established brands and channels to market, can spread their risk through diversification of their research and innovation activities, this option tends not to be available to SMEs; which may stand or fall based on the success, or failure, of a single product or service. Large enterprises with a portfolio of products and services that delivers an existing cash flow, find it relatively easy to fund innovation – not based only on the merits of the research project itself, but rather against the strength of their existing cash flows. SMEs without established income streams find it very difficult to raise external finance.

With respect to financing R&D and Innovation, specific types of SMEs have specific types of financial needs and what may be available to meet these needs may depend more on the financing system within individual countries than on the characteristics of the firm such as size, sector, age and profitability (European Commission - 2000). In some countries SMEs rely more on debt financing than others. In some European countries, such as Austria and Denmark, there is a strong culture of debt financing through Banks which impose natural constraints when financing innovation, due to factors such as perceived high risk and the absence of collateral (European Commission, 2002).

In general, financing problems are more pressing in the start-up and early development stages and this is particularly the case in high-tech sectors such as biotechnology.

Equity (Business Angels, Venture capital, & Corporate venturing) are often regarded as the solution to the problem, but each of these sources tend to target different points in the Innovation Value Chain:

- Business Angels Proof of concept, early stage technical development & product development;
- Venture Capital Some early stage technical development, but the usual emphasis is on the growth and expansion phase of SME development via investment in product development and gearing up production and marketing capabilities;
- Corporate Venturing Some product development, but an emphasis on gearing up production and taking products to market.

Whatever the type of funding (whether debt or equity), information asymmetries tend to hamper the acquisition of financial resources by SMEs. The quality of information provided by SME's, or requested by Banks, remains poor in that it frequently fails to articulate the resources and capabilities which drive value creation. The information which is provided tends to dwell more on financial accounts rather than on strategy, innovation projects, management methods etc. More comprehensive information about Intellectual Capital in general, and R&D and innovation in particular, will help SMEs to overcome this financial gap.

2.3.3 Knowledge

Acquisition and combination of external and internal knowledge is necessary to successfully introduce innovations in markets. Innovation takes place in an increasingly complex environment. Innovators today need a broader knowledge base than in the past. External and internal knowledge sources are therefore highly important and have to be managed, which requires a specific amount of absorptive capacity. Thus, SMEs have to invest in and combine, different forms of intangible resources. Key sources of external knowledge include:

- · Research & Technology Organizations;
- Universities;
- Suppliers;
- · Competitors;
- · Customers;
- Trade Associations;
- · Government Agencies.

In this context the question of the protection of the competence base in general and research and innovation in particular, should be mentioned. From the firms' perspective, it is central to protect the knowledge and competence base (ideas, technologies, etc.) from imitation by competitors. In general, high amounts of tacit knowledge, secrecy or using Intellectual Property Rights (such as patents and confidentiality agreements with customers), are options to protect the intangible competitive base of SMEs. In addition, 'first mover' advantages when entering first into the market, or binding customers by offering complementary services, are important issues to be taken into account. However, strategic decisions with respect to the protection of Intellectual Capital are not always taken. Explicitly deciding about these options requires competencies that are often non-existent in SMEs. A better understanding of these mechanisms might provide additional incentives for investing more in research and innovation.

Up until now, the knowledge sources of Universities and Research and Technology Organisations (RTOs) are used by only a small group of SMEs. According to innovation surveys, only about 10% of the innovative SMEs co-operate with this kind of organisation; although the potential to use technical knowledge developed within universities and research organisations is large. The lack of experience, the lack of management competence and the lack of information about potential partners and topics, are some of the reasons why SMEs are reluctant to interact more closely with Universities and RTOs. More intense use of IC Reporting by Universities and RTOs could make a positive contribution to the adoption of IC Reporting within SMEs, as these organisations could serve as an example. Hence, SMEs could not only learn about research and innovation management, which is often the case, especially in co-operation with RTOs, but also about IC Management and Reporting.

Moreover, it is increasingly important not only to co-operate with a few partners but also to be linked into networks, e.g. into research networks or supplier networks. Management issues, strategic considerations and the problems of protecting their own competence base, are important barriers to SMEs being engaged more often in networks.

2.3.4 Human Capital

Labour shortage and skill gaps are important factors in hampering innovation and R&D driven business activities and economic growth. Surveys show that especially technology-based SMEs have problems in recruiting qualified personal; in many cases, skilled technicians are sought after (European Commission, 2002). In addition, the internal development of employees is highly important. Michie and Sheehan (1999) show that skill-shortage is a serious obstacle, both for innovations and in moving towards more complex and higher-priced products. Thus, it is obvious that attracting, developing and managing Human Capital is highly important for successful innovative firms.

The R&D and innovation, as well as the competence development and employee training, performed by SMEs is informal. In SMEs, 'learning by doing', 'learning from others' and 'learning-on-the-job', are important forms of learning and are more important than formal training activities. This type of training practices result in tacit competencies and skills, which contribute to the competence base of SMEs and are difficult to imitate by competitors. However, at the same time, they are more difficult to measure by standard indicators, such as diplomas etc. At the moment formal training of individuals is becoming more important for SMEs. However, only about half of SMEs have an explicit strategy, or a written plan, for developing their competence-base (European Commission, 2003). Lack of financial resources, lack of time due to short-term business pressure, lack of motivation and lack of planning, are all-important reasons why SMEs do not carry out formal training (The Institute of Market Trends, 2002). Moreover, SMEs are not always able to analyse and identify their own competence needs effectively. This is another area where IC Management and Reporting can contribute to increasing the competitiveness of SMEs.

Furthermore, for people to be productive they need to have a sense of:

- Shared Goals Plans pull people together by providing a shared sense of direction and purpose. They enable people to see how their efforts can and do contribute to current and future success.
- Shared Culture Culture needs to be aligned to support the enterprises' competitive strategies, people need to feel respected, but they also need to feel confident about the future and motivated to sustain an attitude of building value for everyone associated with the business.
- Shared Learning As the business environment evolves, new problems and opportunities emerge and people need to develop their abilities in order to remain responsive to innovation and change. Learning What, Where, When, Why and How to achieve a constant stream of improvement within the business, is a key element in the success of any enterprise.
- Shared Effort People tend to work better when they feel part of a group and teams achieve more than a collection of individuals. Whilst different departments may have different ways of working, it remains essential that they work together, united by a spirit of co-operation and shared purpose.
- Shared Information Information is needed to set sensible objectives and to establish priorities. Managers need to know what is going on so that the enterprise can identify problems and opportunities quickly and respond appropriately. People need to know what is critical to success and information flows, metrics and key performance indicators (KPI's) need to be designed to both track performance and influence the right behaviours.

2.3.5 Management competencies

Finally, the lack of management competences in the fields of innovation, marketing and organisation, is another reason why SMEs do not invest more in R&D and innovation. In this regard, the assessment of market development, especially important for launching new products, is a specific problem. Here again, the lack of competencies on how to plan and implement R&D and innovation projects is a barrier for a stronger engagement of SMEs in R&D and innovation. What is needed is a balanced team that possesses key competencies including, for example:

- Knowledge Specialists;
- · Project Management;
- Product Development;
- · IP Management;
- IT Management;
- Production and Distribution;
- Compliance with Regulation and Standards;
- Human Resource Planning;
- Staff Development and Training;
- · Sales and Marketing;
- · Finance and Performance Management;
- Strategy and Planning;
- · Risk management;
- · Buying & Contract Management;
- · Internal and External Communication.

Although many of these disciplines may be combined within a small enterprise, the combination of strengths needed will depend on the portfolio of activities being undertaken, or those being considered. Effectiveness in these areas provides a range of complementary assets. The presence (or lack) of these important skills, competencies and capabilities are key drivers of innovation and important enablers when the enterprise seeks external finance.

2.4 Finance and Investment for Intellectual Capital

Investing in Innovation is risky. The market for products, services and processes changes over time and whilst some trends may be evident, based on knowledge of the market and competitor activity, many changes are simply unknown or unknowable; the risks and uncertainties associated with investing in R&D and Innovation are many and varied. Some of these are:

- 1. Does the technology work?
- 2. Has the enterprise a competitive advantage and what will profit margins be?
- 3. Is the product, service or process scaleable?
- 4. Can quality be controlled and maintained?
- 5. Is there a market demand and how big is it?
- 6. Can the market be accessed?
- 7. How big is the market opportunity and how long will it last?
- 8. Does the product, process or service comply with industry standards?
- 9. How is the business and legislative environment changing?

10. Is this business in danger of running out of cash?

Getting credible answers to these types of question is vital and no matter what the aims and purpose of the business may be, it tends to be the clarification of the non-financial (intangible) factors, rather than clarification of financial (tangible) factors, which lead to decisions to invest.

The key challenge when seeking to attract finance for R&D and innovation is to articulate the sort of value proposition and risk profile that would appeal to lenders (Debt providers) and investors (Equity providers).

An IC Statement, if properly prepared and used, can help SME's to explain why finance is needed and how it will be used as well as providing a basis for assessing the degree of risk and uncertainty surrounding the finance proposal. This is the key to the evaluation of whether the finance proposal is best suited to debt, equity or a mixture of the two.

An IC Statement helps overcome the differences in knowledge between entrepreneurs and financiers (information asymmetries) by providing key points and associated narratives which demonstrate that the SME:

- Understands its technologies and areas of expertise its skills, competencies and capabilities;
- Understands its areas of competitive advantage, its intellectual property (IP) and technical standards related to its products, processes and markets
- Understands its customer's needs, wants and aspirations and the value that its products and services are able to deliver to them;
- · Understands its markets and how to access them
- Has a credible strategy for getting its products and services to market, profitably, despite competition;
- Has a credible strategy for managing everything that is needed to manage the overall sequence of activities needed to succeed (e.g. value chain positioning and management of operations);
- Is able to substantiate the assumptions used in the preparation of financial projections and is able to provide the necessary information flow to lenders and investors to keep them informed of the way in which the business is progressing.

Ultimately all forms of external finance should be viewed as providing the cash required to bridge the gap between, 'the need for money now' and 'the generation of money in the future'. It should also be borne in mind that ultimately a business fails (not initially because of losses) but because of its inability to pay bills as they fall due.

For lenders (Debt propositions) an IC Statement helps to show that the loan is relatively risk free, because it assures them of the way the money is to be used and the way in which cash will be generated. This focus on cash flow helps to demonstrate to the bank the ability to cover interest as it falls due and to repay loans in accordance with agreed repayment schedules.

For investors (Equity propositions) an IC Statement helps to show the size of the business opportunity and the most sensible way to invest to maximize the potential return on the investment. The focus is still on future cash flows, but the return is based on maximizing the market value of the business – hence the market value of the investment.

There are various sources of finance for investments in R&D and innovation:

2.4.1 Bank Lending

By its very nature, bank lending is only suitable to propositions which carry very low risk. This is because the bank only has its lending margin, over and above the cost of funds (costs associated with attracting deposits - interest payments etc. – in other words its net interest income), to cover the costs of appraising and monitoring loans, covering losses arising from bad debts and providing an acceptable return to shareholders.

Notwithstanding the level of risk that banks are willing to accept with regard to lending, the majority of research-intensive SMEs see banks as their primary source of funds. (It should also be noted that some banks also provide equity, sometimes packaged with lending, sometimes as a distinctive business area).

Other important sources of funding for research-intensive SMEs being:

- · Personal funds, including money from friends and family;
- · Lending substitutes e.g. Leasing, Invoice Discounting and Factoring;
- Trade credit being given time to pay by suppliers.

As perceived risk increases, so it becomes more difficult to obtain bank finance. Whilst banks do vary the interest rate they charge, the variation in rate is more usually associated with assessing, processing and monitoring lending, rather than in assessing things like technological, operational, and market risks. IC Statements can provide explanations which can help to give lenders a more accurate perspective on these risks.

Interest rates

Low Interest rates typically associated with	High Interest rates typically associated with	
Strong balance sheets	Weak balance sheets	
Profitable enterprises	Loss-making enterprise	
Large Loans	Small Loans	
Ability to provide collateral	Inability to supply collateral	
Low perceived business risks	High perceived business risks	

In theory, banks could act more like insurance companies (High Risk = High Premium) and charge very high interest rates for very high risk, but:

- Charging high interest rates may be seen by the Banks as damaging in image terms, Banks are already under pressure to support business with low interest rates and a major problem would seem to be that debates tend to focus on the cost of finance rather than the value (to the research-intensive SME) of the finance provided. IC Statements focus on the drivers of future success, which may be helpful in building demand for high interest rate lending.
- 2. Banks don't have an effective mechanism for assessing individual business risks. (As opposed to the way in which insurance companies look at the statistical chance of, for example, a car accident, burglary, fire, hurricane, etc occurring over a specified time frame.) IC Statements could help by removing the degree of uncertainty through better quality dialogue covering a more detailed explanation of what is being invested in by the research-intensive SME, based on which logic etc.

Building on this, one possibility might be to encourage banks to develop high interest rate (or mezzanine – high interest or debt with an option to take equity etc) products,

specifically aimed at R&D intensive organisations which produce IC Statements; possibly through involvement of the EIB / EIF or through Member States directly via loan guarantee schemes, or equivalent means.

2.4.2 Venture Capital

Venture capital is very different from bank lending because the gain ('reward') comes, not from profitable lending based on net interest income, but from a share of future profits. Because of this, there is a much greater degree of alignment between the interests of the venture capitalist and the interests of the entrepreneur.

Venture capitalists achieve differentiation from one another through capabilities such as, their ability to understand technologies, to assess the market opportunity and to build-up the team within the research-intensive SME, or through collaboration with others, to get products to market successfully – (IC Statements can assist in all these areas of the business proposition). Investment does come at a price however in that the entrepreneur looses a degree of control and has to share the value of the business.

Whilst venture capitalists provide equity, they do not typically take a long-term view; investments are typically made to achieve certain results which enable an exit and hence realisation of their investment – usually either in the form of a trade sale or stock market flotation. It should also be borne in mind that only around a third of venture capital investment goes into high-tech sectors (EVCA, 2002). Of this, the majority tends to go on market development, rather than research. The amount of investments by venture capital, measured as a percentage of the GDP, differs widely within Europe. While in Sweden and the UK this is more than 0.6%, in Austria, Greece and Portugal it is less than 0.1% of GDP.

2.4.3 Corporate Venturing

There are a number of typically large enterprises that will take an equity stake in a research intensive SME that is developing knowledge, or know-how, in an area considered to be of strategic importance – usually within the investor's core markets.

For the investor, corporate venturing can offer additional options and flexibility by providing:

- Access to scientific and technological developments (S&TD);
- A cost effective addition to existing R&D programmes;
- The ability to ring fence specific projects within a distinct legal entity.

For the investee (the research-intensive SME) corporate venturing may offer:

- Access to vital complementary assets available from the large enterprise;
- Access to markets, superior branding & reputation, management capabilities etc;
- Lower financial risk and better prospects of producing something tangible over a shorter timescale, hence better value realisation prospects and exit options;
- The ability to motivate and retain key individuals and teams through shareholdings.

In essence, corporate venturing seeks to create value by combining the complementary assets of a large enterprise with the strengths of an entrepreneurial small company (creativity, flexibility, responsiveness etc).

As corporate venturing investments tend to be strategic in nature, they are often tied into contractual agreements such as:

- · Licensing and distribution agreements over products arising from R&D;
- Agreements relating to the sharing of technology between the two enterprises;
- The extent to which the large company will provide resources and capabilities to the research-intensive SME, e.g. managerial, legal, technological, operational & marketing support.

2.4.4 Informal Venture Capital - Business Angels

Business Angels, tend to:

- Be self-made, high net worth individuals who invest directly in unquoted businesses, in which they have no family connection;
- Invest in early stage businesses, rather than in seed or start up businesses;
- Invest in types of business where they have existing experience, or where they have specific skills (complementary assets) which will help achieve success;
- Invest in businesses which are within easy travelling distance;
- Either invest alone or invest as part of a group (Syndicate);
- · Find investments through networking activities.

Initial assessment tends to be rapid (typically minutes) based on:

- The perception of the market opportunity;
- The quality of the management team;
- · Financial considerations;
- · Technology & IPR;
- · The actual products and services being offered;
- The way the business is run (operations & business model);
- · Perceived role within the business in building value;
- · Timeframe and exit options.

Once the research-intensive SME has passed the initial assessment, the business angel will invest a great deal more time to undertake whatever due diligence he or she may feel is required before making an investment. There is evidence that business angels with specific technological experience and expertise, tend to invest in ventures from the same sector (Reichhardt, A 2005). Many investors, but not all, will want to take an active role within the business in order to monitor their investment and to ensure that the business is properly developed and groomed. One of the reasons for this is their desire to achieve an exit for their investment. As is the case with Venture Capital firms, this tends to be either a trade sale or market floatation, but in addition their exit may be geared to a further round of investing at a higher level by a Venture Capital Firm.

2.4.5 Stock Markets

Healthy Stock Markets are of vital importance to research-intensive SMEs seeking equity investment. The appetite for technology stocks, or lack of it, directly influences the activities of venture capitalists and business angels. When the appetite for technology stocks is high, exit prices are high, so incentives to invest are high; whereas when the appetite is low, prices are also low. Changes in tax law (e.g. Levels of Corporation tax, Company employment costs, Deductibility of interest on loans, Policies on taxing dividend income within pension funds, Environmental taxes etc.) all have an effect on stock market performance. If money floods into equity markets then money is released to fund more risky ventures, but when markets see difficulties ahead, then funding for innovative ventures also dries up.

2.5 The contribution of improved IC Reporting

2.5.1 Key issues

IC Reporting is the process of creating a story that shows how an enterprise uses its Intellectual Capital to create value for its customers. This involves identifying, measuring, and reporting Intellectual Capital, as well as constructing a coherent presentation of how the enterprise uses its knowledge resources. Often this process leads to the writing of an *IC Statement*, which is a report on the enterprise's Intellectual Capital that combines numbers with narratives and visualizations. This can fulfil two functions:

- complement financial management information (internal management function);
- complement the financial statement (external reporting function).

As we have seen in paragraph 2.2, most research intensive SMEs create value in 'value constellations' that draw complementary assets from various sources; e.g. a network. Some of the complementary assets that are needed to create value from R&D will be available within the enterprise, but most will come from other enterprises in the network, so they are not owned by the SME. This is one of the reasons why research intensive SMEs need to master the combinatory function to be able to combine the complementary assets needed to create value.

Paragraph 2.5 showed that access to four types of complementary assets is especially problematic for research intensive SMEs:

- Attract Financial Capital;
- Attract Knowledge and other external complementary assets;
- Attract Human Capital;
- · Develop Management Competencies.

It is here that IC Reporting can contribute to improving the creation of value by research intensive SMEs. The benefits of IC Reporting for research-intensive SMEs fall into two categories: The first category is its potential to function as an internal navigation tool to help develop and allocate resources – create strategy, prioritise challenges to the SMEs development, monitor the development of the SMEs results and thus facilitate decision-making. Within research intensive SMEs the need to navigate intellectual resources is bigger and at the same time more difficult. From this function follows a second category of benefit, which is the potential of IC Reporting to function as a communication device to the SMEs environment that can be used to attract resources – financial resources, human resources, relationships

with partners and customers, and technological resources. This benefit is of extreme importance for research intensive SMEs because for them it is much more difficult and complex to attract resources.

2.5.2 To Steer the Enterprise

IC Statements are a part of a companies' Knowledge Management Strategy. If a company has not specifically managed its knowledge resources, then working with IC Statements can develop this resource. If knowledge resources are already being managed in one form or another, working with IC Statements can help systemise knowledge management, add other relevant initiatives and through this develop a proper strategy for knowledge management. Companies with experience in preparing IC Statements have seen their primary management role as gaining control of company strategy by knowledge management. They have been looking for a coherent update of their knowledge and a systematic approach to managing and to sharing knowledge, which supports their company's general strategy. See Figure 8.



Figure 8: Proportion of companies with the following internal IC Statement objectives. Source: Questionnaire survey of Danish companies that have worked with IC Statements

The benefits of preparing internal IC Statements to the management of the firm are as follows:

- The IC Statement helps *develop the firm's strategy* and focuses on its innovative capabilities, including the development and use of knowledge and intangibles. It helps to develop the firm's strategies to:
 - (a) develop customer relations by focusing on how the firm makes a difference to users and customers;
 - (b) develop innovation that is guided by the firm's internal knowledge and capabilities, as well as its knowledge about users and customers;
 - (c) develop effective processes by delving into new process objectives;
 - (d) develop the business model that, in turn, helps the firm to develop its intangible resources for productive use.
 - The IC Statement is a *monitoring system* that helps firms to account for their intangibles resources and relate them to innovation. Therefore, it can be said to:
 - (a) survey the composition of intangibles and explain the developments in the composition of resources;
 - (b) also survey the investments made in developing intangible resources and thus highlight the firm's efforts to make greater use of intangible resources;
 - (c) monitor the effects of intangible resources and throw light on the results gained from intellectual resources. The case study of CTC shows that this even works with company culture as an intangible resource. As such, the IC

Statement is an accounting system for firms that wish to manage their intangibles in a similar way to how they manage their tangible resources.

The IC Statement benefits the firm's innovative ambition by linking efforts and objectives to make the firm a more innovative one. The development of a useful IC Statement requires that the firm (a) describes and assesses the firm's intangibles and (b) monitors, evaluates and develops them according to the purposes they are supposed to fulfil. This sounds easy, but does require effort. The German and Danish Guidelines on Intellectual Capital propose two complementary ways to do this (see paragraph 3.2).

Case study 2: Celle Technology Center (CTC) of Baker Hughes INTEQ

http://www.bakerhughes.com

Company profile: Baker Hughes INTEQ is a leader in oilfield services that creates value for oil and gas producers by providing practical technology to find, develop, produce and manage petroleum reservoirs. The following case study focuses on their technology centre, based in Celle, Germany.

Case study background and objectives: A company culture and its core values are essential for sustained competitiveness and for future earnings capabilities. The purpose of creating the IC Statement was to answer the question of, 'what management actions could be taken today in order to secure a continuous positive evolution of the successful company culture and therefore to secure the future of the company'. Moreover, the aim was to find out where future value creation for the company takes place. In this sense, the IC information was meant to be used for internal management purposes only.

The model used for IC Reporting: In order to find out if the company culture was fit for the future and what management could improve in order raise its Intellectual Capital, it was decided to make an IC-Rating^{M7} conducted by Wissenskapital⁸. The motivation for using this model is to visualise the culture and to analyse the key areas of Structural and Human Capital in this company. At the same time it can show management and investors the importance of a high IC rating in order to stay competitive in the future. The rating of the Human and Structural Capital of this company is based on 15 internal interviews.

IC-Rating[™] *is based on three focus areas:*

- Efficiency Present value of IC efficiency in creating future value;
- Risk Threat against present efficiency; probability of threat coming true;
- Renewal and Development Efforts to renew and develop present efficiency.

The IC-Rating[™] looks at the three pillars of IC: Human Capital, Structural Capital and Relational Capital.

The method used for information gathering: The rating of the Human and Structural Capital of this company was based on 15 internal interviews. The interviewees were selected from different departments and age groups and reflected variety in years of service, organisational level and gender.

Main findings: The overall result of the IC-RatingTM for Baker Hughes was close to best in class. Moreover, Baker Hughes gets the second highest grade (out of ten) in operational efficiency and a very high grade on company structure. The risk factor is modest to low. The business environment has forced CTC to become more innovative and flexible, which clearly shows-up in the results of the IC-RatingTM.

Moreover the exercise produced a number of recommendations:-

- The company must learn to capitalize more on structural capital resources internally, as well as externally.
- Start to apply IC-Rating[™] in all departments of Baker Hughes and carry out internal benchmarking.
- Keep CTC learning and innovative by launching an arena for structural capital and future intelligence development, preferably in cooperation with other firms in the region.
- Keep intensifying the networking between employees within Baker Hughes Europe and with the headquarters in Houston, to ensure a global flow of knowledge sharing.

⁷ More information on IC-Rating[™] is available at: <u>www.intellectualcapital.se</u>

⁸ Wissenskapital Edvinsson & Kivikas Entwicklungsunternehmen GmbH (Wissenskapital). More information is available at: <u>http://www.wissenskapital.info</u>

Key message: IC Reporting can make the important role of the company culture and values visible, measurable and manageable.

2.5.3 To Attract Resources

IC Statements can communicate with relevant external stakeholders in order to inform and persuade them about the firm's unique characteristics, thereby facilitating their decisions about interacting with it in new ways. The IC Statement informs about the firm's resources, capabilities and other intangibles that have an impact on the future of the firm; just as the financial statement informs about the state of the firm's financial resources. Future prospects are enhanced by the communication because its purpose is to show, and persuade, relevant partners that there are good reasons for them to increase their engagement with the firm. The effect of an IC Statement on investors can be illustrated with the case of Coloplast.

Case study 3: Coloplast A/S

www.coloplast.com

Coloplast has made a conscious decision to develop the published IC Statement with a stakeholder approach and thus focus on communication with customers, employees, shareholders and society in general. The external version of the IC Statement is included in the Annual Report. Internally, the IC Statement is a more specific one and, for many indicators in the IC statement, Coloplast develops management agendas and Key Performance Indicators for managerial purposes.

PriceWaterhouseCoopers⁹ tested Coloplast's 2001 Annual Report to see whether it makes a difference to investors' evaluation of a company to include IC type information or not. UK-based Schroder Asset Management agreed to take part in an experiment where 25 fund managers were divided into two groups. The first group was presented with an "no names" edition of Coloplast's 2001 Annual Report (the "Full Report"). The second received a version of this anonomysed report that excluded all of the quantified non-financial information that the company had elected to report. This modified document resembled a more traditional annual report – with financial information, notes and some accompanying narrative but little quantified contextual data. We refer to this as the "Financial information" set.

The investors were asked (1) to generate forecasts for revenues and earnings for Coloplast, and (2) to provide their recommendation on the stock. The findings offered an interesting insight into the economic benefits of transparency.

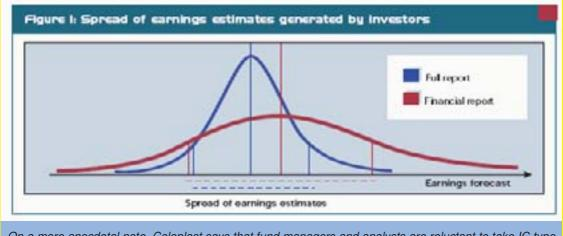
The revenue and earnings forecasts generated by the investors both showed a similar pattern. Those with the complete information set – the "full" report – generated lower forecasts than those with the "financial information".

However, when the recommendations on the stock were analysed, a surprising picture emerged. Over 60% of the investors with the original report said that they would buy the stock today. This stood in stark contrast to those with the "financial information". Despite having higher revenue and earnings estimates, 80% of the investors in this group said that they would sell the stock.

To understand this result, it is instructive to consider the spread of the earnings estimates around the averages generated by the two groups.

From Figure 1, it can be seen that the range of estimates from those with the complete information set was notably less that that generated by those with the "financial information". In short, it appears that the quantified contextual information volunteered by management in the original document lessened the informational asymmetry between owner and manager, allowing the investor to "forecast with confidence".

⁹ Thomas, A. (2003/4) A Tale of Two Reports, *European Business Forum*, Issue 16, Winter



On a more anecdotal note, Coloplast says that fund managers and analysts are reluctant to take IC type information seriously, however in meetings with fund managers and analysts, Coloplast experiences that with the IC type information they start to ask new questions and they often demand information that is already made available by IC type information.

IC Statements can be used to communicate to various stakeholder groups:

- To the *company* it communicates identity, who 'we' are and what the development strategy is. The benefit is that existing employees can understand the firm's situation and thus engage more fully in developing the firm's condition. If employees know the direction of the firm, they can also help develop the specific objectives to follow and, not least, they can understand how the knowledge they may have, but are not presently using, could be applied more effectively. As innovation is about novelty, which cannot always be expressed as clear objectives and targets, IC Statements help create a system of 'ambitions' that the employee can help to make more concrete.
- To potential employees it gives an impression of what it is like to be an employee, including how their resources will be used and developed. This is valuable because then prospective employees can approach the firm with a clear idea of how they can contribute to the development of the firm. This makes the attraction of relevant categories of employees easier, particularly in innovative situations where it may not always be able to specify all relevant objectives and principles in advance.
- To customers it sends a signal of what it is like to be a customer, including into the future. The customer can learn about the firm's 'staying power' and thus make a judgment as to whether or not this firm will be a partner that can help it to develop, even over the long term. In innovative relations this is particularly relevant; because innovative ambitions develop all the time and cannot be defined once and for all.
- To *co-operative partners* in the value constellation it illustrates what it is like to co-operate with the company. Partners can be providers of knowledge, such as Research & Technology Organizations, assembly and manufacturing partners, sales, marketing and distribution partners, or other partners providing complementary assets. Through the IC Statement, the partner can learn about the 'staying power' of the firm and its willingness, and ability, to be innovative.
- To *investors* it documents the company's ability to survive future competition. The investor can acquire improved understanding of the

enterprise's business model and may be able to judge the level of risk and uncertainty. This may have a consequence for the cost of capital.

- To *citizens* it explains what is being done to secure the best possible services, for example for users of public services. This general environment is interested in learning about the efforts made to develop relevant services and products. In an innovative environment this is relevant, because products and services have a tendency to have shorter and shorter life-cycles.
- To the *political system* it gives insight into how the companies are run, allowing politicians to improve their estimation of its competencies and quality. In turn, this enables the political systems to improve their allocation of funds in the development and implementation of innovation policies in the EU, or a particular region.

Companies therefore become more visible, and probably more interesting, to these target groups. In other words, external IC Statements can make it easier to communicate a company's interests and therefore attract new employees, customers or even investors. Most companies that have already published IC Statements have reported that one of the statement's objectives is to communicate the company's 'invisible assets' and also attract more employees and customers. These companies often want to show that they are innovative and flexible, and that knowledge and human resources are important assets. See Figure 9.



Figure 9: Proportion of companies with the following IC Statement objectives. Source: Questionnaire survey among Danish companies that have worked with IC Statements

2.5.4 Attracting Financial Capital

The nature of investing in scientific and technical research and development means that both the quantity of investment and the timing of sales can be difficult to predict. Alongside these technical and market uncertainties lies the issue of timing, because payback tends to be both greater and faster if products get to the market sooner rather than later. Since running out of cash means failure for a research intensive SME, the ability to attract external sources of finance is of particular interest.

Information asymmetry raises a barrier between those with the technical knowledge and potential investors, which needs to be overcome in order to ensure that investment opportunities which should be funded actually do get funded. Overcoming this asymmetry requires an investment in time and effort, both on the part of the SME and the financier. The role of an IC Statement is to help improve the quality of dialogue between the two parties, thereby keeping these costs to a minimum, and in speeding up the decision making process. The Basel II regulations help to ensure that Banks provide sufficient capital to cover risk within their lending portfolios, so that the bank's depositor's money is not exposed to undue risk. The impact of this is that banks who are inexperienced lenders, or who take on more risky advances, are forced to allocate more capital to lending to research intensive SME's and this may have a detrimental effect of the provision of some funding.

IC Statements can help both SME's and Banks to overcome this potential problem by improving the process through which the two parties communicate. IC Statements help to ensure that risks are assessed more rationally so that those lending propositions which deserve funding get approved and those which are better suited to equity investment, because of the level of risk involved, do not get approved. This does however mean that in Member States where equity markets are less well developed, SME's may be disadvantaged. As a general point, information flows between SME's and Banks still need to improve significantly in order to ensure efficient "access to finance".

According to the ENSR Enterprise Survey 2002 (European Commission, 2003), banks only receive a balance sheet and profit and loss statement from about two thirds of their SME customers. More advanced documents are seldom delivered by SMEs. Financial plans and cash flow forecasts are provided by about 18% of SMEs, other qualitative information is provided by about 8%. Overall, about 20% of all SMEs do not provide any written information at all.

To see whether this conclusion is also valid for research-intensive SMEs, EIM Business & Policy Research was asked to have another look at the data¹⁰. The ENSR Enterprise survey 2002 does not distinguish between research-intensive and not-research-intensive SMEs but does provide some data on innovation activities, which could serve as a proxy for innovation and R&D intensity by the firms. The survey asks if companies had been in contact over the previous three years with Technology transfer bodies, science parks, universities or research laboratories. One could assume that firms who are in contact with such institutions are also pursuing more actively innovation strategies. The data shows that, on average, firms who are in contact with such institutions deliver more frequently information on the budget for next year, financial plans and cash flow forecasts as well as other qualitative information. For example, 10% of the companies who had been in contact with universities provide other qualitative information to banks, whereas only 5% of the companies who had no such contact did so. The same holds true for those having relationships with technology transfer bodies; such firms are seldom amongst the group of companies who do not provide any information at all. These conclusions thus provide empirical evidence that innovative companies indeed give the banks more and better information.

In general there are also differences between sectors. The ENSR Enterprise survey distinguished only between manufacturing, construction, retail, transport and services. In general, manufacturing firms provide financial information more often than service firms. However, with respect to qualitative information, there are no differences. Even though it is not possible to separate between high tech sectors, it is likely that in high-tech sectors firms are providing more information.

¹⁰ The Expert Group would like to thank Rob van der Horst and Koos van Elk from EIM Business & Policy Research for providing us the data.

2.6 Relationship with other Management Tools

IC Statements appear to have significant contact points ("information ingredients") in common with other forms of reporting, such as social, environmental, CSR, and sustainability reports, which are already quite widely adopted by enterprises and organisations. It is rather clear that these innovative forms of reporting respond to differentiated, specific purposes and constituents. However, many of the data and variables showing on the face of the above reports are intangible by nature, and hence they can also be part of an IC Statement (cf. Cordazzo, 2005).

Instead of viewing the relationship among these diverse reports in competitive terms, the Expert Group suggests that information composing IC Statements could be seen as a platform underlying the other reporting documents (i.e., financial, social, and environmental reports), thus representing a sort of "connecting tissue" between all these statements.

The ultimate goal here is not to arrive at a unified report which could deal with company financial, managerial, competitive, organisational, ethical, and relational performance, including also its social and environmental impact. Certainly, this overall report would have the benefit to avoid the undue proliferation of expensive statements, and to concentrate all the needed information about a company's performance and behaviour in one single, compact source. Here, more modestly, the proposal would be to create a common informational basis on intangibles and Intellectual Capital, from which an organisation can draw in order to prepare the report(s) that it reckons more appropriate to its internal and external needs and constituents.

In this respect, the point is not to impose on companies and other organisations further costs or burdens, but to leverage on the information set that an organisation has already available and that is currently used to produce social, environmental, sustainability, CSR reports and alike.

Having said so, the Expert Group would also like to point out that IC Statements appear much better suited to serve internal management activities and needs than other forms of reporting, which are primarily intended to respond to stakeholders' external demands rather than being operational and decision-making tools. The clearer and stronger managerial orientation of IC Reporting, and its stricter adherence to the key-drivers of long-term company performance, make information contained in this document more useful for management and more directly relevant for investors, financial analysts, rating agencies, and alike.

Therefore, although the production of other reports (social, environmental, sustainability etc) should be encouraged, insofar as these respond to the informational needs of certain categories of stakeholders, the Expert Group believes that IC Reports can provide managers and staff a means that is closer to what an enterprise needs to know in order to control, and verify the state and variations of its (intangible) key-performance drivers, for decision-making purposes. IC Reports can also offer investors and infomediaries crucial data in order to understand and analyse the pillars which support the long-term trend of an organisation's value creation process.

In this respect, the Expert Group is convinced that IC Reports can best serve the managerial needs of research-oriented SMEs for both internal and external purposes, even though an SME can still be willing to prepare and diffuse other statements, such as a social, environmental, and/or sustainability reports. In this case, the SME can then exploit the informational platform which consists of the IC Report's contents, thus minimizing the cost incurred for producing a further reporting

document. As the case examples show (see appendix G) IC Reporting has proven to be a valuable tool for many research-intensive SMEs.

We are aware that the burden of reporting is already seen as an issue for both large companies and SME's. We do not feel that compulsion is desirable, rather we feel that IC Reporting should be a matter of "enlightened self interest" based on the particular circumstances of each individual company, hence our recommendations regarding 'guidance', rather than any form of prescriptive reporting. IC Reporting should be viewed as something which provides the general framework within which many existing management practices relating to planning, change, risk management etc. would fit quite comfortably. The simple fact is that many organisations are already performing elements of IC Reporting, without being aware that this is what they are doing. Therefore, the key task may be that of helping companies, particularly research intensive SME's, to see that their planning, marketing and research activities form part of their overall IC management strategy. The present danger is that, without the wider IC picture, key points may get overlooked by the way organisations are managed, or that an incomplete picture is presented to financiers; thus resulting in failure to fund viable research based opportunities.

3. Current IC Reporting Practices

3.1 Existing Regulations on IC Reporting and their Development

3.1.1 Accounting treatment of intangible assets, with particular reference to the regulations applicable in the EU

EC Fourth and Seventh Directives

In the frame of the harmonisation program of company laws, in 1978 and in 1983 the European Community approved the Fourth and the Seventh Directives, respectively, on individual company and group accounts. After a rather long delay, these two Directives have been implemented through statutory laws in each of the EU national jurisdictions.

As to intangible assets, they must be included in the balance sheet in an *ad hoc* section. Their basic measurement rule is historical cost. The overriding principle associated with the general "true and fair view" formula applies, also to intangible assets. The use of revaluation procedures may also be allowed by member states for intangible assets.

In individual company accounts, goodwill can be capitalised, but it must be amortised according to its economic life over a relatively short period of time (in general 5 years). In consolidated accounts, goodwill arising from business combinations can be capitalised, and subsequently amortised, over its useful economic life. However, it can also be written off against equity reserves, or included in a special provision among the group liabilities.

Particular attention is paid to training ("formation", according to the Fourth Directive terminology) expenses. These can be capitalised and shown in either a section of the balance sheet, or within the intangible assets section, in so far as national laws permit their being shown as an asset. If capitalised, they must be written off within a maximum period of five years.

The R&D expenses can be capitalised with some caveats, even though national laws have fixed quite different rules in this field as a consequence of a differentiated implementation. Information on R&D activities should also be given in the management report.

In so far as training and R&D expenses, as well as goodwill, have not been completely written off, no distribution of profits shall take place unless the amount of the reserves available for distribution and profits brought forward is at least equal to that of the expenses that have not yet been written off.

In the frame of a large EU action plan (known also as the "Lamfalussy process") to harmonise and update the regulations on European financial markets, from the beginning of 2000 the Fourth and Seventh Directives have been subject to a process of modernization. The intention is to make them increasingly compatible with the provisions of the International Accounting Standards, which, in the meantime, had become the reference point for the EC's regulatory action in the accounting field.

As a result of this modernization effort, the Directives no. 2001/65 and no. 2003/51 have been issued, with relevant consequences also for the measurement and

disclosure of intangibles. In particular, the 2003 Directive allows member States to require, or to permit, the revaluation of fixed assets beyond their historical cost and the valuation of specified categories of assets at their fair value. Both sets of provisions may apply to intangible assets.

Moreover, art. 46 of the 2003 Directive requires that "to the extent necessary for an understanding of the company's development, performance or position, the [management report] shall include both financial and, where appropriate, non-financial key performance indicators relevant to the particular business, including information relating to environmental and employee matters", thus opening up the way to the disclosure of information regarding intellectual capital variables. At the moment, the 2003 Directive is in the process of being implemented in the various national EU jurisdictions.

As a further, decisive step toward the internationalisation of accounting rules, on 19 July 2002 the EC Regulation no. 1606/2002 of the European Parliament and the EU Council, relating to the compulsory use by January 2005 of International Accounting Standards – IAS (today International Financial Reporting Standards – IFRS) for the preparation of consolidated accounts of all EU listed companies, was issued.

As a consequence of this Regulation, it is of particular interest in a EU perspective to review in more detail the contents of the standards related to intangibles issued by the International Accounting Standards Board (IASB).

IFRS 3 (March 2004)

The objective of IFRS 3 is to prescribe the accounting treatment for business combinations. In these, the acquiring company must always be identified.

A business combination should be accounted for using the purchase method of accounting. Under this method:

- the income statement should incorporate the results of the acquiree from the date of acquisition; and
- the balance sheet should include all the identifiable assets and liabilities of the acquiree measured at their fair value, and any positive or negative goodwill arising.

The fair values of assets and liabilities should be determined by reference to their intended use by the acquirer.

Goodwill arising on the acquisition should be recognised as an asset and subjected to an impairment test at least annually, according to the requirements of IAS 36. In particular, goodwill must be impaired if its carrying amount exceeds its recoverable amount, which corresponds to the greater between its fair value and its value in use.

An important innovation introduced by IFRS 3 regards the separate recognition of intangible assets apart from goodwill. This is the most important change in allocating the cost of the business combination. It prescribes that intangible assets have to meet two criteria for their separate recognition, otherwise their value must be included in the goodwill. These criteria are:

- the contractual-legal criteria: the intangible asset has to arise from a contract or legal rights, regardless if that contract, or that right, can be transferred separately from the entity acquired, or from other rights and obligations;
- the separability criteria: if the intangible asset does not arise from a contract or from a legal right, it can be recognised apart from goodwill only

if it is separable. This means that it can be divided, or separated, by the acquired entity and can be sold, exchanged, transferred or rented. Even when an intangible asset cannot be sold, transferred, exchanged, or rented individually, it is to be considered separable if it can be part of a transaction together with a related contract, asset or liability.

To help companies to better allocate the cost of the business combination, IFRS 3 gives a list of examples of intangible assets that meet these two criteria and are therefore accounted for as an asset apart from goodwill. This guidance identifies five categories of intangible assets:

- · Market-related intangible assets;
- · Customer-related intangible assets;
- · Artistic-related intangible assets;
- · Contract-related intangible assets; and
- · Technology-related intangible assets.

It should be noted that this is neither an exhaustive nor a compulsory classification. This implies that companies can depart from this suggested classification, or use it in a differentiated way.

Like goodwill, those intangible assets arising from a business combination (and the allocation of the related cost) must be tested for impairment at least annually.

IAS 38 (latest version: March 2004)

The objective of IAS 38 is to prescribe the accounting treatment for intangible assets that are not dealt with specifically in another IAS. The Standard requires an enterprise to recognise an intangible asset if, and only if, certain criteria are met. The Standard also specifies how to measure the carrying amount of intangible assets and requires certain disclosures thereon.

An intangible asset is an identifiable, non-monetary asset, without physical substance. An asset is a resource that is controlled by the enterprise as a result of past events (for example, purchase or self-creation) and from which future economic benefits (inflows of cash or other assets) are expected. Thus, the three critical attributes of an intangible asset are:

- identifiability;
- · control; and
- future economic benefits.

The Standard sets out examples of possible intangible assets for accounting purposes, which include computer software, patents copyrights, motion picture films, customer lists, mortgage servicing rights, licences, import quotas, franchises, customer and supplier relationships and marketing rights.

IAS 38 requires an enterprise to recognise an intangible asset, whether purchased or self-created (at cost), if and only if:

- it is probable that the future economic benefits that are attributable to the asset will flow to the enterprise; and
- the cost of the asset can be measured reliably.

This requirement applies whether an intangible asset is acquired externally or generated internally.

IAS 38 includes additional recognition criteria for internally generated intangible assets. If an intangible item does not meet both the definition of and the criteria for recognition as an intangible asset, IAS 38 requires the expenditure on this item to be recognised as an expense when it is incurred. The Standard also prohibits an enterprise from subsequently reinstating as an intangible asset, at a later date, an expenditure that was originally charged to expense. Intangible assets are initially measured at cost.

In relation to R&D, IAS 38 requires that firms:

- charge all research costs to expense.
- development costs are capitalised only after the technical and commercial feasibility of the asset for sale, or use, have been established. This means that the enterprise must intend, and be able, to complete the intangible asset and either use it, or sell it, as well as being able to demonstrate how the asset will generate future economic benefits.

Brands, mastheads, publishing titles, customer lists and items similar in substance that are internally generated, should not be recognised as assets. The following items must be expensed: internally generated goodwill, start-up, pre-opening, and pre-operating costs, training costs, advertising costs and relocation costs.

An intangible asset should generally be amortised over the best estimate of its useful life.

The carrying amount of intangible assets with an indefinite life (e.g. brands) should instead be subject to an impairment test - according to the requirements of IAS 36 – annually, or whenever there is an impairment indication.

After initial recognition, the benchmark treatment is that intangible assets should be carried at cost, less any amortisation and impairment losses. The allowed alternative treatment is that certain intangible assets may be carried at a revalued amount (based on fair value), less any subsequent amortisation and impairment losses. Revaluation is permitted only if fair value can be determined by reference to an active market. Such markets are expected to be rare for intangible assets so revaluations are therefore likely to be rare. Examples cited where they might exist include milk quotas, stock exchange seats, and taxi medallions.

In summary, IAS 38 is a restrictive accounting standard which would lead to most internally generated intangible assets being immediately expensed. This Standard codifies the traditional accounting approach which defines an asset in such a way as to exclude "assets" that cannot be directly linked to a revenue stream. The Standard does not consider the nature of the economic attributes across the different types of intangible investment and the potential relevance of this information to the firms' stakeholders.

3.1.2 Current regulations dealing with IC Reporting

The Danish legislation (2001)

In 2001 the Danish Parliament passed legislation according to which, *inter alia*, there is a requirement that companies disclose in their management report information on their Intellectual Capital, if this is a relevant aspect of their economic activity. Regrettably, though, there are not any indications in the legislation about the format, scope, and contents of this information. The Danish Guidelines are one way to disclose this information, but use of the Guidelines is not mandatory.

The German Accounting Standard GAS 12 (2002)

The German Accounting Standards Committee (GASC) is the Standard Setter for Accounting of German corporate groups and represents German interests in the international Accounting bodies. In 2002 GASC issued GAS 12 which deals with the treatment of intangible assets. GAS 12 mainly follows IAS 38 with respect to the definition and valuation of intangible assets. Thus, intangible assets which meet specific criteria, such as the generation of a flow of benefits that are likely to accrue and can be reliably measured, can be capitalised. However, many forms of intangible assets recognised as important forms of Intellectual Capital, such as human capital, customer lists, and research, cannot be capitalised.

GAS 12 recommends that companies may report about their Intellectual Capital within the management report, although this is not obligatory. Thus, the Standard follows the approach that information which is important for the development of an enterprise which cannot be integrated with the accounting framework, should be incorporated in the management report. The Standard recommends the preparation of a 'report about Intellectual Capital'; especially for those investments in intangible assets which could not be capitalised and are treated as expenses within the profit & loss statement. This holds, for instance, for investments in research or internally generated goodwill, which cannot be capitalised. The Standard explicitly lists different elements of Intellectual Capital, namely Human Capital, Customer Capital, Supplier Capital, Investor Capital, Process Capital, Location Capital and Innovation Capital. For these elements of Intellectual Capital, companies should report on, if possible, by quantitative measures. However, details about the structure and scope of the report on Intellectual Capital are not given within the Standard.

This approach of the GASC towards IC Reporting is to some extent driven by the Schmalenbach Gesellschaft, the German Association for academic research in the field of business administration, which closely co-operates with GASC. Within a working group on intangible assets the Schmalenbach Gesellschaft adopted the idea of IC Reporting and recommended the publication of IC Reports and proposes the taxonomy of Intellectual Capital as pursued within GAS 12. Moreover, this working group also defines in more detail the possible contents of IC Reports. These should publish (i) performance measures about Intellectual Capital, (ii) should report about goals and strategy for the development of Intellectual Capital, and (iii) should give information about the individual development of the various elements but also the synergies of Intellectual Capital.

So far, no German corporate group has adopted the idea and integrated an IC Statement within the management report of the annual account. Notwithstanding that, some German firms published single IC Reports as a supplement to annual reports in the course of the German pilot programme "Wissensbilanz made in Germany".

IC Reporting of Austrian universities according to the UG 2002

In 2002 the Austrian Ministry for Education, Science and Culture released a new university law for the reorganisation of all public Austrian universities (UG 2002, see Appendix C). The development of the new legislation was driven by European-wide political activities to harmonise the national university systems, such as those expressed by the Bologna Declaration and by the idea of New Public management with its premises of increased autonomy, output orientation and performance-based funding. The Ministry adopted the idea of IC Reporting to enhance transparency, to foster the management of intangible resources and to set incentives for performance orientation. The IC Statement should serve as a management instrument for the university as well as a communication instrument between universities and the

Ministry. Moreover, the Austrian science and education policy is interested in more comprehensive information on the development and effective use of its Intellectual Capital.

According to the new university law (Universitaetsgesetz 2002 – UG 2002), all universities will have to issue annual IC Reports by 2006. Within this IC Report, each university will have to publish input, output, and performance indicators for research, teaching, industrial corporations and other forms of outputs.

The Law states:

"Each university shall submit an intellectual capital report for the past calendar year to the Minister, by way of the university council, by 30 April of each year. This shall, as a minimum, present in itemised form:

- 1. the university's activities, social goals and self-imposed objectives and strategies;
- 2. its intellectual capital, broken down into human, structural and relationship capital;
- 3. the processes set out in the performance agreement, including their outputs and impacts."

This framework conceptualises the transformation process of intangible resources when carrying out different activities (research, education, etc.) which result in the production of different outputs, according to the general and specific goals. Research and education are two major outputs of a university that every university has to report on. Like other IC models, especially applied by research organisations in Austria and Germany, the Austrian IC framework can be labelled as, process-oriented approach which not only focuses on the different forms of Intellectual Capital but also on the question of how these investments are used by the university and how they influence the outputs. The Law also states that the Minister will by order issue regulations for the structure and design of IC reports.

So far, some Austrian university departments and one university have already published IC Reports voluntarily: The Danube University Krems, the Department of Economics and Business Management at the Montanuniversität Leoben, and the Department of General and Tourism Management of the University of Innsbruck.

3.2 Survey on existing IC Reporting methods and guidelines for research-intensive companies

This section presents a survey of existing methods & guidelines for IC Reporting.

3.2.1 The rationale for the selection of methods

The selection has been influenced by the following considerations:

- The methods are used in practice and their use is reported in the Case Studies presented in this Report
- The enterprises that used the IC Reporting method are research-intensive enterprises, as defined in the Introduction.
- The IC Reporting methods and their practical implementations and uses may vary for different sectors of industries / business (e.g. production, services...), for different sizes (small to large) and different functions (e.g. R&D, production, marketing...) of organisations. By concept and by experience, the methods presented here fit different cases and contexts.

However, implementation has also proved that in each and every case IC Reporting needs to be adapted in scope and size.

IC Reporting is used for a clear and specific purpose. This aspect is taken up at the end of this section because it has been driven by the real, or expected, benefit of meeting the expectations and requirements of the prospective IC Statement readers.

About Knowledge Economics

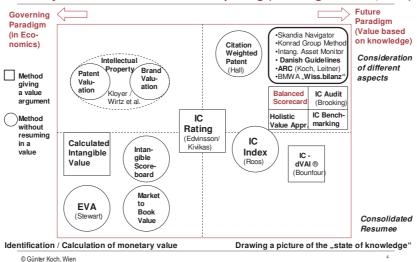
We currently move along the borderline between established classic economics and a new theory of knowledge economics that is not well worked out or formulated. An example of this development is the current discussion on patent protection of software that is heavily opposed by those supporting the so-called Open Software Initiative. In practice we still rely on the well-established models of "traditional" economics, not least because of the availability and application of legal regulations.

This also holds true for new standards in financial reporting (see paragraph 3.1). A good example of the clash between classic economics and knowledge economics is how investments in IT are calculated. The promises made by the vendors and the expectation of the customer / buyer is that an IT solution that is purchased will serve a number of aims and purposes, as set out in the vendor's proposal. But, at the end of the day, on the invoice only pieces of hardware and software show up, and certainly not the whole world of fascinating functions which motivated the client to make the investment. The accountants on their part just take to their books what is on the invoice, and certainly not the value of the effects generated by the use of the IT. It is clearly this dichotomy between the imagination and the reality, which creates a productive tension when discussing knowledge economics.

The transformation from traditional valuation methods to new ways of valuation by means of IC Reporting is an issue which is not yet being mastered sufficiently. One expectation is that "the real new economy" emerges out from the old one. However, it is more likely that, for a certain period, both paradigms develop in parallel and then will converge, thereby solving the valuation paradox.

3.2.2 A Taxonomy of Methods

Using the purpose of IC Reporting as the main criterion, a rough taxonomy is presented of existing methods in Figure 10. This chart classifies methods along the x-axis ranging from the "classical" valuation of "intellectual assets", such as intellectual property items, towards "modern" value determinations, that include financial and non-financial values. The right end of the x-dimension thereby represents future knowledge economics concepts. In the y-dimension the methods are positioned using the criterion of whether a method provides compound, calculated summary values (low end) or if it produces indicators grouped by means of a structural model, leaving the end result - which are several sets of IC Statement indicators - open for interpretation.



Taxonomy of methods relevant for IC Reporting (following K. Alwert, 2005)

Figure 10: An attempt towards taxonomy of a selection of IC Reporting methods, with specific consideration of their potential according to a future knowledge economy paradigm

It is evident that most of the methods are positioned in the upper right quarter. These methods are intended to disclose which factors and elements make a research intensive organisation special; one that has a higher potential of using its knowledge to achieve competitive advantage. In contrast, at the left side, methods are positioned which conform to the traditional understanding of knowledge economics, mainly in terms of intellectual property which can be traded / dealt with as economic objects.

Before commencing the process of preparing an IC Statement it must be clear to the SME who are the target readers. It can have an "internal purpose", to develop and apply management measures to improve the internal conditions and processes of an enterprise; or an "external purpose", informing external stakeholders. Or it can endeavour to serve both. In Figure 11 the same methods represented in Figure 10 are classified in the y-dimension according to the target groups. The x-axis is organised to classify methods according to whether, for structural reasons, they are "just" extensions or add-ons to existing reporting schemes (left end) or, whether the IC Reporting method is an analytical method in its own right, serving for the not yet standardised valuation of the Intellectual Capital of an enterprise.

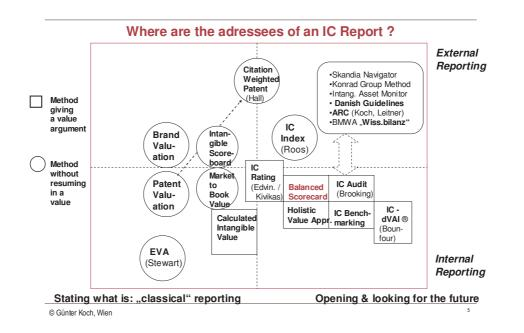
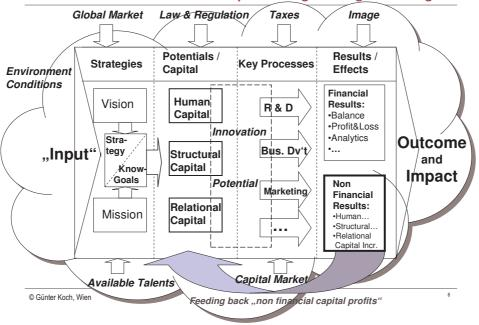


Figure 11: Taxonomy of a selection of IC Reporting methods according to the addressee: 'internal' versus 'external' readers.

As was said in the introduction, the number of methods for creating an IC Report is numerous and they are far from being standardised. We developed a reference model to match and compare the different methods. It is clearly not our claim that the reference model is the only valid one, but it is certainly a model naturally emerging from earlier work supported by the European Commission, such as the MERITUM project.

The reference model presented in Figure 12 is a structural model and does not represent in any way what actions and processes are needed in order to produce an IC Statement. The longer term purpose of the reference model is to develop advanced and broadly exercised benchmarking of IC Reporting methods, which is not yet possible today because of the lack of standards.

This Report does not go as far as to provide a detailed analysis of the differences between the different models and the reference model. A comparison given by Figure 7 demonstrates the general differences in the structural classifications of the indicators used in the various methods, as well as giving evidence that it must be possible to identify a common underlying model.



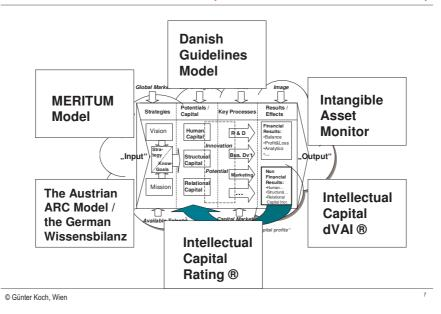
General ICR Reference Model for positioning existing models against

Figure 12: An IC Reporting reference model explaining the different dimensions and elements of an IC Report

The set of methods being used across the case studies, as well as in disperse sections of this Report, is visualised in Figure 13.

IC Reporting methods that are used in the Nordic countries are more process and "story" oriented, starting from narratives and then, in a systematic way, creating ad hoc the sets of concerns that can give guidance for the analysis of potentials and needs for changes. The Nordic experts assume that it is difficult to directly classify the IC indicators; especially for a company's own employees. Therefore they suggest starting with an analysis of deficits in the enterprise; which can then be used as a starting point for the process of identifying what needs to be done and creating an evaluation of its Intellectual Capital. However, also in this approach, the indicators that are developed to measure the status of Intellectual Capital may be sorted into "the boxes" as given by the reference model, thereby making them comparable to indicators collected from other IC Reporting methods.

In contrast to the Danish Guidelines, which are clearly defined for the support of change activities, the "continental" methods put the accent on the "accounting" of the indicators; which are then used for drafting an organisation's status. In turn, when this is subsequently analised, a set of actions can be established to achieve the desired changes.



The use of the Reference Model in respect to methods mentioned in this report

Figure 13: The major methods addressed in this Report

For example, the **MERITUM 2002 Guidelines**, which were the outcome of the MERITUM project funded by the European Commission, provide a framework for the identification, measurement and control of intangibles. They propose a set of criteria for the disclosure of information on the intangible determinants of a firm's value. They address both firms in the initial stages of the design and implementation of an Intellectual Capital Management System, as well as those firms with some previous experience that are concerned about the external disclosure of the information on their Intellectual Capital, which they already produce and use for internal purposes.

The MERITUM model, similar to the Austrian IC Reporting model and the German Wissensbilanz, classifies Intellectual Capital in Human, Structural and Relational Capital, and emphasizes the distinction between the *intangible* (or IC) *resources* and *activities* of the firm. Resources, as a static notion, are the stock or current value of a given intangible at a certain moment in time. Activities, as a dynamic notion, imply an allocation of resources aimed at: a) developing internally or acquiring new intangible resources; b) increasing the value of existing ones, or c) evaluating and monitoring the results of the other two activities.

Firms that manage and report on their Intellectual Capital usually follow a procedure that can be split into three non-linear, related phases:

- 1. *Identification* of intangibles; where companies define their vision and mission and identify the main intangibles they count on and, eventually, those they lack and have to acquire or develop.
- 2. Measurement; where specific financial and non financial indicators are built as a proxy measure of each intangible asset. The indicators are checked against a set of characteristics to make sure that the exercise of an IC analysis is worthwhile and appropriate.
- *3. Action;* where the company integrates the intangibles management system within the rest of the management routines. This allows the company to evaluate the results of the decisions made.

In the Intellectual Capital Report following the MERITUM Guidelines, an enterprise first needs to explain its vision, then to describe its main set of intangible resources and activities and finally a set of indicators - selected from the total which is used for management purposes - that allow stakeholders to follow the performance and improvement of the company over periods.

The **Intangible Asset Monitor** (IAM) is a most important predecessor for the methods mentioned above and has been created as a path making method by one of the inventors of IC analysis, Karl-Erik Sveiby from Sweden. The IAM can be used to draw a picture of an enterprise's efficiency, stability / risk avoidance, growth and renovation by correlating these aspects to indicators describing the competence of people and internal and external structures. A spin-off method developed in the same geographical area is the **Intellectual Capital Rating**, a highly standardised method, which therefore allows for benchmarking between companies. The purpose is to "measure" the business performance and the potential of an enterprise by acquiring information on its business idea and, again, its human, structural and relational potential.

In summary **IC-Rating™** is based on three focus areas:

- Efficiency Present value of IC efficiency in creating future value.
- Risk Threat against present efficiency; probability of threat coming true.
- Renewal and Development Efforts to renew and develop present efficiency.

The IC-Rating[™] looks at the three pillars of Intellectual Capital: Human Capital, Structural Capital and Relational Capital.

The **ARC IC Reporting** model combines goals, Intellectual Capital, Knowledge Processes and Intangible Results. The process of acquiring, applying and exploiting knowledge starts with the definition of specific *knowledge goals*, which can be derived from the corporate strategy. Knowledge goals define the areas where specific skills, structures and relationships should be built up, or increased, to ensure that the corporate strategy can be put to work. These goals shape the framework for the exploitation of the Intellectual Capital, which is composed of Structural, Human and Relational Capital. These intangible resources are the input for the knowledge production process, which, in turn, is manifested in different kinds of projects or processes carried out in the organization. In the case of research-intensive organizations, the processes are noticeably different kinds of research, such as basic research, applied research, contract research projects, but also services, teaching etc.

The **ARC Model** provides a framework for its adaptation and adoption by other research-intensive organizations. When applying the model, organizations have to formulate explicitly the organizational goals relevant for the knowledge-based resources and processes. These organizations have to define their key processes and, if requested, additional categories for the results. This model, which is especially designed for research intensive organizations, can explain to investors and shareholders how R&D represents a sound investment. Using the indicators of goals and results, managers of research intensive organizations can show how R&D and other complementary assets yield returns on investments.

Wissensbilanz - Guideline on the preparation of an IC Statement. The Guideline targets small and medium-sized enterprises (SMEs), as well as other forms of organization, which have a comparable structure. In particular, it targets all decision-makers in an organization, from the managing director via the controller and those

responsible for personnel matters, to the quality management commissioner, strategy managers, knowledge managers, as well as the heads of sales and marketing.

The model is drafted in six steps, with four milestones:

<u>Milestone I</u> is the IC Statement in its simplest form. Three steps are needed to achieve it: The first step is to assess the initial IC situation in regard to the business environment and strategy and the self-evaluation of its Intellectual Capital. The target group of Milestone I is the organization's management, which can extract measures of improvement based on the results.

<u>Milestone II</u> targets the same group, but goes one step further in supporting the selfevaluation with indicators. In this way, self-evaluation is given further concrete form and is supported using facts. By means of these, changes can be measured independently of the employee's self-evaluation. The collection and assessment of indicators is at the same time preparation for internal or external communication.

<u>Milestone III</u> provides a processed document, or a presentation of the organization's Intellectual Capital. It is adjusted towards a specific (external and/or internal) target group and describes the most important information attractively and in a structured form.

<u>Milestone IV</u> works out a full IC Statement, which is also suited to monitor the organization. It integrates correlation analyses and assessments which provide information on how long it will take until measures which have been initiated ultimately lead to business success.

In contrast to the structuring methods, the **IC-dVAI**[®] (Intellectual Capital dynamic Value), is a strategic approach to IC analysis from a dynamic perspective. It has been developed building on the main arguments put forward by the *resource-based view* and the *dynamic capabilities view* of the firm. The approach has been implemented mainly in France under different contexts and at microeconomic as well as at macroeconomic levels. Indeed, as far as metrics are concerned, these are defined dynamically along four important and interrelated dimensions of competitiveness:

- *Resources as inputs* to the production process: tangible resources, investment in R&D, acquisition of technology, etc.
- Processes. It is through processes that the deployment of a dynamic strategy founded on intangible factors can really be implemented: processes of establishing knowledge networks and competences inside and outside organizations; processes of combining knowledge; just-intime processes for products and services and the whole of the outputs; processes of motivation and training of personnel, processes for building social capital and trust, etc.
- The building of Intellectual Capital. IC can be built by the combination of intangible resources. The combination of intangible resources can lead to specific results such as: collective knowledge, patents, trademarks, reputation, specific routines and networks of cooperation. For each of these assets, indicators and methods for valuation can be developed.
- *Outputs.* It is on this level that the performance of organizations is classically measured, through the analysis of their products and services' market positioning. Here, one will be interested in indicators such as those relating to market shares, quality of products and services, building barriers to entry, establishment of temporary monopolistic positions.

The IC d-VAL[®] defines and measures Intellectual Capital in terms of relative indexes, as well as in monetary terms. The starting point is a clear definition of the main components for the four dimensions – *Resources, Processes, Assets and Outputs.* After this, a benchmarking process is conducted for these items. Basically the relative position of an enterprise or a nation to those considered as best performers is analysed. The benchmarking exercise leads to calculating ad hoc performance indexes, as well as to a composite index per activity, company, group, country, region or any community.

The following table summarizes a selection of existing guidelines and provides links to their websites:

Origin	Name	Key Focus	Benefits	Links
Austria	ARC IC Report	Structured presentation of goals, potentials, processes, and resuming intangible & tangible results.	Holistic view on the "intellectual status and current 'value'" of the organization. Justification of tax payers' investments in public R&D	http://www.arcs.ac.at/
Denmark	Danish Guidelines	Portfolio of, investments in, and effects of knowledge resources. Relates practices and purposes of IC resources	Supports management and reporting of IC. Develops IC indicators. Identifies properties of IC Statements for analysis and benchmarking.	www.videnskabsministeriet.dk/ icaccounts/
Europe	MERITUM	Differences between intangible resources and intangible activities	Supports management and reporting of Intellectual Capital. Provides a set of characteristics that indicators should have.	www.uam.es/meritum
France	IC-dVAL®	Performance indexes and value of IC	Support management and IC Reporting. Building sense of IC. Internal and external signalling of value and performance for IC.	www.icforcommunities.com
Germany	Wissensbilanz	IC processes	Supports management decision making.	www.akwissensbilanz.org
Iceland	PiP project	Indicators	Harmonized indicators that allow for benchmarking.	http://nhki.si.is/
Spain	Intellectus Model ®	Dividing IC into its minimum components	Adaptability to each organisation.	http://www.ofenhandwerk.com/ oklc/pdf_files/K- 4_deCastro.pdf
Sweden	IC-Rating™	IC position	Visibility of IC, finds areas to improve and enables benchmarking	www.intellectualcapital.se

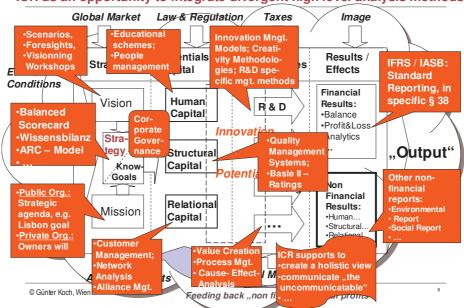
Although at a first glance the multitude and multiplicity of methods for IC Reporting may seem confusing, especially for non-experts wanting to find the best method for their purpose, on a conceptual level most IC Reporting methods show enough commonalities to render benefits. Therefore, the decision to start an IC Reporting project is not so much influenced by whether it will add value but by the question of whether or not the enterprise is well prepared, if it has the capacity and know-how to run an IC Reporting project and if it has access to competent support for getting an IC Reporting project managed professionally.

3.2.3 Overruling "classical" methods: The claim of the reference model to be holistic and systemic

Two developments need to be observed by research intensive enterprises in order to improve their management towards becoming "perfect" competitors:

- The use and benefits of new management paradigms and their methods such as Visioning & Foresighting to improve strategy building, operationalisation of strategic management using the Balanced Scorecard, Portfolio & Option Theory methods, etc.
- Methodological duties imposed on enterprises by legislation or by "smooth" pressure such as financial reporting after the IFRS/IASB standard, credibility valuation after Basle II, conformance statements by sticking to standards such as ISO 9000 or EFQM, Corporate Government rules, Social Responsibility practices etc.

Experiences in the Nordic countries, Austria, Germany, UK, and Spain show that IC Reporting concerns all aspects and addressees, all departments, levels and cultures of an organisation. The projects run in both the Nordic and the German speaking countries highlighted the need to address a series of additional concerns in enterprises that usually are only partially covered by the traditional methods of change management. A major benefit for employees involved in IC Reporting projects was that it provided a methodology to analyse why things often do not work the way they are supposed to in a "good knowledge company". For example, so that the internal users could understand the cause - effect relationships, additional methods were taken into the German Wissensbilanz "tool box". It turned out that IC Reporting provides a bird's eye view perspective, which is much more holistic and systemic than any of the more specific methods; not only to management but to all stakeholders.



ICR as an opportunity to integrate divergent high level analysis methods

Figure 14: The IC Reporting reference model as a framework involving a series of particular methods inducing specific changes to a knowledge organisation

To illustrate this holistic view of enterprises used by IC Reporting, Figure 14 illustrates how the reference model covers specific management models that

support changes to achieve greater competitiveness. Although we are neutral with respect to what management method is best, we suggest the use of IC Reporting as the higher level "meta method"; its implementation may automatically induce a profound review of more specific aspects of the enterprise, which can then be covered by more specific management methods.

3.2.4 Some differences between the methods in use

The methods for IC Reporting described here are not fundamentally different, however they do serve different purposes, or use different approaches. We may differentiate between three types of models:

- The Danish / Nordic methodology which is based on the idea of improving organisations by means of "action plans" that are created in a systematic way, following a systemic model starting out from an initial analysis based on narratives. This approach is also similar to the method suggested by the British Department of Trade & Industry.
- In 1999 the Austrian Research Centres (ARC: Koch, Schneider & Leitner) was the first organisation in a Germanic country to introduce an IC Reporting model. Some of its core parts are based on the European MERITUM project. The ARC model, with some minor variations, has become a standard for RTOs. It is holistic as it covers all of the major aspects that make research intensive enterprises "tick"; providing structured and interpretable information in context. In contrast to the Danish / Nordic approach, the model was first constructed to provide a structure for a report that is complementary to the usual annual report.
- There are several other methods, such as A. Bounfour's IC dVAI [©] (which serves the purpose of providing metrics on a high level for calculating the capital value generated by intellectual values) which are not explained here in greater detail.

ARC (Koch, Schneider, Leitner)	Human Capital	Relational Capital		Structural Capital			
Skandia Navi- gator (Edvins- son, Malone)	Human Capital	Customer Capital		Olidotalul			
Intangible Asset Moni- tor (Sveiby)	Human Capital	Exteri Struct			Interna Struct		
Calculated Intangible Value (Stewart)	Human Capital	Customer Capital		Structural Capital			
Intellectual Capital Audit (Brooking)	Human Capital	Market	Assets	Infra- structu Assets	ıre ⁱ	Intellec Proper Assets	
German Wissensbilanz- Model (←ARC)	Human Capital	Relational Capital			Structu Capital	-	
German Draft Accoun- ting Model	Human Capital	Customer Capital	Supplier Capital	Pro- cess Capita	Inno- Vation I Capital	Loca- tion Capit.	Investor Capital

The basic differences in the structuring of categories of intangible capital in major models

© Günter Koch, Wien

Figure 15: Comparison of classifications of indicators in different IC Reporting methods

The majority of methods are based on the assumption that there exists something like a Knowledge Asset, i.e. an object that can be accessed for economic analysis. Figure 15 shows the mainstream ways to organise the indicators of Knowledge Assets into those classes which are of particular interest to stakeholders. E.g. employees and their representatives are most interested in the development of Human Capital in order to improve the employability of the employees.

In contrast, "traditional" methods of IC Reporting, as described in the left-hand side of Figure 10, are built upon "tangible" Intellectual Capital; mainly by valuing Intellectual Property items such as patents, copyrights, trademarks, brands etc.

3.3 Differences in the Adoption of IC Reporting

3.3.1 Level of adoption

Without being dogmatic in the adoption of a classification, it could be said that there is a continuum of research and innovation intensive SMEs stretching from those where IC Reporting is relatively popular, to those where it has not yet developed. Gaining an understanding of the key enablers and barriers in the development of an IC Reporting culture and identifying those entrepreneurial factors that may influence its popularity, is a prerequisite to designing and implementing a strategy whose objective is that of increasing the take-up of IC Management and Reporting across European research and innovation intensive SMEs. From a review of the general level of take-up of IC Reporting across a variety of companies, it would appear that the general management principle, *'the degree of cultural fit between an organisation and a proposed management strategy will greatly influence the success, or*

otherwise, of its implementation and sustainability' applies. In this sense, a cultural heritage of transparency is a key enabler in the "organic development" of IC Management and Reporting. In Spain, where the academic community has been very active in the field over the last few years (Bañegil, T.M. and R. Sanguino, 2005), it is 'infecting' the business community with the IC Spirit and some leading companies are quite active (see appendix F).

3.3.2 Comparison with some non-EU countries

Some interesting conclusions can be drawn by looking at some countries outside the EU. Of special interest to Europe are recent developments in Australia and Japan. In Australia a *Society for Knowledge Economics* was established in June 2005 following a mandate from the Australian government, which includes among others CPA Australia, the Institute of Actuaries of Australia and Microsoft Australia. The Australian government believes that the knowledge-based economy requires new business models, management skills and organisational practices. The first task of the Society was to develop Guiding Principles on Extended Performance Management, aimed at the management and reporting of Intellectual Capital (see Appendix G).

In Japan a governmental Subcommittee on Management & Intellectual Assets has proposed a new model for the voluntary reporting of intellectual assets (see Appendix G). In its interim report the committee specifically states that the goal is to arrive at regulatory disclosure of IC related information. The decision to publish a Japanese model now, is motivated by the belief that this "(...) will have a big impact in the worldwide trend. Also it may be possible to set a de facto standard." (Subcommittee on Management & Intellectual Assets, 2005).

In the US, the Accounting Authorities seem to be moving away ahead of the legislators, as evidenced by the initiative, "Enhanced Business Reporting" (Wallison, Peter J., 2004). In Israel, an IC Statement has been drawn up for the whole country and is used as an effective communication tool to present the Science and Technology opportunities to prospective collaborators, financiers and customers.

Iceland provides an exciting contrast to the other three, at least in the IT sector. For several years now several dozen Icelandic organizations are participating in an IC interest group within the Iceland Business Excellence Organization. They have agreed a set of harmonised indicators for IC measurements and the government has published (unfortunately for the rest of us only in Icelandic!) a guideline, or manual, on how to measure and report intangibles in a synchronized manner to assist organizations taking their first steps in reporting on their Intellectual Capital and to ensure comparison between companies. Perhaps the most interesting feature of this initiative is that it has been led by SMEs, in reaction to their perception of the need to reduce the 'information asymmetry' between themselves and the financial sector, following the 'burst' of the dot.com bubble. In summary, the four approaches are:

- · governmental legislation and initiatives;
- initiatives by the accounting authorities;
- the government setting a good example;
- a 'bottom-up' approach driven by the 'self-interest' of SMEs who have recognised that IC Reporting can decrease information asymmetry.

3.3.3 What lessons can be drawn?

When considering developments and government initiatives in other parts of the world, it is important to bear in mind that the EU is lacking institutional power and there is a far greater diversity of approaches, histories and cultural backgrounds across its 25 members than are present in the national business community of any of the aforementioned countries. As a 'one size fits all' kind of solution cannot work across Europe, it will be necessary to encourage IC Reporting by using approaches that will empower national policies and allow their translation and adoption in the various Member States at different speeds. Great care will also need to be taken to ensure parallel developments in related research intensive sectors, such as Higher Education and Research and Technology Organisations (collectively referred to as "HEROs"), as well as the preparation of the different components of the financial sector so that they both demand and can interpret IC Reports.

3.3.4 Comparison across the EU

Going back to the interesting contrast that has been documented between northern and southern EU countries (Chaminade and Johansson, 2003), the following conclusions could be drawn:

- companies in the Nordic countries would be expected to consider knowledge sharing as more natural and co-operation more usual. They would not fear new managerial experiments, such as those required in identifying, managing and reporting Intellectual Capital and they would be keener to have flexible frameworks (e.g. Guidance rather than Guidelines).
- most companies in Mediterranean countries may have to be educated on the importance of knowledge sharing and would be more comfortable with detailed instructions (e.g. in the form of Guidelines with some 'ready to use' templates) with which to implement IC Statements.

The example set by Skandia had a very positive influence on both the Scandinavian organisations and authorities. In general, firms and researchers are the drivers rather than the governments, however the Swedish government is currently supporting the development of Health Statements (Johanson, U & Backlund, A, in press). Although in recent years the support from the Nordic Innovation Centre (NIC) has been strong in funding initiatives in the Nordic countries (such as Nordika, Frame and now PIP), it is in Denmark, where hundreds of companies now produce IC Reports, that Government support has been strongest. A number of the larger projects, aimed at harmonising the methodology, have been supported by the NIC.

In Italy, a number of companies have started to identify, manage and report their IC, with support from Academia, for internal use but not in their Annual Reports. An interesting exception is the Intangible Capital Report for 2004 published by the Brembo Group¹¹, which recognises that "The Intangible Capital Report is a tool for reporting on the Company's intellectual assets and monitoring the main internal and external factors that generate value for the company over time." In fact, the governments are not leading such initiatives in any of the 'Mediterranean' countries, with the possible exception of France, where several reports have been issued by public institutions; underlining the importance of the intangible economy and the importance of investing in Intelligence. However, from the French business side, there has been only spasmodic interest during the second part of the 1990s with a

¹¹ Available at http://www.brembo.com/NR/rdonlyres/187837D7-E421-425F-8B75-6A83ED5DB33A/3056/IntangibileENG.pdf

few companies reporting on Intellectual Capital. One of them (GrandVision), a service group listed on financial markets, issued several IC Reports (within the general financial Accounts) over the period 1997-2000, but then ceased and at present it seems that no other French companies are really reporting on Intellectual Capital in a systematic way.

Austria is an exceptional case as a law published in 2004 will require publicly funded universities to produce a Wissensbilanz (Knowledge Account), complementary to the existing reporting, as part of their 'funding contract' with the Ministry from 2006 (see section 3.1.2). As a result, this sector has a greater reporting requirement placed on it than industry has. However, a number of SMEs are working with academia to improve their management and reporting to stakeholders. In Germany there has been good publicity and excellent support (including financial) from the Ministry of Labour and Economics for the Wissensbilanz which has aroused a large degree of interest among SMEs.

In the Netherlands, after considerable early interest in the topic, it now seems to have taken a back seat to other forms of complementary reporting (such as Environmental Reporting – where Royal Dutch Shell has taken a lead) and the Ministry of Economic Affairs prefers to concentrate on those issues that the business community considers important.

The situation in the Eastern European countries is quite similar to that of the Southern European ones, in the sense that only a few business leaders are active in implementing IC related management tools in their organization. Although most of them are conscious about the importance of Intellectual Capital – especially Human and Relational Capital - in their business success, they are quite sceptical about formalized management systems and afraid of being really transparent. This comes from the traditional entrepreneurial approach of centralized decision-making and control as well as a lack of trust of the authorities.

The academic community in the Eastern European countries is just starting to explore the issue of Intellectual Capital. Research, publications and academic discussions focusing on IC Management, or IC Reporting, have been very rare so far, only the accounting experts, auditors and financial analysts have shown awareness of the issue of evaluating Intellectual Capital, especially Human Capital.

3.3.5 Prerequisites

In view of the conclusions of this commentary on some of the key barriers to the development of an IC Reporting culture, it is clear that the following are pre-requisites to its ever becoming popular and effective:

- Organisation-wide understanding of the role and the value of Intellectual Capital and of each of its different components (basically Human Capital, Relational Capital and Structural Capital) and about the associated managerial issues;
- Effective discussion at a managerial level about the nature of tacit, as opposed to only explicit, knowledge and how it is created, expressed, shared and internalised;
- The ability to overcome the barrier of the effort (cost) and knowledge needed (capability) to develop and sustain the IC Reporting process.

3.4 IC Reporting in Research & Technology Organizations

3.4.1 The role of RTOs

Research & Technology Organizations (RTOs) are important elements of the national innovation system, they are linked in national and international scientific and industrial networks and are specialised in different fields, mainly in the areas of precompetitive research, applied research and technological development. Amongst others, their tasks and aims are to transfer academic knowledge to practical application, to provide platforms for co-operative R&D projects and to take the risk of innovative research in the early stage where it seems to be too great to bear for private and especially small firms. Moreover, RTOs often serve as network nodes and offer researchers and partners access to various pools of knowledge that they can combine with their knowledge base in order to develop and commercialise new technologies.

RTOs perform important roles within innovation processes in the economy and thus receive a considerable amount of public research funds to perform their goals and contribute to the innovation processes of firms as a co-operation partner, supplier of technological knowledge, the provision of specialised labs, etc. RTOs frequently co-operate with SMEs; on average across Europe about 20% of their activities are carried out in collaboration with SMEs. Finally, they are often incubators for knowledge-based start-up and spin-off companies.

RTOs have been confronted with new kinds of challenges in recent years. They have to compete increasingly for research funds and have to cope with new research modes. Competition on commercial markets, market orientation and competitivebased funding are becoming a paradigm for this sector, which, in turn, also clearly demands a more progressive way of communicating with the stakeholders and of measuring their performance. As is the case for other knowledge and researchintensive organisations, RTOs cannot capitalise their R&D expenditures according to most Accounting Standards. Since R&D and innovation are the major resources of RTOs, the traditional financial accounting system is even more constrained when it comes to delivering the necessary information for internal management and external stakeholders.

3.4.2 IC Reporting and RTOs

To meet these challenges, some European RTOs started to manage their Intellectual Capital more explicitly and to publish IC Reports. The first European RTO that introduced an IC Management system and published an IC Statement was the Austrian Research Centres (ARC, see appendix G), which published its first report for the year 1999.

The ARC IC Statement and model served also as a reference for other RTOs across Europe and as a framework for IC Reporting for Austrian universities. In recent years in Austria, Germany, Denmark and Sweden, RTOs have started to publish IC Reports. Amongst others Joanneum Research (Austria), DLR (Germany), Risø National Laboratory (Denmark) and CMM (Sweden), have started to report on their Intellectual Capital.

These IC Reports are based mostly on IC models, which separate different forms of Intellectual Capital, frequently as Human Capital, Structural Capital and Relational Capital and illustrate their role and impact within the value chain of an RTO. Like IC Reports of private industrial firms, these IC Reports reveal information about organisational goals, illustrate the development of Intellectual Capital based on narrations and reveal indicators for the different forms of Intellectual Capital and, especially, about research results.

3.4.3 Motives for using IC Reporting

Even though RTOs do not compete on capital markets, information asymmetries are also of relevance for RTOs since they have to compete for research grants and funds (see CMM case below). Financiers, funding agencies and customers have to take their decisions on the best available information, which should preferably deal with the organisational capacity and research potential of an organisation. RTOs have to reduce the information asymmetries in order to facilitate technology transfer with industry and to communicate their competencies and products.

RTOs have to evaluate and communicate their research and business activities and results. This is also relevant for R&D departments, competence centres or research subsidiaries of large enterprises. Research is not self-explanatory; its benefits must be interpreted and communicated in a comprehensible way. In comparison with other organisations, the IC Reports of an RTO have to reflect the specifics of its business (see the CMM case study). The most important one is the broad range of results due to the specific tasks, which mainly reflect relations between science and industry. In industrial firms, the outputs and results of the R&D activities are input for further processes in the value chain with the aim of commercializing the knowledge within products launched on markets. In the end, the R&D results of firms are incorporated into products, which are sold by the company, increasing, in turn, the revenue and profits of the firm and amortising the R&D investments. In contrast, RTOs often do not produce and sell new products on commercial markets, but are only engaged in the early innovation stages. However, private R&D departments, research centres of global firms and smaller high-tech firms respectively, can learn from RTOs, and vice versa, regarding the measurement and management of R&D and innovation. Thus, as RTOs are (potential) co-operation partners of SMEs, they also serve as references for SMEs and illustrate how to manage and report on R&D based activities.

Case study 4: CMM - Center for Molecular Medicine

For the full IC Statement see www.cmm.ki.se

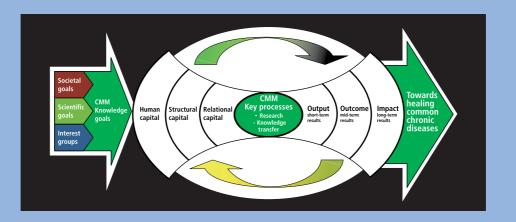
Company Profile: CMM has a staff of 343 qualified persons generating more than 200 scientific discoveries per year. It has a strong laboratory expertise in molecular and cell biology, emphasizing genetics and genomics. CMM is an innovation arena for pre-emptive medicine co-located at Karolinska University and the Karolinska Institute, Stockholm, Sweden. It has developed a special culture of collaboration over classic disciplinary boundaries since its inauguration in 1997.

Case study background and objectives: From a Lisbon agenda perspective, this type of IC Reporting by an R&D laboratory might be of prime mover value for other research enterprises. One extraordinary challenge for CMM is that most medical R&D has a longitude value beyond the time paradigm of the financial community. For CMM it is extremely challenging to be able to attract the financial and venture capital that often has a time horizon of 5-7 years.

Main reasons for publishing an IC Report: CMM started to prototype IC Reporting in 2003 and has so far done 3 annual IC Reports. The main motive was, and is, to gain external acknowledgement and thereby validate a better and extended funding. Furthermore, being a true knowledge and scientific enterprise within the medical research community this IC Reporting has the value of visualizing the intangible activities in the laboratory. IC awareness is also about improved insights on the part of the staff; activities and results that go beyond those of traditional reporting.

Model used: CMM has started to elaborate on the results in a special IC Statement model with results as output(short term), outcome(mid term) and impact on society health (long term). The CMM knowledge goals are formed by the goals of society, science, and various interest groups, such as

patient organizations. In order to reach these goals, human, structural, and relational capital is highlighted as key processes of CMM - research and knowledge transfer. (see the CMM model below)



Main activities undertaken to acquire, improve or monitor IC resources: The main IC Reporting activities so far undertaken consist in assembling, once per year, a systematized picture of CMM research, with clear quantitative indicators. The work is done by a team under the supervision of the Scientific Coordinator. Over time it will then be possible to benchmark both internally as well as externally with other lab oriented enterprises. These indicators are structured as Human Capital, Relational Capital and Structural Capital over time, as Output, Outcome and Impact.

Research at CMM is both highly productive and of high international quality. 443 scientific articles were published in refereed international journals in 2004. 49 PhD dissertations were defended in 2004, an increase of 68 per cent compared with 2003. A comparison of the journal impact factor over time, shows that research at CMM is now N° 3 in the world. It has recently surpassed Imperial College in London and is closing in on two of the most prestigious universities in the US - Stanford University and Harvard University.¹²

The research at CMM has also commercial outcome. In 2004, five patents were registered and six were pending. All in all, six companies have been started by the researchers at CMM, rendering about 50 part- or full-time positions. The intellectual property developed by the researchers is open for alliances with external investors.

CMM Research is a long-term investment where the full effect is visible many years later but can be visualized in medical health statistics.

Main results: An increased attention externally and acknowledgement of the prototyping work of CMM on IC Reporting, both within as well as outside Sweden.

Other research groups in Sweden are now in the process of test similar IC Reporting approaches. Internally, the results are also showing a growing understanding of the collective value of IC Reporting, as well as the organizational value of it. This IC Reporting has also inspired CMM to prototype innovative funding of future research.

Key message: For R&D organizations similar to CMM, this type of IC Reporting (which visualises value creation over a longitude time frame) is increasing both the IC awareness, as well as the IC productivity processes as a basis for augmenting the R&D funding.

¹² Data from 1997-2003 produced by Jonas Lundberg, Centre for Medical Innovations, Karolinska Institutet.

4. Guidance for IC Reporting

4.1 Attracting External Finance

To attract finance for R&D and innovation, the key challenge is to articulate the sort of value proposition and risk profile that would appeal to lenders (Debt providers) and investors (Equity providers).

An IC Statement, if properly used, can not only help SME's to explain why finance is needed and how it will be used, but also provide a basis for assessing the degree of risk and uncertainty surrounding the finance proposal. This is the key to the evaluation of whether the finance proposal is best suited to debt, equity or a mixture of the two.

An IC Statement helps overcome the differences in knowledge between entrepreneurs and financiers (information asymmetries) by providing key points and associated narratives which demonstrate that the SME:

- Understands its technologies and areas of expertise its skills, competencies and capabilities;
- Understands its areas of competitive advantage, its intellectual property (IP) and the technical standards related to its products, processes and markets;
- Understands its customer's needs, wants and aspirations and the value that its products and services are able to deliver to them;
- Understands its markets and how to access them;
- Has a credible strategy for getting its products and services to market, profitably, despite the competition;
- Has a credible strategy for managing everything needed to manage the overall sequence of activities needed to succeed (e.g. value chain positioning and management of operations);
- Is able to substantiate the assumptions used in the preparation of financial projections and is able to provide a flow of information to lenders and investors to keep them informed of the way in which the business is progressing.

Ultimately all forms of external finance should be viewed as providing the cash required to bridge the gap between the need for money now and the generation of money in the future. It should also be borne in mind that ultimately a business fails (not initially because of losses) but because of its inability to pay bills as they fall due.

For lenders (Debt propositions) an IC Statement helps to show that the loan is relatively risk free, because of the way the money is to be used and the way in which cash will be generated. This focus on cash flow helps to demonstrate to the bank the ability to cover interest as it falls due and to repay loans in accordance with agreed repayment schedules.

For investors (Equity propositions), an IC Statement helps to show the size of the business opportunity and the most sensible way to invest to maximize the potential return on the investment. The focus is still on future cash flows, but the return is based on maximizing the market value of the business – hence the market value of the investment.

4.2 Investing in innovation – Investment Readiness

4.2.1 Investment questions

As with any investment, investors seek answers to four basic questions:

- 1. What are the competencies and capabilities that will enable this business to grow and prosper?
- 2. Where is the value in this business and how will this value be nurtured and sustained?
- 3. How efficiently will this business manage its range of operations compared with its competitors?
- 4. Do we trust those in charge to identify and manage key risks and to deliver what they promise?

When trying to answer these questions, banks often use a checklist covering questions like those included in the "Best Practice" acronym.

Best Practice	© IntangAbility [®]
Business Plan	Is the business plan credible?
Experience	Skills, competencies & experience of key people?
Security	What is our risk and how can we limit our exposure?
Team	Management leadership and team building skills?
Purpose	How and when is the money to be used?
Repayment	Where will our repayment come from?
Amount	How much are they asking for and is this sufficient?
Commitment	What are the shareholders putting in themselves?
Term	When will the borrowing be repaid?
Income	How profitable will this opportunity be for us?
Control	How will we keep track of business performance?
Ethics	Do we wish to be associated with this opportunity?

An Equity investor would have a similar type of checklist that would concentrate on questions like those included in the "**FIVE***" acronym.

- **F**it The investors fit with the management team and how well they feel they will be able to work together.
- IP The existence of Intellectual Property (IP) and prospects for generation of new IP and protected income streams arising from Intellectual Property Rights (IPR).
- Value The size of, and timeframe for, the market opportunity, the upside potential of the investment proposition and the scope to leverage the opportunity based on investing.
- Exit Exit options and the ability to groom the organisation to ensure that the exit value fully reflects the value creating potential of the business.
- 5^{*} Is this a 5 STAR opportunity or a mediocre one?

Both lenders and investors will also consider the entrepreneurial context from a number of perspectives:

STEEPL Analysis

- **Social** Power and Influence, Culture(s), Diversity, Individuality, Contributors & Takers, Hunters and Gatherers
- **Technological** Problems, Challenges and Opportunities, Interrelatedness, packaging, design(s)
- **Economic** Markets, Sectors, Value chains, Business models and Innovation systems inflation(s)
- **Environmental** Physical environment(s), biodiversity, sustainability, Licence to operate, Licence to Innovate
- Political Spending & investment priorities, Safety, Security, Responsibility Stakeholders
- **Legislative** Internal and external standards, measurement, avoidance, compliance, audit, KPI's, CSF's *"What gets measured gets managed"*.

The "Best Practice" and "FIVE*" checklists and the STEEPL analysis, are used by bankers and investors to explore those areas which are not sufficiently covered by the Business Plan. In essence, external financiers and investors need to have both sufficient, and the right kind of information, to feel comfortable that it is right to lend, or to invest.

4.2.2 Information and Cultural Asymmetries

Research intensive enterprises encounter particular problems when constructing a dialogue with an investor, including:

- 1. Difficulties in sharing technical understanding, particularly in respect of dialogue with financiers who lack technical knowledge.
- 2. Difficulties in producing accurate forecasts of financial returns based on R&D.
- 3. As a result of 1 and 2, there is a risk of financial pressure from financiers to shift R&D towards more incremental, conservative projects.
- 4. Lack of complementary assets in areas such as production, marketing and distribution.

The need is for fluency in a variety of languages – technology, production, marketing, finance etc. – and without such fluency there is more scope for misunderstandings and missed opportunities.

Whether the enterprise seeks a loan, or an equity investment, a usual starting point is for management to provide the lender or investor with a Business Plan, the purpose of which is to facilitate the communication process by highlighting key aspects of the lending or investment proposition.

For research intensive and knowledge intensive organisations typical areas where management will need to convey their Intellectual Capital might include:

- Understanding of technologies, areas of expertise, areas of advantage relative to others and the way in which knowledge, know-how, skills competencies and capabilities will be used to build a successful business.
- Details of existing IP, including aspects such as licensing agreements, also an explanation of R&D programmes aimed at producing new, valuable IP.

- Understanding of markets, market trends, etc. and clarity in terms of how to segment the market and meet the needs (articulated and latent) of customers.
- Understanding of competition and the way in which the market is evolving due to innovation and adoption of new business methods and ways of working.

Whilst it is clear that the business plan needs to draw upon management's IC awareness and IC thinking, many business plans miss key elements and therefore fail to answer a wide variety of questions and concerns that the lender or investor may have. Equally, from the lenders side, a lack of technical understanding can lead to uncertainty as to what questions to ask in order to properly assess the lending opportunity.

4.2.3 Improving the Quality of Dialogue through IC Reporting

Whatever the aims and purpose of the business, it tends to be the clarification of the non-financial (intangible) factors, rather than clarification of financial (tangible) factors, which lead to decisions to lend money or to invest. Identification of historic costs and associated financial statements, whilst useful as a starting point, provide very little that is reliable in the production of future financial forecasts.

Strong management teams, who understand the nature of value based on the important role that Intellectual Capital plays in investing for the future, are much better placed to provide a true and fair view of the business opportunity being outlined by the business plan, as well as credible justifications for the assumptions used to predict the forecast numbers; which are all important to both lenders and investors.

The case of GENETRIX (See Appendix G) shows that in the start-up phase of an enterprise, the creation of an IC Statement can help structure the business plan, create transparency to potential investors and show the added value of the business proposition, while the originality of this way of reporting can also contribute to the ability to raise seed capital. The case of Coloplast (Case Study 3 in Chapter 2) shows that IC Reporting can help to lower the asymmetries with analysts, resulting in improved stock market performance.

4.3 Five dimensions in preparing an IC Statement

There are a number of excellent guidelines available for preparing an Intellectual Capital Statement and Appendix G contains a description of several of them. It also provides one or more case studies and specific tools to illustrate the use of each guideline. From these guidelines we can learn that five dimensions are important and these will be discussed below.

4.3.1 Dimension 1 – Taking Stock of Intellectual Capital

One of the important first tasks in preparing an IC Statement is to take stock of the enterprise's intangibles. A number of issues are important:

Piloting the preparation of an IC Report

Before starting a project on reporting an enterprise's Intellectual Capital, it is useful to consider whether the enterprise is fit for IC Reporting (see Tool 3 on page 140).

Experience shows that when organising an IC Reporting project the following considerations are helpful:

- Appoint a sponsor (Champion) from among the Senior Management to track progress and ensure sufficient allocation of resources. Appoint a Project Manager to oversee the process. Their function will be to provide a sense of direction and purpose, to explain what is involved and to coordinate activities:
 - select a suitable starting point for the enterprise the prototype which will deliver a quick win;
 - define boundaries for the project, for example by department, function, location, product line etc;
 - select the people who will prepare the report from those accountable, responsible, involved or affected;
 - produce a project plan which clarifies roles, responsibilities, accountabilities and success criteria;
 - gather information in order to produce the knowledge narrative which identifies key management challenges, key initiatives, value drivers and success criteria.
- Produce the report & organise information flows linking value drivers and Key Performance Indicators
- Track progress to ensure that acquiring a better understanding of Intellectual Capital actually increases the value of what the enterprise does:
 - by highlighting features and benefits of the prototype;
 - by transferring learning to other key areas of the enterprise.

Linking Intellectual Capital to objectives

An important step in creating an IC Statement is to link the Intellectual Capital of the enterprise to its objectives. Enterprises benefit from a clear sense of direction and purpose within which everyone can identify what they need to focus on achieving, in order to contribute to success. Understanding 'who does what, for whom and why' represents an important first step in understanding, articulating and managing the value creating potential arising from Intellectual Capital.

A good starting point might be to review the enterprise in terms of:

- Its overall aims and objectives;
- · Most important markets or market segments;
- Most important products and services;
- Most important customers;
- Most important projects relating to innovation and change.

Then consider the following questions:

- · What is the position now?
- · What has made us successful / unsuccessful so far?
- · What needs to be achieved?
- What options are available?
- · How should we proceed?

When these questions are too difficult to answer in one go, it might be helpful to start by looking at existing initiatives and objectives with respect to knowledge resources. Everyday people in your enterprise do things to optimise or make use of knowledge resources: somebody is sent on a training course; a PC is bought; new people are hired; dialogues with customers are started; an intranet is set up. Al these actions are taken for a reason. By listing those activities you create an overview of some of the Intellectual Capital that apparently is important to the organisation (see Tool 2 on page 137).

Producing a Knowledge Narrative

A Knowledge Narrative is used to provide credible reasons as to how knowledge will lead to Value Creation. The narrative articulates connections between activities and provides the logic for what needs to be done and why it is important. In doing this the Knowledge Narrative highlights (see Tool 1 on page 136):

- Management Challenges (Problems to Solve and Opportunities to be Seized);
- Management Initiatives (Action Plans, Improvement Programmes and Projects);
- Value Drivers & Performance Indicators (Critical Success Factors and Key Performance Indicators).

Where to look for Intellectual Capital

All enterprises have Intellectual Capital and fundamentally we would argue that those enterprises that have a clear understanding of the following classes of Intellectual Capital have clear advantages over those who do not:

- 1. Their capacity for innovation and change (skills, competencies and capabilities in terms of creativity, inventiveness, flexibility, judgement, ability to learn, ability to adapt, ability to form alliances, contextual awareness of customers, markets, technologies etc).
- 2. Their other intellectual assets (management methods, instruction manuals, templates, trade secrets, processes, expert systems, software, databases and other similar codified procedures used to improve accuracy, reliability, quality, efficiency, effectiveness, economy etc).
- 3. Their Intellectual Property (legally protected Intellectual Capital, such as patents, trademarks, design rights, copyrights and database rights).

To this list we would add:

- 4. The quality of information about customers, suppliers, partners etc.; the ability to manage knowledge; the effectiveness of relationships both within and outside the enterprise; the quality of information systems used to manage the enterprise.
- 5. The efficiency and effectiveness of their products, processes and services in delivering value to customers and to the enterprise.
- 6. Ability to comply with internal standards (e.g. targets & Key Performance Indicators) and external standards (for example ISO and the Law).
- 7. The ability to make effective use of various management tools and techniques like SWOT, Balanced Scorecard and Quality models.

4.3.2 Dimension 2 – Planning Investments in Intellectual Capital

Once the enterprise has a clear view of its Intellectual Capital and how it is supposed to contribute to value creation, it is possible to start planning investments in its further development.

Management challenges and initiatives

Based on the Knowledge Narrative and the IC overview, it is possible to articulate the following issues:

- · Problems to solve & opportunities to be seized;
- · Key management challenges;
- What is important / urgent;
- · What to do more / less of;
- · Gaps in resources and capabilities.

Investing in Intellectual Capital

The analysis of management challenges and gaps in resources may lead to the formulation of a number of activities and projects. These may include investments in:

- Scientific Research & Technical Development (SR&TD);
- Market Research & Product Development (MR&PD);
- New Management Methods, Processes and Systems;
- New Standards and Control Systems;
- · Public Relations and Brand Development Activities;
- Staff Training and Development Activities.

As with all activities and projects, it is important to establish:

- SMART Objectives: Specific, Measurable, Agreed, Realistic & Timely.
- Justify the investment involved in each project Assessment of risks vs. rewards.
- That funding is available and that investments represent the best use of resources.
- That each project will be monitored and managed effectively.

Project appraisal

Whenever an investment is being made there is a need to consider both the risks and the potential returns. Even when the SME has its own cash available to invest in its R&D projects, there is a need for project appraisal, which will take into account things like:

- Fit with Strategy Objectives and Values;
- Brand and Reputation Enhancing Investment of Brand Equity;
- Financial Returns Return on Financial Capital;
- Investment timescale and window of opportunity Time to Payback;
- · Identification of Key Risks Project Management and Scenario Options.

Effective project appraisal plays an important role in helping to make sure that the business makes sensible investment, and capital allocation, decisions. IC Statements help by highlighting what is important within the enterprise, what skills, competencies and capabilities exist, where the gaps are and how they are being addressed.

IC Statements draw from the identification of key knowledge, relationships and valuable ways of working; the knowledge narrative highlights both important achievements to date and interrelationships between activities and outcomes. The identification of a route-map for the future, made up from action plans and improvement programmes, together with the identification of key gaps in skills, competencies, resources and capabilities, serves to both:

- highlight the key management challenges facing the enterprise;
- provide a basis for "keeping score" of progress being made through the selection of metrics and key performance indicators.

4.3.3 Dimension 3 – Internal Communication of Intellectual Capital

Internal reporting on Intellectual Capital

The purpose of IC Reporting, or the articulation of IC thinking within other management tools (such as business plans, project plans and process manuals), is to increase the efficiency, effectiveness or economy of current operations; or to improve future options and the flexibility to respond to future change.

IC Reporting is a communication tool that is complementary to current management tools. It will help to create the right climate of behaviour, which in turn supports value creation within the enterprise. To do so it needs to communicate organisational aims and objectives, explain how each aspect of the business contributes to success, as well as identifying critical success factors (such as motivated people) and influencing behaviours; through the careful selection of Key Performance Indicators.

Key communication issues relating to Intellectual Capital are the two Dimensions:

- Operational: How does the quality of our Intellectual Capital enable problem free running of operations, so that we always deliver on time and to specification?
- Strategic: How does the quality of our Intellectual Capital provide us with power and influence, options and flexibility, within each of our chosen markets?

Selecting indicators

A long list of indicators can be a burden for an organisation. It may increase its management cost without providing clear benefits. Enterprises need to make sure that the indicators they are constructing fulfil a set of characteristics to make the effort interesting and worthwhile. Tool 5 on page 148 provides an overview of these characteristics. Indicators are generally made up of three types of figures:

- Effects such as quality, satisfaction and productivity;
- Investments for developing knowledge resources, for example through performance reviews, supplementary training, process development or meetings with customers and users;
- Assets, such as composition of education, major accounts and technology platforms etc.

To identify indicators and structure them in a coherent fashion, the following table of commonly used indicators can be used:

	Human capital	Organisational capital	Relational capital
Investments	 Number of training days per employee Recruitment costs as percentage of total labour expenditure Expenditure on training as percentage of total labour expenditure 	 Investment in information systems Total costs of research and development as percentage of turnover Number of patent applications in progress 	 Number of presentations, conferences and training days held where customers participate Number of articles published Marketing expenditure as percentage of total costs
Assets	 Number of employees on payroll at the end of the year Gender & age distribution Proportion of particularly important employee groups, e.g. IT employees 	 Number of patents Number of process descriptions ISO certificates 	 Image on the labour market and customers Number of relationships with universities, business schools and other educational institutions Number of brands
Effects	 Employee satisfaction Number of employees having left the enterprise in proportion to total number of employees Turnover per employee 	 Average operational lead time Percentage of turnover from new products & services Proportion of orders delivered at the right time, place and in the right volume and quality 	 Customer satisfaction Number of press quotations about the enterprise Number of visitors to website or average length of stay or proportion of revisits to website

IC Reporting as a means to work on the business

There is a great deal of difference between what might be referred to as "Working in the business" as opposed to "Working on the business".

Working in the business: The behaviour here might be described as a tendency to:	Working on the business The behaviour here might be described as a tendency to:
 Focus on the demands of today; 	 Focus on surviving and thriving;
Use of existing knowledge;	Adding new useful knowledge;
Use of existing processes, methods, routines, habits etc.;	Finding better, more efficient, effective and economical ways of working;
 Maintaining personal "comfort zones" and the enterprise "status-quo"; 	Continuously seek improvement based on innovation and change;
Fire fighting to deal with problems and mistakes as they arise;	Avoiding problems and mistakes;
Stagnation and obsolescence over time.	 Increasing competitiveness through adding and shedding activities.

A good way to think about efficient use of Intellectual Capital is to manage the enterprise to ensure that all those who *work for the enterprise* have the attitude of mind that they should also *work on the enterprise*. This entails their endeavouring to create value both for the enterprise and for themselves by organising efficient, effective and economical ways of working, which in turn sustain lasting relationships with customers by meeting their needs – profitably.

4.3.4 Dimension 4 – Internal Management using Intellectual Capital

IC Reporting is not a one off exercise. Instead it is an important tool to continuously support the management of the enterprise. It can play an important role in the functioning of the Board.

Role of the Board and Intellectual Capital

The Board of an enterprise undertakes a number of roles with respect to Intellectual Capital which include, for example:

- Using the specialist knowledge, experience and expertise of the Board as a whole to identify key management challenges and opportunities with respect to Intellectual Capital as they arise.
- Make objective assessments of problems and opportunities and key management challenges, which arise from them.
- The evaluation of strategic options in order to decide on investments in Intellectual Capital.
- Questioning assumptions so as to surface vested interests and personal agendas within the enterprise, which might lead to conflict and damage future prospects.
- Stimulating Board discussions on Intellectual Capital by challenging the status quo and by providing alternative insights and ideas.
- Ensuring that internal control procedures provide reliable, accurate and timely flows of information on Intellectual Capital, which enables the Board to track performance.
- Determining monitoring criteria, selecting metrics and key performance criteria for Intellectual Capital.
- Providing leadership and direction at times of crisis and ensuring that appropriate frameworks and policies to enable decision taking, at the correct level, within the enterprise.
- Representing the enterprise externally vis-à-vis stakeholders and providers of finance.
- Ensuring that the enterprise is governed in ways which enhance the brand and promote a positive corporate image.

All of these roles touch on the importance of Intellectual Capital by revealing the interconnections between the overall portfolio of activities of the enterprise and its Intellectual Capital. In turn, this makes it easier to visualise the problems and opportunities arising from both existing operations and from changes occurring within the marketplace.

Benefits to internal management

Existing users have identified the following benefits of internal IC communication:

Strategic

- Improved customer relations based on an understanding of how the enterprise delivers value to customers.
- More accurate targeting of innovation, R&D and product development, based on the level of knowledge available about customer needs, desires and preferences.
- Clear identification of the areas where processes are not delivering what is needed to meet entrepreneurial aims and objectives; hence requiring more accurate targeting of resources to improve them.
- Increased awareness of intangible resources and how to make effective use of them in order to enhance power and influence in the marketplace and to enhance the entrepreneurial flexibility and strategic options.

 Increased awareness of strengths, weaknesses, opportunities, and threats (SWOT) in respect of intangibles, as well as identifying the gaps in resources and capabilities and the options available to address them.

Operational

- Allocation of roles and responsibilities and delineation of authority at all levels in the organisation.
- The codification of useful systems and routines (methods and ways of working) which leverage knowledge and know-how in order to make best use of resources and capabilities to achieve aims and objectives.
- Identification of important Intangibles, Complementary Assets, Intellectual Capital, Intellectual Assets and Intellectual Property, as well as communicating their importance to ensure that they are properly recognised and managed.
- Awareness of Intangibles and Intellectual Capital and the ability to communicate the abilities and achievements of the enterprise to key customers and collaborators to enhance prospects of winning new business.
- As a complement to financial accounting and financial statements in order to enhance the effectiveness of internal MIS and controls.

The role of audit in IC Reporting

The role of audit is essentially to consider:

- Efficiency and Quality the appropriate use of all resources including Intellectual Capital.
- Reliability, Security and Legality the "fitness for purpose" of activities needed to achieve entrepreneurial aims and objectives and the manner in which the enterprise is governed, including for example protection of IP.
- Controllability the effective use of all resources and capabilities including Intangibles and Intellectual Capital in order to achieve targets and goals.
- Value for Money ensuring that whatever audit is undertaken that it provides value for money in terms of, for example avoiding the cost of mistakes.

Internal Audit

All enterprises have established routines, ways of working and the role of internal audit, covering both administrative and accounting controls:

- Administrative Controls
 - Assess compliance with internal rules (e.g. Process and Instruction Manuals);
 - Assess compliance with internal standards (e.g. Quality);
 - Assess compliance with external (e.g. Safety) standards and legislation;
 - Ensuring clear links between resource consumption or use, achievements, results and effects;
 - Identify areas of best or good practice and make recommendations for codification and adoption to add value elsewhere in the enterprise;
 - Ensure accuracy and reliability of non-financial information flows (MIS).
- Accounting Controls

- Identification of risk, including latent risk;
- Security of systems and routines in order to safeguard assets arising from intentional or unintentional actions;
- Ensuring a true and fair view of accounts by undertaking a complete audit, including all the assets and liabilities of the business.

External Audit

The role of external auditors is similar to that of internal auditors with the key difference being the independence of the external auditor from the organisation being audited. An external audit provides an independent view on the way in which the organisation is managing its operations and the external standards, including legislation. Audit provides feedback to the organisation but it also provides a basis for providing an independent view of the organisation to stakeholders and, with this in mind, it is important to select auditors with:

- The right sort of experience and qualifications;
- The right sort of standing and reputation with stakeholder groups.

Audit and IC Reporting

The scope of Intellectual Capital is very wide and links to a variety of stakeholder issues and concerns, encompassing things like:

- · Corporate Governance;
- Corporate Social Responsibility (CSR) and Socially Responsible Investment (SRI);
- Relationship with the Environment;
- · Compliance with Legislation and Standards;
- Accuracy of Financial Statements, etc.

Communicating the outcome of the audit to stakeholders provides an independent view on the extent to which the enterprise has complied with, or passed, whatever external standards are being audited. Exactly what is audited needs to be considered against the legitimate needs of stakeholders and, with this in mind, there is a need to select indicators based on what is relevant and material to the particular circumstance of the organisation.

Intellectual Capital links directly to both innovative capabilities and the way it approaches relationships within and outside the organisation. Human Capital, Organisational Capital and Relational Capital are all important areas to consider, irrespective of the type of Audit. Various types of Audit may be desirable:

- · Financial Audit;
- Environmental Audit ;
- · Intellectual Property (IP) Audit;
- Licensing Income Audit;
- · Software Audit.

With this in mind it may be necessary to choose more than one type of auditor. The range of audit will vary from one enterprise to another and we would not support the imposition of any audit on research intensive or knowledge intensive SME's which

fails to add value through the process of auditing. We do however feel that audit can be particularly useful in:

- Measuring compliance with mandatory rules and regulations;
- · Identifying problems to solve and opportunities to seize;
- Reducing Risk;
- Avoiding the Cost of Mistakes;
- Providing Reassurance to both Financial and Non-Financial Stakeholders.

Of particular importance to research intensive, or knowledge intensive SME's might be the use of audit to ensure that those SME's in receipt of public sector support (for example, for their R&D), have properly trained individuals and appropriate processes in place, to ensure that IP is properly identified and managed. An audit could, for example, be carried out to ensure that there are effective process connected with patenting, IP infringement, IP valorisation, etc.

4.3.5 Dimension 5 – External Reporting of Intellectual Capital

Disclosure to attract resources to support innovation & value creation

Clarification of Intellectual Capital provides an important way to improve the quality of dialogue with the outside world. Disclosure of IC assets can increase transparency in areas where stakeholders have a legitimate interest. However, first and foremost, IC disclosure is aimed at improving the image and negotiating position with a view to attracting relationships; which will help to support the enterprise's value creating potential.

To existing employees:

IC communicates a sense of identity, who we are and what we are capable of; thereby providing a clear sense of mission and purpose, as well as a sense of pride in their work and in the enterprise they work for.

To potential employees:

IC provides an insight into the working environment and the benefits of being associated with this enterprise in particular. "Attract good staff and pay them well" is a well known phrase, but good people are able to choose where they work and money is not the only thing that will attract them.

To customers:

IC sends a signal that highlights areas of expertise and achievements. Testimonials and references from existing satisfied customers can really help to attract new ones, whereas dissatisfied customers may have a great deal of power to cause reputational damage.

To partners:

IC illustrates the benefits of joining forces, or combining resources, where there is mutual benefit in order to create value. Partners may be providers of knowledge or complementary assets.

To investors:

IC illustrates that managers know what is valuable and how to use their resources and capabilities to sustain the enterprise as well as to encourage the creativity and ability of their workforce to build a successful future.

To society:

IC explains issues related to probity and governance, environmental awareness and a sense of corporate social responsibility, in return for the enterprise's "Licence to Operate" and "Licence to Innovate". "License to Operate" is the freedom to conduct their business in the way they do, with the approval of society. The ability to selfgovern provides valuable operational flexibility, whereas absence of freedom is typified by formal regulation and control, which in addition to restricting flexibility, frequently comes with additional costs to ensure compliance. "Licence to Innovate" is the important freedom to experiment and change things, which is an important issue for any enterprise which is involved in so called "ethical" areas of R&D.

Selective disclosure

An IC Statement is in essence a form of communication and, as with any form of communication, it should be for a purpose. This holds true whether an enterprise actually produces a formal report, or whether they use IC thinking to improve the quality of other forms of communication – such as strategic plans, project plans, marketing plans, human resource plans and etc.

Whatever the intended messages of an IC Statement, it needs to be easily understood by its intended audiences. Key considerations relating to the external reporting of Intellectual Capital are:

- What information to disclose to external audiences?
- What information to reserve for internal management of the enterprise or for selective disclosure when the need arises for example when seeking external finance or when negotiating a specific contract or collaboration?

Tool 4 on page 140 can help to structure the external Intellectual Capital Report.

The difference between an IC Statement and other new reporting systems

In recent years, companies, consultants and researchers have provided many interesting theories on accounting in the future. A whole range of different supplementary accounts have emerged that all resemble each other, because they all report new types of figures. This section gives a quick overview of the differences and similarities between IC Statements, Stakeholder Reports and Green or Social Reports.

None of the supplementary reports have yet arrived at a fixed template, or model, and new designations keep appearing. All the different types of accounts use figures, as in financial statements, but the figures are not included in a clearly integrated bottom line. Each company's accounts must therefore contain a description and an argumentation that can link the figures to the company's challenges and express the company's results in relation to this.

Based on the main trends in literature on new types of reports and statements, it is possible (with care) to classify them with respect to the central problems they pose. The following table gives a survey of three main types of supplementary accounts identified in the literature.

- Green and Social Accounts explain how the company handles and remedies problems such as leakages of harmful substances or worker attrition;
- Stakeholder Accounts are directed towards the dialogue between the company and its groups of stakeholders, for example the company's employees, customers, investors, the local community, etc;
- IC Statements show the company's initiatives to build up, develop and increase the efficiency of its knowledge resources.

All three types of reports are aimed at developing the company; to make it better prepared for the future. However, they have slightly different approaches and attack a number of related complex problems; each from its own specific angle.

The three types of reports expand the focus of the financial statements in various ways. Even if each describes more aspects of the company than the financial statements do, none of them can in principle be deemed to be total reporting.

	IC Statements	Stakeholder Reports	Green/Social Reports
Purpose	The purpose of the IC Statement is to explain the company's resource base and the activities that management implements to develop it.	The purpose of the Stakeholder Account is to explain the company's co-operation with selected groups of stakeholders.	The purpose of the Green/Social Accounts is to explain how to handle the company's undesirable effects on society.
Content	The content of the IC Statement relates to the company's accumulation and development of knowledge resources, for example in the form of relations with and between employees, customers, technology and processes.	The content of the accounts relates to flows of actions and relative wages paid by and to the stakeholders involved. This describes the general goods or benefits that the state, employees, customers and the local community receive.	The content of the accounts relates to the company's initiatives to ensure a balance in its ecological and social space.
Strategic perspective	The strategic perspective of an IC Statement is to develop the company's value by supporting development, usage and sharing of knowledge resources and competencies. This enables the company to support its intangibles and its knowledge management.	The strategic perspective of stakeholder accounts is to support the development of the company's value by creating a balance between the demands of different stakeholders relative to each other. This reduces uncertainty around the stakeholders' behaviour.	The strategic perspective of green/social accounts is to develop the company by engaging in a broad dialogue on the company's role in society.

5. Policy Recommendations

In drawing up our recommendations our aim is to:

- 1. Provide helpful guidance to SME's in recognizing and making decisions based on their Intellectual Capital;
- 2. Highlight to investors and other stakeholders the importance of asking questions about, and understanding the nature of, Intellectual Capital;
- 3. Recommend to policy makers ways of highlighting the importance of Intellectual Capital and making the best use of Intellectual Capital to stimulate innovation and growth.

There is concern regarding the level of investment in research and innovation and a key aim of this report is to help ensure that good ideas are managed in ways which lead to wealth generation for Member States. Throughout this report we have focused on both the need for companies to be aware of the importance of their intangibles, or Intellectual Capital, both from an internal management perspective and from the valuable "option" that this internal perspective provides in terms of external reporting. In Section 2.3 we highlighted four common barriers to the reporting of Intellectual Capital; namely, financial resources, knowledge, human capital and management competencies and we see "guidance" as an important way of helping to overcome each of these barriers.

In view of the diversity of public and private interests across Member States, we feel that a concerted effort will be required on the part of the relevant services of the European Commission (including the DGs responsible for Research, Internal Market, Enterprise, Information Society and Education), the Member States, the European Accounting Bodies and Associations, Business and Professional Associations (such as the EFQM, EIRMA¹³ and EARMA¹⁴), Chambers of Commerce, the Gate2Growth Initiative¹⁵, E* Know-Net¹⁶, The New Club of Paris¹⁷, and those funding agencies that offer competitive funding for R&D and innovation to SMEs, Universities and RTOs to:

- make effective use of IC Reporting techniques to articulate value propositions in order to gain competitive advantage;
- promote measures that reduce information asymmetries between research-intensive SMEs and their respective financiers or funding agencies;
- generate a widespread appreciation of the advantages of identifying, managing and reporting intangibles throughout 'value chains' in ways that facilitate learning from peers and benchmarking within and across sectors;
- avoid burdening SMEs with additional reporting requirements that do not create real short and medium term benefits to their business operation, competitiveness, sustainability and profitability.

¹³ European Industrial Research Managers Association

¹⁴ European Association of Research Managers and Administrators

¹⁵ http://www.gate2growth.com/g2g/g2g_welcome.asp

¹⁶ www.urjc.es/innotec/tools.php

¹⁷ The New Club of Paris is an association of scientists and decision-makers dedicated to research and promotion of the idea of transforming our society and economy into a knowledge society and a knowledge economy.

This requires an approach from the European Commission aimed at improving IC awareness, followed by improving IC Reporting competencies and IC Management routines that provide the basis for the use of IC Reporting. As SMEs learn how to make the best use of their intangibles and prepare relevant IC Statements, an important step towards more effective management behaviour will have been achieved. As IC Reporting is spread among research-intensive SMEs the standardization of IC Reporting can be facilitated (see Figure 16).

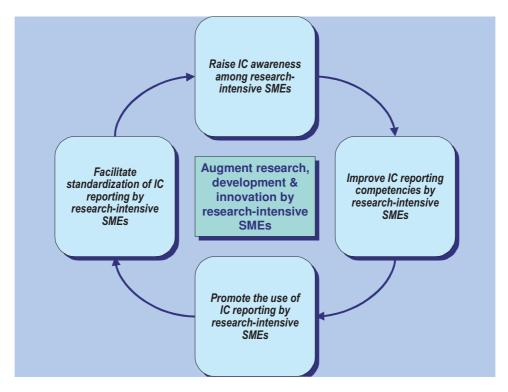


Figure 16: A concerted effort to augment R&D in research-intensive SMEs

The Expert Group considers governmental policy initiatives necessary because the capital markets for funding research and innovation of research-intensive SMEs do not perform well and research-intensive SMEs often do not posses the competences to develop and highlight the business case for R&D. Furthermore, standardisation and diffusion/dissemination of IC Reporting are important policy tasks when coordination failures do not lead to the optimum functioning of financial markets; resulting in lack of transparency. In the field of IC Reporting, diffusion and standardisation are very important and can be interpreted as a framework condition, as they help to reduce the risk. Furthermore, the support of competence development and investments in Intellectual Capital is vital, as these complementary investments are important to become a successful innovator¹⁸.

The Expert Group has formulated seven policy recommendations that can be seen as options for the Commission to practically address improved identification, measuring and reporting of Intellectual Capital; as intended by the Commission's Communications on Investing in Research: an Action Plan for Europe COM[2003]226 and the Communication on business-related services COM[2003]747. Together these steps will create an upward spiral boosting financial capital for, and investments in, R&D by research intensive SMEs.

¹⁸ See also Bessant and Dodgson (1996) who argue that innovation policy should address the capability gap of firms.

The recommendations draw partly from earlier work done for the Commission on increasing the transparency of Intellectual Capital, especially the recommendations provided by the PRISM project (PRISM, 2003) and the Study on the Measurement of Intangible Assets and Associated Reporting Practices (Zambon, 2003). These recommendations support and expand ongoing activities and actions of the Commission, especially those related to the 3% Action Plan (COM[2003]226), related to business related services (COM[2003]747), the Research and Innovation action plan, and i2010 (SEC[2005]717).

The following table provides an overview of the seven policy recommendations of the Expert Group listing the actions, the actors and the rationale for the activities. Each recommendation will be described further in the remaining paragraphs.

WHAT SHOULD BE DONE?	WHO ACTS?	WHY SHOULD THEY ACT?
 Establish an European Adoption Task Force that oversees and catalyses the development of IC Reporting and Management in research-intensive SMEs and acts as a learning platform. The Adoption Task Force should work on three work packages: Raise IC awareness among research-intensive SMEs Improve IC Reporting competencies by research- intensive SMEs Promote the use of IC Reporting by research- intensive SMEs 	European Commission	 To maximise the speed by which practices spread across European settings: To facilitate mutual learning between Member States on prototyping experiments To maintain momentum in developing Intellectual Capital in research-intensive SMEs To facilitate sharing practices between Member States To show good practices and develop ambitions for IC Reporting towards the convergence of methods
Work Package 1: Raise IC awareness 1.1 Promote existing guidelines and increase awareness	among research-intensive SM European Adoption Task Force Member States 	 Es To increase awareness of Intellectual Capital, complementary to ongoing activities to increase awareness about appropriate use of risk capital To leverage what already has been achieved on IC Reporting in the EU
1.2. Develop an IC Portal	 European Adoption Task Force Member states 	 To increase awareness To facilitate the sharing of best-practices
1.3. Create an IC Reporting Award for countries, regions, enterprises and persons	 European Adoption Task Force Member States Business associations News papers / media Universities / business schools 	 To create awareness of good practices. To support those SME who are willing to act as frontrunners
1.4. Motivate specific industries that involve a lot of research-intensive SMEs to adopt IC Reporting (e.g. software industry)	 European Adoption Task Force Business associations 	 To engage with specific business associations and use them as leverage to stimulate adoption
Work Package 2: Improve IC Reporting 1.5. Act as catalyst in the development and inclusion of state-of-the-art IC Management and Reporting modules into science, engineering and business schools curricula	 g competencies by research in European Adoption Task Force Member states 	 tensive SMEs To ensure that every student – especially from business – receives basic awareness/ training regarding IC Management and Reporting To complement ongoing intellectual property awareness and training activities
1.6. Support (examined) IC Guides initiatives. IC Guides are people that can help enterprises use IC Reporting	 European Adoption Task Force Member States Business associations 	 Develop expertise and help for research- intensive SMEs To find and educate IC Guides
Work Package 3: Promote the use of I 1.7. Establish prototyping activities with research-intensive SMEs in EU countries	 C Reporting by research-intens European Adoption Task Force takes initiatives and coordinates, together with Member States, possibly supported by the new OMC-net. 	 Sive SMEs To develop practices and awareness in the research-intensive SME segment and to share best practice all over Europe

WHAT SHOULD BE DONE?	WHO ACTS?	WHY SHOULD THEY ACT?
1.8. Increase the role of banks, investors and infomediaries through networking activities	 European Adoption Task Force Business associations Professional associations 	 To complement current actions to improve access to finance with IC Reporting. To include Intellectual Capital in rating systems that enable potential investors to appraise the risks and rewards associated to investments in research-intensive SMEs
 Produce a practical guide on IC Reporting for research-intensive SMEs, banks, investors and infomediaries 	European Commission	 Show research-intensive SMEs in an easy-to- understand way how IC Reporting can benefit their business
 Use IC Reporting as an important criterion for public support 	 European funding mechanisms and financing institutions should take the lead and act as first mover 	 To improve the quality of investment proposals by research-intensive SMEs To create awareness about the potential of IC Reporting amongst investors and analysts
 Apply IC Reporting as a tool for government agencies 	European CommissionMember States	 To set the right example To improve the management of government agencies
5. Commence further research (from the very beginning, impact should be analysed after 2 years): e.g. research on new business model dynamics and the importance of Intellectual Capital; research on Intellectual Capital for nations, regions, cities and other emerging communities	 European Commission Universities and Business Schools Applied science researchers 	 To facilitate the learning from using IC Reporting in practice To develop an understanding of the systemic drivers of the IC development To spread practices systematically To develop a systematic knowledge base To test IC Reporting To find a scientific legitimate base for investments in Intellectual Capital (R&D) To help future managers to understand the importance and how to handle Intellectual Capital
 Set up an International Standardization Steering Group to facilitate the development of consensus-based standardization of taxonomies, indicators, and IC Statements for research-intensive SMEs and help develop XBRL standards 	 European Commission, preferably together with OECD, USA, and Japan Business associations Professional associations Accounting bodies XBRL system Governing Bodies 	 To initiate the development of standards on IC Reporting by organisations that represent different stakeholders as well as the users of IC reports Contacting the XBRL system Governing Bodies with the aim of developing a prototype for IC items
7. Encourage the Banks to develop new forms of finance for research based SME's	Banks Regulatory Bodies	 Lending by Banks based on small margins over cost of funds does not allow the Banks to provide support for any but the least risky needs of research intensive SME's. Examples of good practice of innovative lending amongst the banks need to be identified, highlighted and disseminated. Encouraging banks to focus on Intellectual Capital will help the banks to better align what they do to assist wealth creation amongst research intensive SME's. It will also send a powerful message to research intensive SME's who are seeking support from banks, by requiring a credible plan for value creation through which the importance and relevance of Intellectual Capital is properly explained.

5.1 Establish a European Adoption Task Force

The Expert Group suggests that this coordinated effort is supported by a European Adoption Task Force whose task is to oversee, catalyse and speed up the development of IC Reporting and Management in research intensive SMEs, Higher Education and Research Organisations. The Task Force can help individual countries to adopt IC Reporting guidelines and facilitate mutual learning between Member States on prototyping experiments. A Task Force would ensure that momentum is maintained and further ambitions for IC Reporting are being developed towards proliferation and convergence of IC Reporting guidelines. Its composition should be made up not only of experts, but especially of members of policy-making bodies (from both European and national level), research institutions, statistical offices - including Eurostat, OECD, UNIDO and other relevant stakeholders (employers' & employee's representatives, professional associations, investors, financial analysts, accounting standard setters, etc). In particular, in order to ensure a consistency in the approach, the Task Force should draw on the resources of a number of internal Commission Services (not only DG Research), as well as representatives of (and not only experts from) relevant competent bodies and external stakeholders. In Germany a similar and very successful Task Force has been in place and it has recently been given funding for another two years.

Member States could mandate the European Commission to play a key role in the organisation of the Task Force. Such a key role would be to:

- · facilitate the participation of all interested stakeholders;
- help finance focussed research on the measurement and disclosure of intangibles; and
- encourage the development of voluntary guidelines and reporting systems.

The Task Force should work on three work packages simultaneously (see Figure 17). Each task is further outlined below.

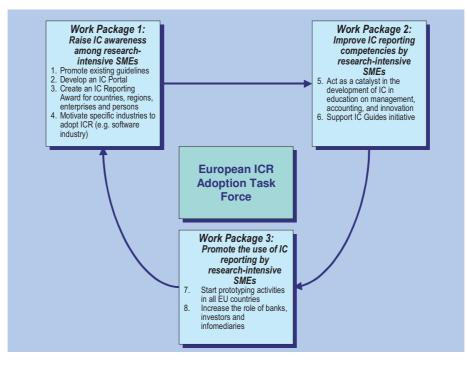


Figure 17: Work Packages of the European Adoption Task Force

5.1.1 Promote existing guidelines and increase awareness

Europe still has a lead in the development and adoption of IC Reporting, however other countries, and especially Japan and Australia, are rapidly increasing their efforts to develop, standardize and implement guidelines for IC Reporting. The existing guidelines for IC Reporting available in Europe can be used to promote and stimulate the adoption of IC Reporting by research-intensive SMEs and create quickwins. The Expert Group suggests that the Adoption Task Force actively promotes the use of these guidelines through networking activities with the appropriate business associations and that the European Commission actively promotes the use of these guidelines in its communications and in the preparation of the FP7 Workprogrammes. Actions to increase awareness among research-intensive SMEs about the importance of IC Management and Reporting should be taken in conjunction with awareness actions that follow from the 3% Action Plan (SEC[2003]489).

5.1.2 Develop an IC portal as an online Dialog Forum

The Expert Group suggests that the Task Force initiates the creation of a special web site for enterprises with an interest to prototype IC Statements on their own. It might have some similarities to the Knowledge Board portal, or similar open source sites like "Doctors dialogue" in Sweden and Finland (see www.ebc.se). The purpose is to improve IC awareness as well as to offer 'just in time' knowledge sharing of emerging IC Reporting practice. Enterprises would be able to find existing guidelines, emerging information on projects related to IC Reporting and answers to Frequently Asked Questions.

This online Knowledge Dialogue Forum could later evolve into a comparative and 'benchlearning' tool for transparent reporting on Intellectual Capital indicators. As there are several very informative, as well as well visited IC websites on Intellectual Capital – among others <u>www.intellectualcapital.nl</u> – the IC portal should focus especially on the emerging practices of the reporting of Intellectual Capital and become a basis for knowledge alliances. It should include 'IC quizzics', i.e. specially designed questions that help to refine the IC logic and IC pedagogics. It could be a 'fill in' concept that helps users to get a calculated idea of their Intellectual Capital by filling in a number of questions and that produces a basic IC Report. It should address not only managers but also other special target groups, e.g. auditors, financial analysts, policy makers and academics.

5.1.3 Create a Global IC Reporting Award

One way of stimulating the use of IC Reporting in the business community is to increase the visibility of IC Reporting by organizing an IC Report Award on a global scale, with national and regional IC Report award winners.

The Expert Group suggests that this could be organised in a similar way to the EU Contest for Young Scientists¹⁹, as follows:

• <u>Per country</u> (willing to participate) a local jury of experts (specialists involved in one way or another with Intellectual Capital – academic and business people) plus some international gurus, will judge the efforts of individuals, academic teams, companies and governmental organizations in their endeavours to create ways, systems, formulas etc. to calculate

¹⁹ http://europa.eu.int/comm/research/youngscientists/code/1-1.htm

and/or report Intellectual Capital. The local prize is both recognition and a sum of money.

The winner of each country can participate in an <u>international contest</u>. The participants must use the concept they have developed at least 3 years in a row on real life cases (companies or institutions) and the one with the best results will win the international IC Award. This could be – in addition to a sum of money – the opportunity to lecture on the experiences in business schools, congresses etc. The results will be published in well-established magazines and on the IC Portal.

This kind of effort will encourage research for better IC calculating, measuring and reporting tools and will show to business and public institutions the value of the use of this kind of tools. The publicity about it will close the loop and will spread the understanding of IC in a broader community.

5.1.4 Motivate specific industries

The Adoption Task Force can motivate specific "intangibility industries" such as the software industry through consultation and networking activities to use IC Reporting. Included in those consultations should be developers and vendors of Enterprise Resource Planning (ERP) software, like SAP, to convince them to develop software that can help research-intensive SMEs to generate IC Statements. These front-runners can be used as leverage to stimulate adoption.

5.1.5 Act as a catalyst in the development and inclusion of IC Management and Reporting modules in Higher Education

From a series of contacts with both business leaders and senior academics at leading universities and business schools across Europe, it is clear that there is a need for both to be encouraged to give greater emphasis to the preparation of their graduate and MBA students in the 'art' of IC Valuation and Reporting. Among the key justifications for this is the perception among business leaders that any serious attempt to build a 'knowledge based economy' will require education and training in a new set of managerial tools and skills.

Not only the students of Business, Accounting, Science and Technology but also of the Social Sciences should be 'exposed' to the roles of Knowledge Management and IC Reporting as useful internal and external 'communication and collaboration tools'. In view of the fact that most University graduates will find employment in SMEs, this should be carried out within the context of providing a general understanding, or at least familiarity, with the realities of modern business.

Studies on innovation management and on innovation policy in Europe are sometimes not close enough to the day-to-day reality of companies. The programmes do not usually take into consideration the fields of Knowledge Management and IC Analysis and Reporting. Accounting and Management scholars, those usually involved in IC Research and Reporting, are not usually involved in teaching Innovation Policy. Therefore, closer interaction and integration between these two areas, and the scholars active in them, should be encouraged (Canibano, L.; García-Ayuso, M.; Sánchez, P., 2000).

The emphasis should be on learning how to evaluate the needs of organisations and the demands of their stakeholders, rather than a mechanical ability to apply one of the existing IC Reporting models. Such learning should be in a positive environment, similar to a student's acquisition of advanced ICT skills.

This recommendation supplements the proposed actions in the 3% Action Plan (SEC[2003]489) to support EU-wide coordinated IPR and R&D awareness and training activities and to ensure that before graduating, every student – especially from science, engineering and business schools – receives basic awareness/training regarding Intellectual Property and Technology Transfer. The Adoption Task Force should oversee that Intellectual Property awareness and training activities proposed by the Commission (SEC[2003]489) be complemented with basic awareness/ training regarding IC Management and Reporting.

5.1.6 Support the IC Guides initiative

Management tools, such as IC Reporting and Quality certification, require a firm engagement on the part of the company's management to implement them in the enterprise. The first step to achieve such commitment is to acquire the necessary knowledge and skills. Although several different models for IC Reporting already exist and some offer easy forms or check lists that can be completed by company staff, the real participation of company managerial staff will only be achieved by training, mentoring and coaching of the Senior Management. The process need not be expensive or time-consuming, but rather straightforward, clear and concise; allowing managers to interpret and translate the enterprise's Intellectual Capital into a Knowledge Narrative and IC indicators. Further involvement of an important part of the personnel of the enterprise is an important second step for success.

The Expert Group suggests that the Adoption Task Force initiates the establishing of a network of business coaches ('IC Guides') that can help research intensive SMEs Higher Education and Research Organisations in implementing IC Reporting, together with governments of Member States, business and professional associations, such as EARMA.

5.1.7 Establish prototyping activities in all EU countries

The level of adoption of IC Reporting among European countries varies considerably. The widespread use of IC Reporting in countries like Denmark, Sweden and Germany is largely due to concerted efforts by their governments in the form of prototyping programs. The Expert Group suggests that these programs are continued in all EU countries, specifically aimed at research-intensive SMEs, and coordinated by the Adoption Task Force.

Elements of the policy mix in every country should include: the installation of a government supported task force to guide the local translation and adoption; the involvement of professional bodies; the initiation of pilot actions and initiatives to promote the concept of IC Reporting by means of conferences, road shows, training courses etc. In Spain, a very effective approach was taken to implement ISO 9001, through conferences, courses and finally with a grant for the final implementation within companies. This could be an example to follow in promoting IC Management and Reporting.

Countries with no tradition in IC Reporting should review the existing guidelines (see Appendix G) to identify the approach that will suit the needs and culture of their business environment and use that guideline for their prototyping activities. Countries that do have a tradition in IC Reporting should continue to develop it and increase their support for the wider proliferation of the dominant guideline.

The prototyping activities will help to propagate the use of IC Reporting and raise awareness. Experiences in Denmark have shown that government involvement helps to add credibility and trustworthiness to the initiative as well as sharing best practices among participating enterprises. It is also useful to select a public or private body that can act as a driving force behind the prototyping activities. In Denmark the Copenhagen Business School has been very instrumental in this respect.

This action can possibly be supported by the new OMC-net. OMC-NET is an initiative to support through calls for proposals initiatives undertaken by several countries and regions, involving where appropriate other stakeholders. Selected actions will:

- contribute to more effective national policies through enhanced mutual learning, peer review and identification of good practice;
- identify issues with a strong trans-national dimension, which would benefit from concerted or mutually reinforcing actions at national and EU levels;
- prepare the grounds for concerted actions that interested Member States may launch and for Community legislation or guidelines where appropriate.

5.1.8 Increase the role of investors and infomediaries

The investors' request for information is growing, especially in regard to intangibles. This increasing demand is essentially the result of the need felt by operators to try to understand the real value of an enterprise; which is only marginally based on material or financial assets. Due to this increasing demand for information, investors and infomediaries could be a decisive force in promoting the disclosure of relevant IC information. The Expert Group suggests that investors and infomediaries start to promote an extension of the degree of mandatory reporting requirements on Intellectual Capital, so as to reduce the current information asymmetry about the real company 'value drivers'.

Recently this idea was endorsed at the OECD-University of Ferrara Conference (20-22 October 2005) by the Chairman of the European Federation of Financial Analysts Societies (EFFAS). Mr. Fritz H. Rau has publicly declared that his Association is willing to look into IC Statements in order to consider its recommendation to the various national Associations of financial analysts in Europe. In particular, he said:

"Corporate valuation is a process that requires both quantitative and qualitative elements, combined with a large degree of knowledge and judgement. As such, information on Intellectual Capital plays an important role in shaping analysts' conclusions. There is a growing demand for Intellectual Capital disclosure on the corporate side. Investment professionals and their associations as users support this approach and may play an important role in defining the information needed for an effective analysis, thus raising the awareness of the importance of IC Reporting in the financial community. EFFAS supports the growing attention and commitment of its member societies towards IC Reporting, which is an issue of the greatest importance for investment professionals.";

Furthermore, the IASB has just issued a draft discussion paper on "Management Commentary" (comments due by April 2006), where it is envisaged that companies have to produce a focussed disclosure on key resources, risks, relationships, and the enterprise's strategy, showing also performance measures and indicators. It is understood that much of this information should address basic company intangibles. Therefore, the trend seems to be pointing to the direction that eventually information on Intellectual Capital should be made mandatory to some extent.

In addition to the extension of mandatory requirements in this field, voluntary reporting and disclosure of Intellectual Capital, with all of its upsides (transparency) and downsides (heterogeneity), should also be encouraged by investors and

infomediaries. In this respect, a certain degree of tension should be induced between users and producers of IC Statements, so as to favour the development of the quality of such disclosures. Progress in IC disclosure may only be achieved by clearly aligning the interests of the company, which is asked to provide a higher quantity of better quality information to the outside world (with the associated costs), and the analyst, who will use this information within his valorisation framework.

The virtuous circle that we hope to see is one whereby the enterprise first of all becomes used to managing and measuring its intangible value drivers; it subsequently raises its visibility by reporting such drivers to the market, thereby triggering a greater valuation in respect of competitors. In turn this will reduce the cost incurred by the enterprise to access capital, encouraging and justifying further efforts in terms of communication of, and transparency in, Intellectual Capital.

The IC information may play an important role in shaping the analyst's judgment, for instance: knowing the quality, the seniority and output of an SMEs R&D personnel may lend credibility to the forecasts of new products that, in turn, become revenue forecasts. Knowing the historical trend of an enterprise's customer satisfaction levels may help analysts to improve the quality of the forecast of future retention rates and, again, revenue forecasts. Moreover, IC Reporting may enhance the visibility of an enterprise's business plan; this in turn would help an investor to make a better assessment of its prospects and therefore apply a more appropriate cost of capital in the valuation process.

Therefore, the Adoption Task Force can initiate the process of reaching an agreement with investors and analysts about the IC information needed to determine, and to assess, the enterprise's performance. This information should be consistent with, and complementary to, that of the financial reporting imposed by accounting standards. The Adoption Task Force, supported by the Commission, can play a catalyst role through networking activities with the risk capital markets, secondary markets, and debt markets. Professional associations may help to develop a higher awareness on IC Reporting issues. For instance, the Italian Financial Analysts Association (AIAF) is paying a lot of attention to these issues within the Italian investment community and has made concrete proposals. Trade associations might do the same. However, we believe that this process should mainly be developed on the corporate side and in this Associations such as EIRMA could play a valuable role.

In this perspective, it is important that investors and infomediaries manifest their preferences and develop models and proposals on IC Reporting. The AIAF model for evaluating company communication on intangibles provides an interesting example (AIAF, 2002, see Appendix H). Another example in a similar vein is the model put forward by the Norwegian Association of Financial Analysts.

5.2 Produce a practical guide on IC Reporting

Extensive literature has been published on the subject of IC Reporting. For most research-intensive SMEs it will be difficult to see the wood from the trees. The Expert Group suggests that the European Commission produces two brochures containing practical guidance on how to engage in IC Reporting. One brochure should be directed at research-intensive SMEs and the other at investors. Both brochures could be used by Member States as a basis for their own promotional activities.

5.3 Use IC Reporting as an important criteria for public support for research-intensive SMEs

Public funds are an important source for financing R&D and innovation by SMEs, especially for young entrepreneurs, start-ups, spin-offs and high-tech SMEs. On average, about 20% of European SMEs use public financial support measures to fund (at least partially) their R&D and innovation activities, whereas this number is higher (about 30%) in the group of innovating SMEs²⁰.

In the last century research, innovation and technology policy implemented a large number of direct and indirect financial support measures for SMEs at the national and European level. Research promotion funds are established in every European country. Amongst others, the support is given by providing direct financial grants, providing loan and equity guarantee schemes, interest subsidy and non-refundable aid on capital or by refunding employees training expenses.

A look at the current process on the allocation of these financial resources for enterprises reveals that SMEs usually have to disclose financial accounts and a plan for the project when they apply for financial support. In general, the decisions are strongly based on technical criteria (technical risk, advancement of idea, etc.), which is often also reflected by the composition of the experts and panels who evaluate the proposals. Market-related, organisational and strategic criteria play a role, but are to some extent secondary and information about Intellectual Capital is not given in a structured and systematic way.

Yet, information about Intellectual Capital could contribute to a better decision process with respect to allocating public research grants, as well as supporting the general diffusion of IC Management and Reporting. Through gathering data about the IC potential of SMEs, the funding agencies will receive higher quality information about the firms they support and therefore be better placed to improve their targeted research and innovation policy.

However, the additional demand for IC measures should not imply an extra bureaucratic burden when applying for research funds. A couple of easy to answer questions, such as how an enterprise is managing its Intellectual Capital, how it develops and protects its competence base, what the complementary assets are, how it is protecting its ideas and technologies (IPR) etc, could be integrated within the process. Asking these questions (on a rather informal basis) might have a positive impact by getting SMEs to start thinking more thoroughly about the subject. Thus, additional information should be based on easy to supply indicators, questions where they can tick the replies and open questions; which will set incentives to think about specific subjects and enable learning. A stronger incorporation of IC related issues in the evaluation process would thus have a big leverage effect.

²⁰ European Commission (2003): Observatory of European SMEs 2003, no.2, SME and access to finance, Luxembourg.

These additional criteria for considering IC activities by SMEs could be implemented in the evaluation process of allocating national research funds and innovation measures, but could also be implemented for European initiatives such as the Framework Programmes. European funding mechanisms and financing institutions should take the lead and act as first mover in this field. Moreover, considering criteria about Intellectual Capital might also be of interest for intermediaries such as technology rating agencies, Innovation Relay Centres, etc. who are involved in funding processes.

5.4 Apply IC Reporting as a tool for government agencies, Higher Education and Research Organisations

When it comes to encouraging IC Reporting, the Expert Group recommends that government agencies set an example by reporting their own Intellectual Capital. As is the case with a commercial organisation, all government agencies need to seek ways to become more cost-effective and efficient in the way they use the resources at their disposal and deliver their services to customers and stakeholders. IC Reports could be used to communicate:

- 1. The outcomes they are seeking in terms of Social, Technological, Environmental, Economic, Political and Legislative (STEEPL) environments;
- 2. A review of current and intended activities, associated targets and justification for intervention;
- 3. The resources at their disposal and an explanation of where their strengths & weaknesses lie;
- 4. The challenges they face and the gaps in resources & capabilities that need to be filled;
- 5. The ways in which their activities actually create value Delivery of desired outcomes;
- 6. The reasons for Metrics and Key Performance Indicators selected to track performance & influence behaviours.

For agencies whose activities directly influence public spending on R&D, or provide support for knowledge intensive SMEs, IC Reports should serve to clarify public policy and thereby justify interventions:

External:

- Highlighting incentives (grants & other schemes) aimed at delivering specific outcomes;
- Explaining the reasons for policy trade offs being made in respect of conflicting (STEEPL) priorities;
- Providing transparency and a basis for dialogue, particularly with regard to regulation and red tape.

Internal:

- Providing a basis for benchmarking performance between agencies to highlight best practice, improve efficiency, reduce mistakes and thereby maximise resources for core priorities;
- Provide a basis for staff development and learning to develop the skills and competencies needed to deliver plans for the future;

 Provide a basis for adoption of a more robust system of management information, particularly financial management to support a lean and fit public sector.

European Higher Education Institutions (HEIs) are going through a period of important transformations ('Bologna Process' and the proposed 'European Higher Education Area'). HEIs are now also worried about what has been called Universities' third mission; which includes the relationships between the university and its non-academic partners: industry, public authorities and the general public. In this new context, IC Reporting could improve both the transparency in governance and in their resource management. This could make a valuable contribution to their competitiveness and attractiveness to the most 'forward looking' students and academics of the European Higher Education System.

The Expert Group recommends that HEIs (especially universities with strong research programmes) and targeted Research Organisations (such as, but not only, the Fraunhofer, TNO, MPIs and the CSIC institutes in the fields of applied and 'nearly ready to be applied research') are encouraged to participate in the efforts to develop IC Reporting cultures & strategies. Higher Education and Research Organisations (collectively referred to as HEROs) should be assisted to see the advantages, both for their internal management and for their relations with society, of developing a more transparent culture and of adopting some of the IC Reporting techniques. Funding agencies should open lines of communication with HEROs on ways to incorporate IC Reporting requirements, but doing so only in an environment of increased support and funding and not as tool for 'cutting back' or 'budget restriction'.

Higher Education and Research Organisations outside of Austria should pay close attention to the evolution of the experience there, where public universities will be required by law to report on their targets and achievements as part of a contract linked to part of their public funding from 2006 (see Appendix C).

It is important to ensure transparency between the guidelines adopted in the three sectors: Industry, Higher Education and Research Organisations. Just as the incorporation of some IC indicators in the XBRL system (see recommendation 6) will contribute to this among the companies that implement it, it has also been proposed that an equivalent be developed for HEROs: eXtended Academic Reporting Language (XARL). DG Research could promote this by incorporating such a system in the reports required from Integrated Projects and Networks of Excellence. However, care should be taken that XARL does not end up in the separation of 'for profit' and 'not for profit' knowledge industries.

5.5 Commence further research on IC Reporting

During the years since the very first prototype on IC Reporting by Skandia in the early 1990's, considerable development has been in progress on a global scale. In this Report, major parts of the latest developments in Europe are captured. More research and prototyping are in progress in Japan, USA, Australia, and China and will impact on the policy developments in the EU.

The Expert Group suggests that further development and improvements on special aspects of IC Reporting should be initiated by the Commission:

- · IC Reporting and auditing;
- IC Reporting in the public sector;
- IC Reporting of the intangible wealth of communities, cities, regions and nations;

- IC Reporting and its connections to Financial Capital and especially Value adding;
- · IC Reporting and its linkage to Eurostat;
- · IC Reporting and forecasting of IC, also called IC mapping;
- · IC Reporting and linkage to organizational risk and liabilities;
- · IC Reporting and intelligent reward systems;
- · IC Reporting and neuroscience & brain research.

IC Reporting research has evolved from reporting on **what** intangibles to visualize (Human Capital, Relational Capital and Organizational Capital), into the **why** of IC Reporting. A process view of IC Reporting has been developed, in combination with quantitative measurement methods for Intellectual Capital to measure its effectiveness and efficiency. The next step in the research might be to develop quantitative dimensions for IC Forecasting. One such early prototyping is IC Mapping as a tool for project investment that is being developed by the Swedish Agency for Innovation System (VINNOVA). This analysing tool offers a patented pedagogical landscape of IC drivers affecting total capital growth for investment proposals and project stocks. This prototype needs however more application testing.

5.6 Set up a Standardization Steering Group for IC Reporting

The standardisation of IC Reporting is at the same time an important and delicate issue. It is important – especially in a policy perspective – because the standardisation of this reporting will help towards providing comparability and interpretability of the information on their Intellectual Capital published by private and public sector organisations. In turn, this will attribute both more credibility to the contents of such documents and transparency to the reporting entity; hence facilitating the diffusion of IC Reporting. Indeed, at a more careful look, one can observe that the lack of standardisation of these reports limits the full range of benefits an organisation can draw from publishing it.

However, standardisation is also a delicate issue, because IC Reporting is a tool that should be essentially designed around the specific features of each organisation and its activity. Therefore, the standardisation of IC Reporting cannot be too extreme. The diverse contents of IC Statements are consistent with the fact that entities operate in dissimilar sectors.

In principle, standardisation can focus on the concepts of the various intangible resources (taxonomy), the structure of the IC Reports, and the indicators composing the document. Other forms of standardisation have to do with software and information systems. Each level of standardization is described in more detail below.

Taxonomy

As to the standardisation of concepts, it is important to point out that a taxonomy of intangibles is becoming urgent so as to avoid the proliferation of words without a precise anchorage. It is also relevant to stress that this exercise would be useful in order to stimulate companies to report on R&D and other innovation related activities. In the very same way as the R&D and innovation concepts of the Frascati and Oslo Manuals on research and innovation are nurturing IC Reports, IC concepts should be taken into consideration in the R&D and innovation questionnaires that companies are accustomed to receive and fill in.

The construction of an agreed taxonomy of intangibles and IC elements would be useful, not only in order to enhance common understanding and comparison, but also to communicate information on these resources in an electronic format through the eXtensible Business Reporting Language (XBRL). This language, which derives from the XML, would use the intangibles taxonomy as a basis for the identification of a set of tags aimed to identify all the intangibles and IC elements in a univocal and internationally-shared way (see also below).

Structure of the IC Report

On this point there seems indeed to be a quite good convergence on a model of IC Report for external purposes which is generally composed of three main, diverse but related sections, i.e. Human Capital, Organisational (or Structural) Capital, and Relational (or Customer) Capital.

This model appears to be already widely adopted by companies and other organisations, and de facto it imposes itself as the form of standardised IC Reporting structure at an international level. Of course, this does not prevent organisations from searching for other IC Reporting structures that can better fit with their internal or ad hoc knowledge and management purposes.

Indicators

As to indicators, standardisation should deal with the identification of such indicators, their precise definition, and their calculation procedure.

The Expert Group believes that standardisation of the indicators composing IC Reports should be framed in a three level model (see Figure 18):

- basic set of indicators;
- sector-specific indicators;
- · organisation-specific indicators.

The standardisation effort should be especially directed at the first level, with the aim of defining a generally agreed minimal set of common indicators, which could be published by enterprises and other organisations. These indicators should be clearly identified, defined, and also described in their determination process. In other terms, this effort should delineate а few relevant indicators, which can be calculated, used and published - ideally - by all

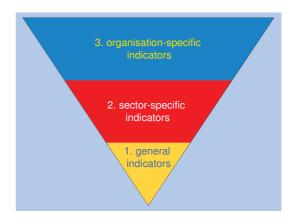


Figure 18: Different levels of indicators

organisations in a comparable way (e.g. some indicators regarding the human capital, and/or the organisational capital). The choice of these micro indicators (i.e. at the level of the individual enterprise/organisation) on intangibles should be as much as possible consistent with the knowledge and data needs of the statistical offices at the macroeconomic level for policy formulation.

The process of IC Reporting standardisation could also cope with the above defined second level. In this respect, ad hoc bodies should operate at the industry level in order to single out a few appropriate indicators according to the specific characteristics of the sector.

At the third level the Expert Group does not envisage any standardising effort, so as to leave the individual organisation free to identify, define and calculate the indicators which it reckons to be most appropriate for its particular characteristics, activities, key value drivers, and so on. In this case the Expert Group recommends, though, that each organisation discloses the definition and the determination procedure used for these specific indicators.

In a nutshell, the idea would be to encourage a standardisation to be reached through consensus, and that resembles a reverse pyramid, in the sense that at the general level the extent of the standardisation should be minimal, while at the sector level the extent of this process should be larger in order to have IC Reports that are consistent with industry characteristics. At the third level, companies and other organisations should be left to choose the most appropriate specific indicators, with a commitment, though, of revealing their definitions and calculative procedures.

Standardisation of IC Reporting is not an easy process and it will certainly require some time to even achieve it in minimal terms. The emergence of a generally agreed set of common indicators should find its roots in the best practices and experimentation of enterprises and other organisations which have started using this reporting tool.

Software & information systems

The standardisation of the software and information systems relating to the IC elements and reports is another form through which a good amount of convergence in the IC Reporting models can be quite rapidly achieved. Evidently, this is an indirect form of standardisation of IC Reporting.

The data that companies *can* collect and disclose is heavily dependent on the functionality of the information system that they use. The providers of software for management information systems and financial reporting should be encouraged to create products, applications and systems which can collect data on the full spectrum of company intangibles, and which can structure and disclose this data in a potentially comparable, if not standardised, way. This calls for an agreement to be reached among the main software and information systems producers about a minimum level of standardisation in this area.

In this perspective, a particular evolution which is strongly envisaged by the Expert Group – and that has already been mentioned – is the rapid construction of a taxonomy of intangibles that can be employed for the electronic exchange of financial and non-financial information on intangibles through XBRL. The set of identifying XBRL tags could be easily incorporated into any of the existing software and information systems due to the interoperability feature of this electronic language.

Steering Group

Another delicate issue in this subject area is that of which actors should be in charge of this IC Reporting standardisation process. The Expert Group believes that this effort should be carried out primarily by the organisations that represent the different stakeholders as well as the users of IC Reports (employers, banks, accounting firms, managers, stock exchange agencies, trade unions and alike).

Another important element to consider is that to reach the above convergence, it is also necessary that scholars from the accounting and management fields work hand in hand with scholars from innovation and research studies in whatever institutions may be created to stimulate IC Reporting though standardisation. On a similar vein, as pointed out by a 2003 study on the measurement of intangible assets prepared for the European Commission (Zambon, 2003), and in order to ensure consistency in the standardisation approach, the Expert Group believes that this effort should be centred around a dedicated international Steering Group made up of representatives of (and not only experts from) relevant competent bodies and external stakeholders. The European Commission could act as a catalyser of this exercise, favouring the presence of the appropriate organisations. A related aspect is to decide whether this proposed Steering Group should also be enlarged to encompass representatives from institutions and bodies of non-European countries (e.g., Japan, USA and OECD).

More in detail, one of the main aims of this Steering Group would be to develop a more comprehensive series of microeconomic indicators of economic performance, so as to, in the longer term, set standards for reporting on intangibles by enterprises. As pointed out above, its composition should be made up not only of experts, but especially of representatives of policy-making bodies (from both the European and national levels), research institutions, statistical offices and other relevant stakeholders (employers' representatives, investors, financial analysts, accounting standard setters, etc.).

The Steering Group should also:

- develop consistent rules or guidelines for assigning value to some nontraded assets (e.g. reputational or social capital);
- research on how intangible and tangible assets interact to create company and social value;
- favour further experimentation in the field by companies and public sector bodies; and
- collect information on company and social intangibles, supplied by the various stakeholders, using harmonised criteria and on a European basis, in order to set up a specific and unitary database working on a networked architecture.

The Steering Group should operate through the dialogue by inviting the different national and stakeholder groups to also express their interests and proposals in public hearings. In particular, as aforementioned, a useful move would be to involve software and information systems producers from the outset so as to ensure that the standardisation potential created could be translated into full operational action.

The Expert Group wishes to stress the importance of addressing a certain amount of the standardisation activity on the calculation/determination process of the identified IC indicators; since this will help the development and the consolidation of today's much needed IC Reporting audit/attestation practices and procedures.

The Steering Group proposed here would not start from scratch. As pointed out above, even though we still lack a standardised content of IC Reports, there is indeed a convergence on the general model of IC Report for external purposes, which is made up of three different but related sections, i.e. Human Capital, Organisational Capital, and Relational Capital. Moreover, there are a certain number of Guidelines for the preparation of IC Reports (see Appendix G) that can serve the Steering Group as a useful starting point for the standardisation process here addressed.

The Eliop case study (see Appendix H) shows how important the standardization process can be for some companies.

XBRL standards for Intellectual Capital

The eXtensible Business Reporting Language is a well-known electronic language for the communication of business and financial data. It is an open standard, free of licence fees, already implemented in a number of countries. The idea behind the system is that, instead of treating business information as a block of text, the language provides an identifying tag for each individual item of data, which is computer readable. Computers can thus treat XBRL data "intelligently". They can recognize the information in a XBRL document, select, analyse, store and exchange it with other computers and present it in a variety of ways. Not only does the system increase the speed of data handling, but also it reduces the chance of error and permits the checking of information.

XBRL potential beneficiaries are all those who collect or use business data and those who produce it, such as policy makers in general, regulators, economic agencies, stock exchanges, financial information companies, researchers, accountants, auditors, managers, financial analysts, investors and creditors and last but not least the information technology industry.

The different governing bodies within the organization have among their objectives that of developing taxonomies, which are the dictionaries that the language uses. They are the categorisation schemes that define the specific tags for individual items of data. Having in mind that different countries have different accounting regulations and that different industries, or even companies, may have specific accounting requirements, there may be specific taxonomies to cover specific business reporting needs.

A long list of intangibles is already included in the latest published taxonomy (last version January 2005), but it includes only the Intangible Assets accepted as such by the IASB. Nothing has been done so far about the rest of the IC items.

Having in mind the potential benefits resulting from an XBRL taxonomy of some IC items, the Expert Group suggest that the Standardization Steering Group works with the XBRL system Governing Bodies with the aim of developing a prototype for IC items. Two immediate candidates to be part of the taxonomy would be R&D expenses and Innovative expenses. They would both be based on the glossary of this Report and therefore on the OECD definitions. Thus, they would tackle concepts with which companies are already familiar when filling the questionnaires for the R&D and the Innovation Surveys. The definitions adopted would be independent from the national accounting regulations and therefore would provide world wide comparable figures, which would therefore be useful for developing and monitoring R&D and innovation policies.

5.7 Encourage the Banks to develop new forms of finance

Banks should be encouraged to develop new forms of finance which better meet the needs of Research Intensive SME's. By its very nature, bank lending is only suitable to propositions, which carry very low risk. This is because the bank only has its lending margin, over and above the cost of funds (costs associated with attracting deposits - interest payments etc. – in other words its net interest income), to cover the costs of appraising and monitoring loans, covering losses arising from bad debts and providing an acceptable return to shareholders.

Notwithstanding the level of risk that banks are willing to accept with regard to lending, the majority of research-intensive SMEs see banks as their primary source of funds. (It should also be noted that some banks also provide equity, sometimes packaged with lending, sometimes as a distinctive business area).

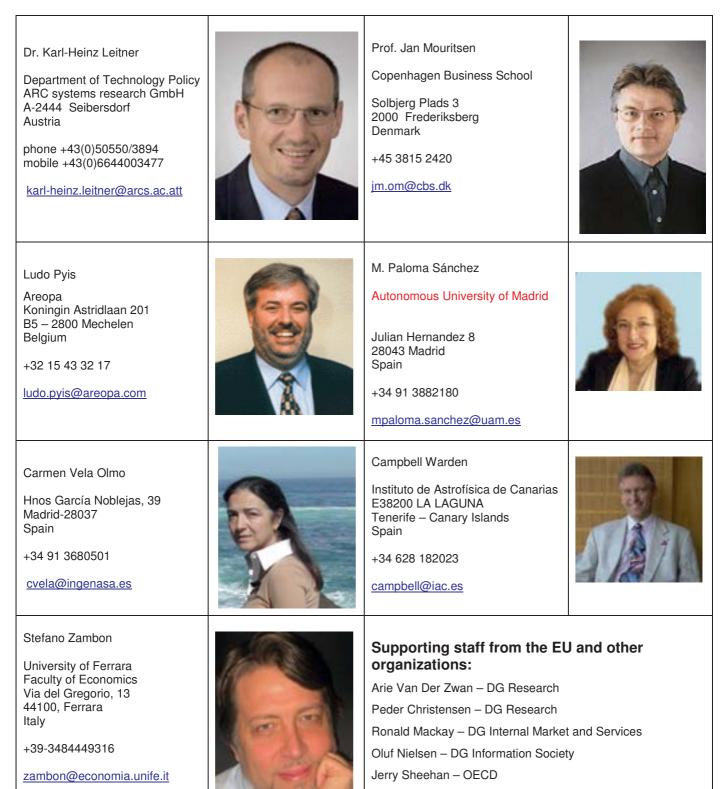
How to channel more funds to research-intensive SMEs could comprise:

- Support schemes. There is an extensive array of support schemes in and outside the EU. Extensive benchmarking of these support schemes has been implemented. These benchmarking exercises should be reviewed and the more interesting schemes should be suggested to EU member countries and regions. Presenting IC to the administrations that implement support schemes could help.
- New forms of finance, which might include: high interest loans partly covering the higher risk; loans with higher up front fees which enable more detailed appraisal of lending propositions or low interest lending with some way of sharing in value created should the venture succeed; taking an equity stake or being provided with an equity option would sometimes better align the interests of the bank with those of the entrepreneur but this also means that (1) the banks would have to take account of more strategic and operational issues than they are used to doing and (2) the entrepreneur would relinquish some of its autonomy.
- Increased awareness of Banks to the importance of IC.
- Encouragement of the commercial banking sector to partner with EIB in making its Structured Finance Facility also accessible to SME's through financial intermediaries.

Why should Banks act? Lending by Banks based on small margins over cost of funds does not allow the Banks to provide support for any but the least risky needs of research intensive SME's. In addition, there are examples of good practice of innovative lending amongst the banks and these need to be identified highlighted and disseminated. Encouraging banks to focus on IC will help the banks to better align what the do to assist wealth creation amongst research intensive SME's. It will also send a powerful message to research intensive SME's who are seeking support from banks, by requiring a credible plan for value creation through which the importance and relevance of IC is properly explained.

Appendix A. High Level Expert Group

Name expert and contact details	Photo	Name expert and contact details	Photo
Chairman Tim Hoad Director IntangAbility Ltd 76 Wolsey Road East Molesey Surrey KT8 9EW United Kingdom +44 208 979 6510 <u>tim@intangability.com</u>		Rapporteur Prof. Dr. Daniel G. Andriessen Professor of IC INHOLLAND University of professional education Wildenborch 6 1112 XB Diemen The Netherlands +31 20 49512719 daan.andriessen@inholland.nl	
Prof. Leif Edvinsson University of Lund/UNIC Sormenvagen 60, S-186 92 Vallentuna Sweden +46 70 592 50 78 3 <u>leif.edvinsson@unic.net</u>		Assistant to the Rapporteur Jacob Z. Ben-Simchon, Valkenburgerstraat 40-C 1011 LZ Amsterdam The Netherlands Private: + 31 20 488 7539 Mobile: + 31 6 24 925 033 amster@xs4all.nl	
Ahmed Bounfour Associate Professor Research Programme on Intangibles University of Marne La Vallée 5, Bd Descartes 77454 Champs-sur-Marne Cedex France +33 6 07 60 50 74 <u>a.bounfour@wanadoo.fr</u>		Viktória Bodnár, PhD Fovám tér 8., 1093 Budapest Hungary +36-1-4825377 <u>viktoria.bodnar@uni- corvinus.hu</u> <u>viktoria.bodnar@ifua.hu</u>	
Mart Kivikas WissenskapitalGmbH Lohbeet 18, D-91097 Oberreichenbach Germany +49 9104 826 331 <u>mart.kivikas@wissenskapital.info</u>		Prof. Günter Koch execupery @ TechGate Donau-City 1 A-1220 Wien, Austria <u>www.execupery.com</u> Tel. +43-699-19412152 (office) Mob. +43-676-4087645 (priv.) Fax +43-1-9412152 e-mail: <u>koch@execupery.com</u>	



Jean-Jacques Mertens – European Investment Bank

118

Appendix B. Names of Guests of Workshops June 2005

- Dr. Adrian Curaj
- · Dr. Frank Heemskerk
- · Dr. Bo Heiden
- · Mr. Helmut Mader
- · Mr. Guido Pfeifer
- Mr. Amiram Porath
- Mr. Grégoire Postel-Vinay
- · Mr. Olivier Protard
- · Mr. Franz Reinisch
- Mr. Stephen Riediger
- · Dr. Hanno Roberts
- Mrs. Karen De Ruijter
- · Prof. Lars Terenius
- · Mrs. Asta Thorleifsdottir
- · Mr. Giampaolo Trasi
- Mr. Peter Wright

Appendix C. Austrian Universities Act 2002

Austrian Universities Act 2002

Sub-chapter 2

Finance, performance agreement and quality assurance

Federal funding

12. (1) The universities shall be funded by the Federal Government, having regard to its financial resources, the requirements imposed by it on the universities and the performance of their duties.

(2) Pursuant to section 13, the Minister shall, not later than the end of the second year of each performance agreement period, establish a global amount for university funding in the next performance agreement period in consultation with the Minister of Finance, and shall reach agreement thereto in accordance with section 45 Federal Budget Act, BGBI. No. 213/1986.

(3) This amount shall, in accordance with the arrangements set out in subsection 2, be increased by that of the universities' expenditure incurred as a result of general salary increases payable in individual years of the current performance agreement period to federal employees present at universities on the day before the entry of this Act into full effect, inasfar as such staff are employed by universities or the Federal Government, or assigned to universities under special contracts or training contracts with the Federal Government during the periods in question. Such increases may not exceed the percentage by which the Federal Government's budgeted personnel expenses exceed the budget for the previous calendar year.

(4) The increase under subsection 3 shall be limited to the amount that would be required if the university personnel subject to this provision still had employment, training or special contracts with the Federal Government.

(5) The Minister may retain up to one percent of the annual budget under subsections 2 and 3 for special funding requirements in respect of supplementary performance agreements under section 13.

(6) The overall budget under subsections 2 and 3 shall be subdivided into a component devoted to the basic budget under section 13 and a component for the formula-based budgets under subsection 8.

(7) Each university shall receive a global budget, established in advance for the threeyear period. This shall consist of its basic budget and formula-based budget. The universities shall be free, within the limits of their duties and the performance agreements, to dispose of their global budgets as they see fit. No reduction in a university's global budget may exceed two percent of the global budget established for the previous three-year period during the first year of a three-year period, four percent in the second and six percent in the third.

(8) The formula-based component shall amount to 20 percent of the global budget under subsections 2 and 3. The amounts apportioned to individual universities shall be calculated in accordance with qualitative and quantitative indicators. The latter shall relate to teaching, research, the advancement and appreciation of the arts, and social goals.

(9) The Minister shall, by order, in consultation with the Minister of Finance, and after consultation of the universities, establish the performance indicators under subsection 8 and the method of calculation of the formula-based budgets by 31 December 2005.

(10) The universities shall report their receipts from third-party funds and investment income. These shall remain at the disposal of the universities and shall not reduce state allocations.

(11) Resources shall be allocated monthly, on a pro rata basis. Universities' monthly allocations may, within the limits of the global budgets available to them, be adapted to their requirements.

Performance agreement

13. (1) Performance agreements are contracts in public law. They shall be concluded by the several universities and the Federal Government, within the limits of the law, for periods of three years.

(2) Performance agreements shall, in particular, contain:

1. the services to be provided by the university in question, which shall, in accordance with the objectives, principles and duties of such university, cover the following areas:

(a) strategic objectives, academic priorities, and university and human resources development:

The long-term objectives and those to be attained within the term of the performance agreement shall be specified. The university shall set out its special priorities and strengths, and the resources allocated to the attainment of the objectives derived therefrom. It shall also state which human resources development measures and incentives are required in order to attain the objectives, and what contributions the university's members are to make thereto.

- (b) research, and the advancement and appreciation of the arts: The university shall, in particular, disclose its planned research projects and programmes, and those to be continued during the period in question, as well as its projects for the advancement and appreciation of the arts.
- (c) study programmes and continuing education: The information on degree programmes and continuing education activities shall be supported by appropriate statistics relating to quantitative trends in these areas and by the results of

analysis of student course evaluations, broken down by degree programmes. The university shall set out its plans for its degree and continuing education programmes, and for the training of particularly able doctoral and postgraduate students on this basis, and shall specify any changes in the organisation of teaching and study aimed at aligning it to the target competency profiles of students and research staff.

- (d) social goals: The universities shall formulate their contribution to social progress. This includes measures to increase the proportion of senior positions held by women, courses for working students, the expansion of the socially relevant areas of cultural and research programmes, and knowledge and technology transfers.
- (e) increased internationalism and mobility: Activities and projects in this area relate, in particular, to multi-year international co-operation agreements with other universities, research and cultural institutions, to joint degree programmes and exchange programmes for students, academic and art staff, and to increasing the proportion of foreign undergraduates and postgraduates in the student body.
- (f) inter-university co-operation: The universities shall give an account of their efforts to promote the common use of organisational units and services with other universities. This shall include information on the areas, extent and effects of cooperation with other Austrian universities.

2. Commitments made by the Federal Government: allocation of the basic budget, taking into account the criteria therefor,

3. the content, extent and scope of the objectives and the timing of goal attainment;

4. the division of the basic budget into allocations for given budget years;

- 5. action in the event of non-fulfilment of performance agreements;
- 6. reporting and accounting.

(3) Performance agreements may be amended in the event of significant changes in the circumstances on which they are based.

(4) The basic budget shall represent the basic funding determined in the light of the performance agreement. The following categories shall form the basis for the negotiations and shall be the key parameters for calculation of the basic budget:

- a) needs;
- b) demand;
- c) performance;
- d) social goals. These four criteria shall be specified in detail in the performance agreements, having regard to sections 2 and 3.

(5) Universities shall submit performance reports based on the performance agreements to the Minister by 30 April of each year. After the second budget year performance reports shall, further, contain forecasts of the performance outcomes and the financial situation of the respective university in the third year.

(6) Each university shall submit an intellectual capital report for the past calendar year to the Minister, by way of the university council, by 30 April of each year. This shall, as a minimum, present in itemised form:

1. the university's activities, social goals and self-imposed objectives and strategies;

2. its intellectual capital, broken down into human, structural and relationship capital;

3. the processes set out in the performance agreement, including their outputs and impacts.

The Minister shall, by order, issue regulations for the structure and design of intellectual capital reports.

(7) Universities shall submit drafts for their next performance agreements to the Minister by 30 April of the third year of the term of current performance agreements. The Minister shall respond to such drafts by 31 August. Negotiations on performance agreements shall be concluded by 31 December.

(8) In the event that a performance agreement is not concluded on time, the Minister and the senate of the university in question shall each appoint an appropriately qualified person to an arbitration commission. These two members shall appoint a third without delay. If agreement on the third member is not reached within four weeks then the President of the Austrian Academy of Sciences shall nominate such member. The arbitration commission shall seek to arrive at a performance agreement within six weeks of the appointment of the third member.

(9) If agreement on a performance agreement is not reached within this six-week period the university concerned shall receive basic budgets representing 98 percent of its funding in the first, second and third year of the previous performance agreement until such time as a new agreement is concluded.

Evaluation and quality assurance

14. (1) The universities shall develop their own quality management systems in order to assure quality and the attainment of their performance objectives.

(2) The subject of an evaluation is the university's duties and the entire spectrum of its services.

(3) Evaluations shall be conducted in accordance with subject based international evaluation standards. The areas of university services to be evaluated shall, in the case of evaluations relating to single universities, be established by the respective performance agreement.

(4) The universities shall carry out internal evaluations on an ongoing basis, in accordance with their statutes.

(5) External evaluations shall take place:

- 1. at the instigation of the university council or rectorate of the university in question or the Minister where they relate to individual universities;
- 2. at the instigation of the university councils or rectorates of the universities in question or the Minister where more than one university is concerned.

(6) The universities concerned and their governing bodies shall be obliged to provide the necessary data and information for evaluations, and to co-operate.

(7) The performance of university professors, lecturers, and other research, art and teaching staff shall be regularly evaluated, at least once every five years. The detailed arrangements shall be established by university statutes.

(8) The consequences of all evaluations shall be for the decision of the governing bodies of the universities. Performance agreements shall include arrangements for student evaluation of teaching.

(9) The cost of evaluations ordered by the Minister shall be borne by the Federal Government.

Appendix D. Glossary of Terms

Term	Definition	Source
Balanced Scorecard (BSC)	A measurement system that balances financial value and non-financial value. A balanced scorecard is typically divided into a number, usually between three and six, of focus areas that have been identified as critical for the company. The focus areas are populated with indicators that are measured. Suitable for communication around, and visualization of, value creation. The term was coined by Robert S. Kaplan and David P. Norton.	Edvinsson, L., Richtner, A. (1999) "Words of value- giving words to IC", Skandia.
Benchmarking	A continuous process of measuring and comparing products, services and processes with those that are "best-in-class"; leads to "best practice".	Edvinsson, L., Richtner, A. (1999) "Words of value- giving words to IC", Skandia.
Best practice	What has generated best outcome in the past	Edvinsson, L., Richtner, A. (1999) "Words of value- giving words to IC", Skandia.
Complementary assets	Anything that is valuable in getting an enterprise's products, processes and services to the marketplace, both what exists at the present and what is planned for the future e.g. fruits of innovation including scientific and technological research. There are three types of complementary assets: <u>Generic Assets</u> : General-purpose assets that need not be tailored to the innovation in question <u>Specialised assets</u> : Assets with unilateral dependence <u>Co specialised assets</u> : Assets with bilateral dependence	Teece, D. (2000), Managing Intellectual Capital, Oxford University Press. Oxford
Customer capital	The value of customer base, customer relationships and customer potential. Component of structural capital.	Edvinsson, L., Richtner, A. (1999) "Words of value- giving words to IC", Skandia.
Explicit knowledge	Explicit knowledge is formal and systematic and can be easily communicated and shared, in product specifications, scientific formulas or computer programs (Nonaka). Explicit knowledge is articulated knowledge – the words we speak, the books we read, the reports we write, the data we compile (Hubert Saint-Onge).	Edvinsson, L., Richtner, A. (1999) "Words of value- giving words to IC", Skandia
Hidden value	Value that is not shown in the balance sheet but still contributes to the organization's value creation, for example knowledge. Equivalent to IC. Value not included in market capitalization but inherent in the company's intellectual assets; Intellectual (capital) potential (Leif Edvinsson).	Edvinsson, L., Richtner, A. (1999) "Words of value- giving words to IC", Skandia

Human capital	The accumulated value of investments in employee training, competence, and future. The term focuses on the value of what the individual can produce; human capital thus encompasses individual value in an economic sense (Gary S. Becker). Can be described as the employees' competence, relationship ability and values. Work on human capital often focuses on transforming individual into collective competence and more enduring organizational capital.	Edvinsson, L., Richtner, A. (1999) "Words of value- giving words to IC", Skandia
Indicator	A measurement that visualizes a certain aspect of the organization that has been identified having an impact as a key success factor. Indicators are not to be mixed up with objectives, since indicators have the purpose of indicating a certain development and not to describe a target value.	Edvinsson, L., Richtner, A. (1999) "Words of value- giving words to IC", Skandia
Infomediaries	Middlemen between investors and investees who broker information on investment opportunities	n.a.
Innovation	An innovation is the implementation of a new (for the enterprise, the industry or the world) solution aiming at enhancing its competitive position, its performance, or its know-how. An innovation may be technological or organisational. A technological product (good or service) or process innovation comprises implemented technologically new products and processes and significant technological improvements in any of them. An organizational innovation includes the introduction of significantly changed organisational structures, the implementation of advanced management techniques and the implementation of new or substantially changed corporate strategic orientations.	Based on: OECD/European Commission - Eurostat (1997, 2nd edition) "Proposed guidelines for collecting and interpreting technological innovation data – Oslo Manual, The Measurement of Scientific and Technical Activities." OECD Publications, Paris, France.
Intangible Assets	An identifiable non-monetary asset without physical substance held for use in the production or supply of goods or services, for rental to others, or for administrative purposes.	Based on: International Accounting Standards Committee, 1998, IAS 38 intangible assets. p. 984
Intellectual capital	Intellectual capital is the combination of the human, organizational and relational resources and activities of an organization. It includes the knowledge, skills, experiences and abilities of the employees; the R&D activities, the organizational routines, procedures, systems, databases and intellectual property rights of the company; and all resources linked to the external relationships of the firm, with customers, suppliers, R&D partners, etc. This combination of intangible resources and activities allows an organisation to transform a bundle of material, financial and human resources in a system capable of creating stakeholder value. Intangibles to become part of the intellectual capital of an organisation have to be durably and effectively internalised and/or appropriated by this organisation.	Elaboration from MERITUM (2002), Guidelines for managing and reporting on intangibles (IC Report), Airtel-Vodafone Foundation, Madrid, and Zambon (2000), The strategic connotations of knowledge and intellectual capital: the new drivers of the internal and external company value, presentation delivered at the Business International Conference on "The value of intangible assets", Milan, March
IC Reporting	IC Reporting is the process of creating a story that shows how an enterprise creates value for its customers by using its Intellectual Capital. This involves identifying, measuring, and reporting Intellectual Capital, and constructing a coherent presentation of how the enterprise uses its knowledge resources.	

		1
IC Statement	 An IC Statement is a report on the Intellectual Capital of the enterprise that combines numbers with narratives and visualizations, that can have two functions: complement financial management information (internal management function); complement the financial statement (external reporting function). 	
Intellectual property	Intellectual assets that qualify for legal or commercial protection i.e. patents, trademarks, copyrights, and trade secrets.	Edvinsson, L., Richtner, A. (1999) "Words of value- giving words to IC", Skandia
Intellectual property rights	Protection of intellectual assets such as patents and trademarks.	Edvinsson, L., Richtner, A. (1999) "Words of value- giving words to IC", Skandia
Investors	Public or private organizations and private individuals who invest in new or existing ventures in order to achieve a positive financial outcome	n.a.
Knowledge	Information that has value in the interaction with human capital. The ability people have to use information to solve complex problems and adapt to change. The individual ability to master the unknown. The ability to act (Karl-Erik Sveiby). Knowledge can be classified as explicit or tacit (Nonaka).	Edvinsson, L., Richtner, A. (1999) "Words of value- giving words to IC", Skandia
Knowledge economy	An economy in which knowledge is the most important input factor. The new economic theory for the knowledge economy is – in contrast to the conventional economic theory – developed in and for the knowledge era. It is especially characterized by the law of increasing returns (W. Brian Arthur and Paul Romer).	Edvinsson, L., Richtner, A. (1999) "Words of value- giving words to IC", Skandia
Knowledge innovation SM	Creation, evolution, exchange and application of new ideas into marketable goods and services, leading to success of an enterprise, the vitality of a nation's economy and the advancement of society (service mark owned by Debra M. Amidon, Entovation International).	Edvinsson, L., Richtner, A. (1999) "Words of value- giving words to IC", Skandia
Knowledge Management (KM)	Knowledge management includes managing information (explicit/recorded knowledge); managing processes (embedded knowledge); managing people (tacit knowledge); managing innovation (knowledge conversion); and managing assets (IC) (David Skyrme, Nick Willard).	Edvinsson, L., Richtner, A. (1999) "Words of value- giving words to IC", Skandia
Organizational capital	Systematized and packaged knowledge, plus systems for leveraging the company's innovative strength and value-creating organizational capability.	Edvinsson, L., Richtner, A. (1999) "Words of value- giving words to IC", Skandia
Policy Makers	Civil servants on European, country, region or local level involved with the stimulation of the European knowledge economy	n.a.
Research & Development	Research and development (R&D) comprise creative work undertaken on a systematic basis in order to increase the stock of knowledge, including knowledge of man, culture and society, and the use of this stock of knowledge to devise new products or services.	OECD (2002, 6th edition) "Frascati Manual 2002; Proposed Standard Practice for Surveys on Research and Experimental Development." OECD Publications, Paris, France.

Research/innovative intensive SME	 High tech SMEs including start-ups. For these SMEs R&D is a core activity. Medium and Low tech SMEs. These SMEs perform R&D or outsource R&D but it is not a core activity. Innovative SMEs who do not perform R&D but who are innovative. 	TERSTI (2003), Third European Report on Science & Technology Indicators 2003, DG Research, European Commission.
SMEs ²¹	 Small and medium sized enterprises are enterprises that have between 10 and 249 occupied persons, a turnover of maximum 50 million EURO and a balance-sheet total of maximum 43 million. SMEs can be divided into: Medium-sized enterprises- Medium-sized enterprises have between 50 and 249 occupied persons. The turnover threshold is 50 million and the threshold for the balance-sheet total is 43 million. Small enterprises - Small enterprises have between 10 and 49 occupied persons. The turnover threshold and the balance-sheet total is 10 million. 	Commission Recommendation - 2003/361/EC
Structural capital	Customer capital and organizational capital. What is left in the company, when the human capital, the employees, have gone home. The result/value of past IC transformation efficiency/performance. The potential for future Intellectual Capital and financial value creation. The tool(s)/vehicles for human capital relationship value creation: Consists of value-creating and non value creating (value-consuming) components. The sum of intangible assets and intangible liabilities (Leif Edvinsson).	Edvinsson, L., Richtner, A. (1999) "Words of value- giving words to IC", Skandia
Tacit knowledge	Tacit knowledge is highly personal and hard to formalize and communicate. Tacit knowledge consists of know-how and mental models, beliefs and perspectives (Ikujiro Nonaka).	Edvinsson, L., Richtner, A. (1999) "Words of value- giving words to IC", Skandia
Tangible asset	A physical or monetary asset. Often associated with the financial focus area.	Edvinsson, L., Richtner, A. (1999) "Words of value- giving words to IC", Skandia
Value	A measure of people's appreciation of some phenomenon. The value of goods and services can either be measured by the amount of money or other goods or services for which they can be exchanged. Value is what someone wants and is willing to pay to get it.	Edvinsson, L., Richtner, A. (1999) "Words of value- giving words to IC", Skandia
Value creation	Refinement and transformation of human capital, customer capital and organizational capital through mutual collaboration, into financial as well as non-financial value. A direct result of how people generate and apply knowledge.	Edvinsson, L., Richtner, A. (1999) "Words of value- giving words to IC", Skandia

²¹ Please note that despite the official definition of the EC regarding SME, the definition varies in the member states.

The target group of this report is broader then official SME definition.

Appendix E. Glossary of Abbreviations and Acronyms

- **BSC** Business Scorecard
- CSIC Consejo Superior de Investigaciones Científicas.
- DG Directorate General (in the EC)
- DMSTI The Danish Ministry of Science, Technology and Innovation
- DTI Department of Trade and Industry (UK)
- EARMA European Association of Research Managers and Administrators
- EIRMA European Industrial Research Managers Association
- EC European Commission
- EIB European Investment Bank
- EIF European Investment Fund
- EU European Union
- HLEG High Level Expert Group
- HEROs Higher Education and Research Organisations
- IAS International Accounting Standards
- IC Intellectual Capital
- ICS Intellectual Capital Statement
- **IDA** Identity Assets
- IT Information Technology
- ICT Information Communication Technology
- IP Intellectual Property
- IPR Intellectual Property Rights
- **KBE** Knowledge Based Economy
- **KM** Knowledge Management
- MERITUM Measuring Intangible to Understand and Improve Innovation Management
- **MIS** Management Information System
- **OECD** Organization For Economic Co-Operation and Development
- **PRISM** Policy-Making Reporting and Measurement Intangibles Skills Development Management
- **R&D** Research and experimental development
- RTO Research Technology Organisation
- SMEs Small and Medium-sized Enterprises
- STA Scientific and technological activities
- STET Scientific and technical education and training
- TG Target Group

TPP - Technological product & Process

UNESCO - United Nations Educational, Scientific and Cultural Organization

UNIC – Universal Networking Intellectual Capital

Appendix F. Information on Intangibles by Spanish Companies

The list below summarizes the situation of the companies (mostly big companies) included in the IBEX 35 list (top quoted companies) in the Madrid Stock Exchange. Out of the 35 only 5 of them are actually providing what we would call an IC statement. Nevertheless the quality of the information provided on their intangibles by most of the whole group has improved over the last few years.

Many companies provide some information about their human, structural and relational capital, although they seldom used the term "intellectual capital" to refer to them. It must be said that many companies are obliged to provide reports on Corporate Social Responsibility or similar and it is under the umbrella of this report where they produce information on the above mentioned intangibles. However, a table with a system of indicators showing a full picture of the main intangibles of the company is missing in most of them.

R&D is, in particular, a very elusive figure. It appears on the balance sheet only in those cases where the company has been able to capitalize it, and only for the amount that fulfils certain requirements. The other R&D costs that do not fulfil such requirements must be recognised as expenses in the profit and loss account.

This means that only very expert people, and after a very detailed analysis, are able to grasp the real R&D effort made by Spanish firms. The R&D effort is a hidden data.

Name of the company	Industry	Phase	Nº of firms in each phase	Characteristics	
FCC	Construction	I			
PRISA	Cultural production - Media	I		Legal documentation provided. Annual	
TELEFONICA MOVILES	Telecomunications	I		report. Short narrative and very few indicators.	
TELEFONICA PUBLICIDAD E INFORMACION	Publicity	I	4		
ACCIONA	Construction and Real State	Ш			
ACERINOX	Metallurgy	Ш			
ALTADIS	Tobacco	Ш			
AMADEUS	Travel agency and air transport services	Ш		Legal documentation provided. Annual	
CORPORACION MAPFRE	Assurances	Ш		report. Management Report. Report on Strategy. Business units explained. More	
ENAGAS	Electrical and gas utilities	Ш		developed narrative on human resources. Some more indicators.	
NH HOTELES	Hotels	Ш			
SACYR- VALLEHERMOSO	Construction and Real State	Ш			
SOGECABLE	Telecomunications	Ш			
TELECINCO	Cultural production - Media	Ш	10		
ACS	Construction and Real State	ш		Corporate Responsibility Report or Environmental Report provided. Narrative	
BANCO POPULAR	Financial services	III		well developed. Indicators on Intellectual	
BANESTO	Financial services	III		Capital provided although not always called that way.	
GAMESA	Aircraft industry	III		that way.	

Name of the company	Industry	Phase	Nº of firms in each phase	Characteristics
IBERDROLA	Electrical and gas utilities	Ш		
IBERIA	Air transport	III		
METROVACESA	Construction and Real State Real State			
ABERTIS	Financial services			
BANCO SABADELL ENDESA	Electrical and gas utilities			
FERROVIAL	Construction and Real State	ш		
INDITEX	Clothes and leather goods	ш		
REPSOL	Oil and gas production	ш		
BSCH	Financial services	III		_
GAS NATURAL	Electrical and gas utilities	III		
INDRA	Computer services	III	16	
ARCELOR	Metallurgy	IV		
BANKINTER	Financial services	IV		Annual Report plus Social Corporate
BBVA	Financial services	IV		Responsibility Report with Section on
TELEFONICA (GRUPO)	Telecomunications	IV		Intangibles or Intellectual Capital. A well developed narrative. A system of indicators.
UNION FENOSA (GRUPO)	Electrical and gas utilities	IV	5	

* In 2003 there were 5 companies in phase I, 13 in phase II, 12 in phase III, and 5 in phase IV

Appendix G. Guidelines, Cases and Tools

1. Danish: IC Statements - The New Guideline

Description

http://www.videnskabsministeriet.dk/fsk/publ/2003/guideline_uk/guideline_uk.pdf

Publisher:

Intellectual Capital Statements - The New Guideline was funded and published by the Danish Ministry of Science, Technology and Innovation. The IC Statement, according to **The Danish Guideline**, consists of four elements, which together express the company's Knowledge Management:

- Knowledge Narrative: A narrative about the firm's ambition to create (use) value for its customers and the types of knowledge resources required to accomplish this;
- Management Challenges: The durable challenges posed by the role of knowledge resources in the firm's business model;
- Efforts: The initiatives to compose, develop and procure knowledge resources;
- Indicators: The mechanisms of monitoring the portfolio, development and effects of knowledge resources.

Case study

Case study 5: Maxon Telecom A/S

http://www.maxon.dk

Company profile: Maxon Telecom A/S is a medium sized firm that designs and develops cutting-edge mobile telephones for its Korean parent company, which then manufactures the phones. Maxon Telecom is given the basic specification for mobile phones and takes part in an active dialogue on technical specifications and designs. It provides competent sparring necessary for its Korean parent company to supply 'communication, anytime, everywhere to its customers'.

Case study background and objectives: As a competent sparring partner, Maxon Telecom must be able to compile and exploit the necessary knowledge resources. This can be achieved in many ways and the knowledge narrative that Maxon has drawn up as part of its IC Statement specifies which knowledge resources it considers necessary to create value. Highly skilled employees are particularly important because they own the ability to play with technology and make new technologies work. These employees must also be motivated to become involved in the company's business, as only then will customer needs be met. It requires an understanding of the needs of mobile phone: users, manufacturers and operators. Maxon Telecom is a development house and therefore it has to be at the cutting edge of technology; it requires knowledge of existing as well as future technologies.

Managing innovation in Maxon Telecom through its IC Statement

Maxon Telecom Denmark develops telecommunication equipment. It is an R&D unit of its Korean parent company, Maxon Telecom Ltd. The parent company employs approx. 4000 people worldwide and was, in 2001, the reference year for this case study based on its Danish subsidiary, the world's second largest manufacturer of mobile phones producing 5 million units per year. The company has production facilities in South Korea, the Philippines and Thailand, as well as development and sales departments in the USA, England, Japan, Hong Kong, Singapore, China, Greece, Australia, Spain, France and Denmark. The products are sold in more than 30 countries. Maxon Telecom Denmark is located in Aalborg, Denmark, and it employed in 2001 about 130 people, of whom 85% are development engineers. The mobile phones developed by Maxon Telecom Denmark are sold either in Maxon's own

name or under the brand name of the companies for which Maxon Telecom has developed the entire phone, or components.

Reading the content of Maxon Telecom's IC Statement

Maxon Denmark's IC Statement draws together the elements of Intellectual Capital and visualises them in a flow between narrative, challenges, efforts and numbers. This can be termed as a flow, because the statement can be read from any position because whenever an attempt is made to understand a proposition, it is necessary to consult the related elements. If we wish to understand effort, for example, we have to consult challenges and indicators. The whole of the Statement is thus a translation between narrative and numbers that takes place all the time in an attempt to see how ordinary – yet auditable numbers - can stand for innovation. It also represents innovation as a set of practices, rather than just a moralising statement about why firms should be interested in investing more in knowledge. Figure 1 shows that R&D and innovation are problematical goals because, to be practical, they have to be translated into quite different concerns which have to be explained. In Maxon this translates innovation into the five management challenges; each of which has a set of activities attached to it, and these activities can be monitored by indicators. This table translates innovation and R&D into practical activities that a firm can undertake. Suddenly R&D and innovation are understandable and manageable. The IC Statement shows how R&D and innovation works.

The indicators in Maxon Telecom's IC Statement

Indicators in an IC Statement can (just like numbers in a financial statement) be organised according to the concerns of internal management or external readers. The financial statement talks very generally about three things: the composition of assets (and liabilities), investments and cash flows, and profitability. Parallel to this, the numbers in an IC Statement reveal the composition of knowledge resources, investments in upgrading knowledge resources and effects of knowledge resources. At least these numbers can be organised according to these concerns and then, if traced over time, the development in the indicators may reflect how the firm has developed and used its Intellectual Capital; which takes the form of various knowledge resources. Figure 2 organises Maxon Telecom's indicators according to this principle. Figure 2 shows how the numbers found in Maxon Telecom's IC Statement generally refer to four types of knowledge resources: employees, customers, processes and (possibly) technology. It is possible to identify numbers that reflect on the portfolio of knowledge resources, such as the break down on employee capabilities (employees) and project organisation (processes). It is also possible to find numbers about upgrading activities, such as participation in job rotation and formal development of qualifications (employees) as well as a collection of information about customers (customers). Numbers also talk about effects, such as staff turnover, satisfaction and experience of competence (employees), customer satisfaction (customers) and process effectiveness (processes). The characterisation of these numbers in these two dimensions is carried out based solely on the number itself, rather than on its role in the larger narrative. This allows the numbers to make general statements if analysed across time in relation to managerial concerns about composition of assts, investments in assets and effects of assets. Obviously, this is no input-output model but an accounting classification which can reflect on the numbers as such, through a process where the individual number is un-tangled from the narrative and inserted into the more general language of managerial concerns. The result of this disentanglement - the interpretation - is an input to developing and furthering the knowledge narrative when re-entangled into the storyline of how knowledge works.

It is also clear from Figure 2 that Maxon has certain risks. One risk is that seemingly there is no monitoring of the composition of the customer base. Knowing that Maxon has only one customer makes this point crucial, because then Maxon's fate is dependent on the fate of its customer; which may be risky since Maxon does not have any access to its management decisions and processes.

Furthermore, Figure 2 suggests that most of the management concerns about innovation in this firm are bridged by attention to the employee category. Innovation, it appears, is realised via efforts to manage the work force. This is the primary translation that the firm has chosen so as to make sense of what innovation is and the progress that the firm makes towards innovative results. As a translation, innovation is changed a bit and given the numbers used to track it. When we know that it is primarily about people, this provides new information about the character of innovation and when we also align this with Figure 1, there is an added translation, namely that the individual person is centrally involved in the mastering of new techniques and technologies, in maintaining a team-spirit (an organisational feature), in developing new products (which is a relation to users and customers) and in fostering timeliness in the processes of the firm. Innovation is realised through all of these concerns.

IC and Innovation

Maxon shows us that innovation and R&D have to be translated into manageable concerns. Innovation and R&D are problems, rather than solutions and the IC Statement helps the firm and its partners to monitor and understand how R&D and innovation can be realised. The IC Statement helps the firm to make R&D and innovation productive ambitions; rather than ambiguous and nebulous goals.

Knowledge narrative	Management challenges	Initiatives	Indicators
	Product development	 Customer and user satisfaction surveys Market surveys 	 Number of completed and ordered satisfaction surveys Number of completed and ordered market surveys Number of customers who are satisfied, or very satisfied, with the quality of the finished product Number of ordered projects
	Service- – orientation –	 Customer satisfaction survey Owner satisfaction survey Employee opinion survey 	 Number of customers who are satisfied, or very satisfied, with:- employees, response time and service, respectively our ability to adapt to their demands the service level offered to the customers
The products make users able to communicate regardless of time and place	Team spirit	 Appraisal interviews Employee opinion survey Education in and outside the company in new technologies Tutor arrangement Employee competence development plans External management training courses (motivation) CASE training Management coaching 	 Completion rate of continuing education courses as outlined in the conclusions from the appraisal interviews Number of employees who are satisfied, or very satisfied, with completed course/educational initiatives Number of appraisal interviews held on time Employee satisfaction Employees' assessment of colleagues cooperative skills and competencies Personel turnover in percentage Number of employees who are in job rotation, promoted or expatriated respectively Number of employees who believe that they can develop both expert and human competencies in Maxon Telecom Number of employees who find their immediate superior's ability to motivate them satisfactory, or very satisfactory Number of new appointees in relation to number of tutor arrangements
	Timeliness of products	 Education in <i>Microsoft</i> projects Employee opinion survey Small project groups and allocation of project rooms Appraisal interviews Team building process 	 Number of projects completed on time Number of projects keeping the agreed project budget Number of junior project managers recruited internally Number of employees approved as project managers Number of employees who find the allocation of responsibilities between individual departments and internally in departments, satisfactory, or very satisfactory Number of employees who are satisfied with Maxon Telecom's ability to act sufficiently fast Number of project groups with less than 16 persons Number of project groups without their own project room
	Knowledge about and - competencies in existing and future technologies	 Ensure that the road map does not contain features such as SW/HW which are not supported by the road map Road map for SW and HW 	 The road map does not contain features such as software/ hardware which are not supported by the road map Participation in Cebit and Cannes Holding of coordinating working group meetings every fortnight Number of department managers/technology scouts in network with operators Number of developers in networks with other development houses

Figure 1: The structure of Maxon Telecom's Intellectual Capital Statement

ICS 2001	Effects	Activities	Resources
Employees	 Absence due to sickness Personnel turnover Number of junior project managers recruited internally Employee satisfaction Number of employees who are satisfied or very satisfied with completed course/educational initiatives Number of employees who assess that they can develop both expert and personal competencies in Maxon Telecom A/S Number of employees who find their immediate superior's ability to motivate them satisfactory Employees' assessment of colleagues' cooperative skills and competencies Number of employees who find the allocation of responsibilities between individual departments and internally in departments satisfactory or very satisfactory Number of employees who are satisfied with Maxon Telecom A/S' ability to act sufficiently fast 	 Number of appraisal interviews held Number of appraisal interviews held on time Number of educational wishes met as outlined in the conclusions from the appraisal interviews Number of employees who are in job rotation, promoted or expatriated respectively Number of new appointees who have completed tutor arrangement Participation in Cebit and Cannes technology exhibitions 	 Number of employees Number of development engineers as a percentage of the total number of employees Number of employees approved as project managers
Customers	 Number of employees who are satisfied or very satisfied with the service level offered to the customers Number of ordered projects 	 Number of completed satisfaction surveys (market surveys) Number of answers to customer surveys 	•
Process	 Number of projects completed on time Productive time in percentage 	Number of on-going projects	Number of project groups with less than 16 persons
Technology	•	Number of project groups without their own project room	•

Figure 2: Types of numbers in Maxon's Intellectual Capital Statement

Key messages:

Innovation is a big and abstract concept. An IC Statement helps to translate innovation into concrete and manageable concerns and questions. Through the network of narrative, management challenges, efforts and numbers, Maxon accounts for the relation between knowledge and innovation. Enterprises that do not seem to be involved in R&D and innovation, because they do not use those words, may use IC Reporting to uncover hidden innovative activities. A key ingredient of any IC Statement is the Knowledge Narrative, which shows how the company's Intellectual Capital contributes to value creation. It shows that the relation between innovation and wealth creation is not direct and linear, but involves a combination of activities and resources.

Tools

Tool 1: Knowledge Narrative

(Based on the Danish Guidelines)

Often enterprises do not have a clear, well documented strategy. In that case it is helpful to try to create a story of the enterprise that describes what value it wants to provide to its customers and what Intellectual Capital it needs, to do so. This story is called a Knowledge Narrative.

A Knowledge Narrative is not an ordinary strategy, which normally consists of a number of objectives that are to be achieved. It is a narrative that in addition explains how these objectives are achieved using Intellectual Capital, using words like 'because' and 'therefore'. If the enterprise has already formulated a vision, the knowledge narrative can use this as a basis, adding Intellectual Capital to it.

The narrative starts with the value the enterprise delivers to its customers. This is the benefit that the products or services generate. It continues by describing the Intellectual Capital that is needed to create

this value for the customer (see step 2). These two are put together using words like ' because' and ' therefore'.

Example of a Knowledge Narrative: Odense Customs and Tax Region

Odense Customs and Tax Region supplies reliable and systematic tax assessments to businesses. Through tax assessments, the business world experiences that all businesses are treated equally, because unfair competition is avoided. To achieve this, Odense Customs and Tax Region must have access to motivated and skilled employees, have a well developed tax issue database and have a very helpful culture. This should make it possible to share experiences gained and to add relevant competencies.

Tool 2: Identifying your Intellectual Capital by looking at your current initiatives

One way to identify the intellectual capital you have is to create an overview of existing initiatives and objectives with respect to knowledge resources. Everyday, people in your enterprise do things to optimise or make use of knowledge resources. Somebody is sent on a training course, A PC is bought. New people are hired. Dialogues with customers are started, an intranet is set up. All these actions are taken for a reason. By listing those activities you create an overview of the Intellectual Capital that apparently is important to the enterprise. The following table might help:

Intellectual Capital	Existing actions and initiatives	Existing objectives and strategies	Assessment of effect
Human capital	 To ensure the right employee portfolio? To train and upgrade employees? To promote employee satisfaction? 	 Employee mix? Training and upgrading employees? Employee satisfaction? 	 How do initiatives affect employee contribution to creating a better enterprise?
Organizational capital • Processes	 To document and rationalize business processes? To document and rationalize knowledge processes? 	 Rationalization of business processes? Rationalization of knowledge processes? 	 How do initiatives affect the benefit of the business processes? How do initiatives affect the benefit of the knowledge processes?
• Technology	 To ensure the right production technology portfolio? To upgrade existing production technology? To ensure the right knowledge infrastructure? To upgrade existing knowledge infrastructure? 	 Ensuring the right portfolio of production technologies now and in the future? Ensuring the right knowledge infrastructure now and in the future? 	 How do initiatives affect the added value of the technology? How do initiatives affect the added value of the knowledge infrastructure?
Relational capital Customers 	 To ensure the right customer portfolio? To upgrade customer relations and customer competencies? To promote customer satisfaction? 	 Customer mix? Customer relations and customer competencies? Customer satisfaction? 	 How do the initiatives contribute to creating value to users?

2. German: Wissensbilanz

Description

www.akwissensbilanz.org

Wissensbilanz –"Guideline on the preparation of an IC Statement" is a German guideline supported by the Federal Ministry of Economics and Labour. The Guideline targets SMEs, as well as other forms of organization which have a comparable structure. In particular, it targets all decision-makers in an organization, from the Managing Director via the controller and those responsible for personnel matters, to the quality management commissioner, strategy managers, knowledge managers, as well as the heads of sales and marketing. The model is drafted in six steps with four milestones.

<u>Milestone I</u> is the IC Statement in its simplest form. Three steps are needed to achieve it: The first step is to assess the initial situation relating to: the business environment and strategy, the intellectual capital, and a self-evaluation of intellectual capital. The target group of Milestone I is the management of the organization which can extract measures of improvement based on the results.

<u>Milestone II</u> targets the same group, but goes one step further in supporting the selfevaluation with indicators. In this way, self-evaluation is given further concrete form and supported using facts by means of which changes can also be measured independently of the employee's self-evaluation. The collection and assessment of indicators is at the same time a preparation for internal or external communication.

<u>Milestone III</u> provides a processed document, or a presentation of the organization's Intellectual Capital. It is adjusted towards a specific (external and/or internal) target group and describes the most important information attractively and in a structured form.

<u>Milestone IV</u> works out a full IC Statement, which is also suited for monitoring the organization's development. It integrates correlation analyses and assessments which provide information on how long it will take until measures which have been initiated ultimately lead to business success.

Case study

Case study 6: VR-Bank Südpfalz

www.vrbank-suedpfalz.de

Case study background and objectives: The company produced its first IC Statement in 2004. The first objective was to use the results to improve the internal implementation of the Balanced Scorecard. However, as the internal project group made the first prototype of the report and began to discuss its consequences, it was decided to also publish the results outside the company. The bank decided to communicate the report externally, exactly the way it was presented internally and to include the conclusion that the bank had to improve in the areas of customers, management processes, and competencies. The IC Statement was integrated in the annual report of 2004. In May 2005 the process of making a second IC Statement commenced.

Main motivations to report on Intellectual Capital:

- To make the intangibles more tangible;
- To measure and control the intangibles;
- To show and act as good practice. The Wissensbilanz supports more transparency and an open company culture;
- To have a fitness check and to analyse how the merger process affects the different branches and motivation among employees;
- To make more efficient use of the customer relations, as well as the relations between employees;

- To find out how different parts and decisions of the company have impact on the overall system;
- To improve the internal and external communication.

Model used: The bank used the German Wissensbilanz model.

Main activities undertaken to acquire, improve or monitor IC resources:

- To make the vision and the strategy more clear to the employees.
- To show how different units and activities affect one another in reaching the strategic goals. The report showed in a structured way how the organisation could become a learning organisation.
- To better communicate and visualize already decided action points (change management).
- To integrate the Wissensbilanz with the Balanced Scorecard.
- To use the Wissensbilanz as a check to assess and control operational risks.

Main results achieved:

The bank integrated the Wissensbilanz with its Balanced Scorecard. Results were used to structure a new Customers Relation Centre and to integrate the services of this Centre with the Company Client Department, following the principle of 'one bank-one face'. The results and insights were also integrated in a task force implementing a new performance based salary system. Other topics currently under discussion are:

- How can the Wissensbilanz be integrated in the credit decision process?
- Shall we start a competition in the region for customers to make Wissensbilanzen together with the bank and so to acquire new customers with a good organisational fit?
- Shall we collaborate with the local government (Landesregierung) to see if the Wissensbilanz could add relevant information to support the Basel II rating?

The results from the first Wissensbilanz are now being completed with the second one. Management appraisal systems are being based on these results and indicators are being used, also for external communication purposes. As in 2004, the bank intends to integrate the Wissensbilanz in its 2005 Annual Report, thereby committing itself to following up the action points decided in the first Wissensbilanz.

It is unique to have a bank using the Wissensbilanz not only for internal purposes but also for its core business activities of risk evaluation and credit processes.

Key messages:

This case shows that the reporting of Intellectual Capital can be combined with a Balanced Scorecard to create a very useful tool for banks, both to improve their internal management and external reporting. By implementing it themselves, VR-Bank Südpfalz has discovered the benefits of IC Reporting and is now considering integrating it in the credit rating process.

Tool 3: Are you fit for IC Reporting?

Answer the questions below to check that you are ready to initiate the IC Reporting process.

Fitness check for the preparation of an IC Statement	Yes/No (1/0)
Are many of our employees engaged in intellectually challenging tasks?	
Have we already dealt with controlling and management systems (such as Quality Management, Process Optimisation, BSC, etc.)?	
Does our management want, and support, IC Statements?	
Is our organisation willing to devote time and resources to IC statements?	
Do the employees regard IC statements as an important project?	
Can we involve employees from various areas of our enterprise in IC statements?	
Are we willing to discuss our strengths and weaknesses openly and constructively?	
Is management open to proposals and change?	
Do we recognise "soft factors" as important success factors?	
Are future topics already touched upon and broadly discussed?	
Do we have a documented, communicated business strategy?	
Result	

Tools

Tool 4: Example structure of an IC Statement:

1 Foreword – Why an IC Statement in our organisation?

2 Company description

3 Business success and challenges

4 Business and knowledge strategy

5 Our intellectual capital

6 Future perspectives and measures

7 Collection of indicators

3. Austrian: ARC IC Report

Description

www.arcs.ac.at

The ARC IC Report is a model developed by the Austrian Research Centers. The logic of this model combines goals, intellectual capital, knowledge processes and intangible results. The process of acquiring, applying and exploiting knowledge starts with the definition of specific knowledge goals, which can be derived from the corporate strategy. Knowledge goals define the areas where specific skills, structures and relationships should be built up, or increased, to ensure that the corporate strategy can be put to work. These goals shape the framework for the exploitation of the IC, which is composed of Structural, Human and Relational Capital. These intangible resources are the input for the knowledge production process, which, in turn, is manifested in the different kinds of projects or processes carried out in the organization. In the case of research-intensive organizations, the processes are noticeably different kinds of research, such as basic research, applied research, contract research projects, but also include services, teaching and etc.

The Model provides a framework for its adaptation and adoption by other researchintensive organizations. When applying the model, organizations have to formulate explicitly the organizational goals relevant for the knowledge-based resources and processes. These organizations have to define their key processes and, if requested, additional categories for the results. This model, which is especially designed for research-intensive organizations, can explain to investors and shareholders how R&D represents a sound investment. Using the indicators of goals and results, managers of research-intensive organizations can show how R&D and other complementary assets yield returns on investments.

Case study

Case study 7: Austrian Research Centers

http://www.arcs.ac.at

Company Profile: The Austrian Research Centers (ARC) is the biggest RTO (Research & Technology Organization) in Austria with both public and private owners; it operates as a private limited company. Its main role is to perform a transfer function between the basic research carried out at universities and the applied research and development needed in companies. It has 720 employees and a turnover, in 2004, of 96.2 Million Euro.

Case study background and objectives: ARC uses IC Reporting for internal management tasks as well as for communication with external stakeholders. The IC Statement is a separate report that supplements information provided by the Annual Report.

Main motivations to report on Intellectual Capital:

- Illustration of the development of Intellectual Capital;
- Explanation of the achievements of research and their benefits to stakeholders;
- Creation of transparency about the use of public funds;
- Identification of future areas of promise and tracking their possible future benefits;

Revealing leverage effects and externalities which are part of the performance potential of ARC.

Model used: ARC has developed in-house its own IC Reporting model.

Main activities undertaken to acquire, improve or monitor IC resources: The development of the Intellectual Capital is measured by the annual gathering and interpretation of indicators. These indicators are interpreted by a comparison with company goals, an analysis of their development over the years and a comparison with other RTOs. Certain indicators are also used within other management departments, such as the Human Resources Department.

Main results:

The IC Statement visualises the knowledge production process and contributes to its improved understanding of the process within ARC. Intellectual Capital, consisting of Human Capital, Structural Capital and Relational Capital is interpreted as the main source for the value creation process. The main internal benefit of carrying out the process is that of facilitating the annual discussion about the knowledge goals, the corporate strategy and the interpretation of indicators, especially in comparison to other RTOs. The process itself is more important than the report. Externally, by using IC Reporting, ARC was able to improve the level of trust with its partners (research funding agencies, customers, etc.) and was thus able to raise additional research funds.

Key message:

IC Reporting can be a valuable tool for R&D intensive enterprises as it can help them to understand their knowledge-production process and improve the relationship with partners and funding agencies.

4. Spanish: Intellectus Model ®

Description

http://www.ofenhandwerk.com/oklc/pdf_files/K-4_deCastro.pdf

The Intellectus Model [®] **(Modelo Intellectus[®])** facilitates the R+D decision making process by bringing into focus a series of key factors that directly influence the results of an organization's innovation. Within the different classes of Intellectual Capital the following aspects are highlighted:

- Human Capital:
 - Watchful culture;
 - Researcher's qualifications.
- Structural Capital:
 - Full time research staff;
 - Projects in hand;
 - Equipment;
 - Intellectual and industrial property.
- Relational Capital:
 - Scientific alliances with public centres;
 - Associations;
 - Collaboration with companies.

In this way the decisions can be related to the value attached to each of the variables according to a series of indicators. The variable 'R+D effort' is not limited to only financial resources but also to people and projects.

It could be said that the model provides an abstract representation of all of the intangibles required by company management. To the extent that the indicators reflect a particular organization's capacity to generate future income, it can provide extremely valuable information to investors and the financial markets about its real situation. The IM addresses Intellectual Capital by separating it into 5 classes so that it is possible to study its components separately without overlooking aspects of the interactions which link organisational results and the creation of inter-relational dynamics, similar to the principle of cause and effect. In this sense, the knowledge base that is needed for the development of R+D is linked to the organization's Human Capital as well as to its relations, both internal and external. In turn, the internal relations are linked to the structures and the equipment that facilitates communication, exchanges and team work, whereas the external relations involve the flows of knowledge and information resulting from networks and contacts, both with those agents directly involved in the business as well as with others that are nearer to its social environment.

Case study

Case study 8: GENETRIX

www.genetrix.es

Company profile: GENETRIX is a biotechnology company in Spain employing 40 people.

Main motivation to report on Intellectual Capital: External communication to financiers, authorities, and society was Genetrix's main objective in preparing an IC Report. The IC Statement has helped to develop Genetrix's business case at the start of the enterprise. Thanks to its originality, clear value added and relevance, the report has facilitated the raising of 20 M€ in external capital and the financiers have made highly favourable comments on the report's value. The improvement of internal management processes shall be tackled in the second phase, which is already beginning to take shape in the definition of strategy and a significant change in the way in which the organisation presents itself via its web site. In fact, the structure of the web site follows very closely the structure of the IC Report, thereby manifesting the close relationship between the image reflected in the IC Report, the reality of the organisation and the way in which it wants to be perceived.

Model used: GENETRIX used the Intellectus Model ® (MODELO INTELLECTUS®)

Main knowledge activities undertaken to acquire, improve or monitor IC resources:

Human Capital:

- Staff selection by means of very thorough criteria.
- Commitment to staff development and coordination through "company meetings".
- Development of managerial capacities.

Structural Capital (organizational):

- Strategic and progressive growth.
- Taking advantage of the managerial structure for the spin offs as they come along.
- Commitment to the creation of an internal knowledge portal (KM software and intranet).

Structural Capital (technological):

- Permanent technological up-dating.
- Acquiring the necessary equipment.
- Exploiting the set of patents.

Relational Capital (business):

- Establishing the set of clients and suppliers.
- Making manifest the set of partnerships.
- Making manifest the network of experts.

Relational Capital (social):

- Valuation of the social responsibility.
- Tracking the impact in the mass media.
- Valuation of the acknowledgements and prizes.

Main results achieved:

- Obtaining external funding.
- A structured and strategic reflection about the intangibles as a key factor in developing strategy (development of strategic thought in a hitherto hidden area).
- Identification and measurement of the intangibles that really matter to the organisation.
- Reduction of the external information asymmetry and improvement of its valuation.
- Improvement of the intangibles' internal management processes.
- Taking advantage of the model to achieve a reorganisation of and reflection about different departments.
- Increasing the staff awareness of the importance of managing the intangibles and developing KM activities.

Key message:

In the start-up phase of an enterprise, the creation of an IC Statement can help structure the business plan, create transparency to potential investors, and show the added value of the business proposition, while the originality of this way of reporting can also contribute to the ability to raise seed capital.

5. Swedish: IC-Rating[™]

Description

www.intellectualcapital.se

IC-Rating[™] is an initiative of Intellectual Capital Sweden, a private company specialized in measuring and describing non-financial assets that are not reported or described in traditional financial statements. IC-Rating[™] is based on three focus areas:

- Efficiency Present value of IC efficiency in creating future value
- · Risk Threat against present efficiency; probability of threat coming true
- Renewal and Development Efforts to renew and develop present efficiency

The IC-Rating[™] looks at the three pillars of Intellectual Capital: the Human, Structural and Relational Capitals.

The rating was inspired by the IC Value scheme from Leif Edvinsson and work from Karl-Erik Sveiby, and distinguishes between Human, Organisational and Relational Capital. All these dimensions are then measured in relation to how well they are functioning in relation to the strategic goals of the company (the Business Recipe). Each dimension receives a rating grade for 1) Current efficiency: how well is the dimension functioning today? 2) Risk: what is the risk that the current efficiency will decline? 3) Renewal/Development: to what extent do current activities contribute to improving the current efficiency?

IC Rating[™] is a standardized methodology for rating Intellectual Capital. The methodology has been developed since 1997, and has been tested empirically in more than 250 cases. The primary source in the information gathering process is indepth interviews with stakeholders, internally (management and employees) as well as externally (clients, partners, distributors, suppliers etc). An IC Rating[™] measures some 230 IC related parameters. Each parameter has been converted into a question. Each respondent in the in-depth interview is asked some 80-100 questions, and is asked to rate each question on an eight-graded scale. These grades are then aggregated to the rating grades shown in the Appendix. In addition to the rating grades, all relevant quotes and comments are recorded during the in-depth interviews, and later summarized in an anonymous document that allows the organisation to understand the rating grades in more depth.

Case study

Case study 9: Compomeasure (not their real name)

Company profile: Componeasure is a niche-player in the telecom sector, headquartered in a North European country. It develops state-of-the-art equipment for testing and measuring components, primarily used in broadband fibre networks. It has 30 employees.

Case study background and objective: Compomeasure was founded in the 1980's and decided to attract external investors in the late 1990's in order to be able to become a global player in this very R&D intensive environment. When additional capital was required in the 2000's, they decided to use the IC RatingTM tool in order to report their IC assets to potential investors. The IC Statement based on IC RatingTM was primarily used to communicate the current state of the organization's Intellectual Capital to a limited number of potential investors. This was done as an addendum to the investment memorandum. The outcome also served as a basis for current shareholders to determine whether to continue supporting the company in future investing rounds and to help them prioritise their Board discussions.

Main motivations to measure and/or report on Intellectual Capital:

- To expose in a transparent manner the current efficiency and future risk of the organization's Intellectual Capital to potential investors;
- To help current shareholder's determine whether they should invest more money in future rounds;
- To help the Board and management get a unified view of current and future challenges;
- To help the management prioritize future investments of time and money;
- To communicate current and future challenges to all personnel.

Model used: *IC*-*Rating*^{™ 22}

Main results:

The results were more or less typical for a small R&D intensive company. In particular, there were very high risks both in the business recipe and in the customer base. This is not surprising as Compomeasure depends heavily on a small number of large customers. The rating also indicated a very high risk in the Intellectual Properties, however, the new funding was primarily being sought to alleviate this threat. For management, there were many key takeaways. For example, the employees have a very high degree of efficiency, but they are not renewing their competence sufficiently. Now that they have ventured on a growth strategy they also need to pay more attention to their processes. All in all, the rating in itself was not entirely positive. Despite this, Compomeasure had no problems in securing additional financing and the new investors partly attributed their positive decision to the unparalleled level of transparency in the company as a result of the IC Report. They knew what their money would be used for, and they could see why additional funding was needed. "For the first time I actually know what I am getting myself into", commented one investor.

The IC RatingTM was the foundation for most Board discussions over the following year. It was also used as the foundation for the organization's own strategic discussions, involving all personnel. This company has moved on to become very successful and has attracted more than 20 million Euros in additional funding. The majority of this funding has been tagged for R&D investments.

Key message:

This case shows that even when an IC Statement is not entirely positive about a company, the transparency it creates can help to attract funding for R&D.

6. Belgium: ICV calculation

www.areopa.com

Description

ICV calculation has been developed by Areopa, a Belgium consultancy company specialized in change management, knowledge management and IC measurement. IC Value calculation is a complete set of 77 formulas that can be applied for a comprehensive calculation of the IC Value of an enterprise, or organization.

²² More information on IC-Rating[™] is available at: <u>www.intellectualcapital.se</u>

Case study

Case study 10: Company X

Company profile: 700 staff (organization: Management: 85, Employees: 270, Production Workers: 360, Annual training budget: 1.8 M€).

Case study background and objectives: Customer satisfaction surveys (internal and external) showed that for Company X:

- Reporting in general was late, incorrect or even completely neglected;
- Although the information was available, the time to process the information took too long;
- Response time to get information to management or customers was too slow.

To improve reporting, training and coaching was needed. Management was willing to invest if and when the return on investment could be demonstrated before the project was started and reasons for failure or success could be clearly outlined, thereby enabling proper evaluation and decision-making. Traditional methods focus on the cost of training, but fail to calculate the effects (results) achieved by a particular training. In IC terms: a training should add knowledge to the individuals and thus to the organization. In other words, the structural and non-structural Human Capital values should increase. If this were not the case, then the added value would be zero and the investment would not be worth pursuing. The objective of the assignment was exactly that: to measure the level of knowledge before and after the training sessions and put a value on the delta realised as a result of a particular training program.

The model used for IC Reporting: For this particular case a limited set of formulas from IC Value (ICV) calculation were used to demonstrate the 'effect' of particular training programmes with respect to the increase/decrease of 'Intellectual Capital' of the trainees and the organization as a whole.

Results:

The outcome of the calculations showed that:

- The training sessions yielded both an operational benefit as well as an increase in the IC Value (ICV) of the organization. Only if and when enough ICV could be created, could the long term operational benefit be sustained;
- Learning curve effects cease to have a positive impact on productivity growth after a certain period of time, requiring new training efforts;
- Based on the formulas €-values could be calculated providing information on the effect of training sessions on general financial performance, knowledge transfer of Intellectual Capital and structural and non-structural Human Capital;

allowing management to compare options and to take sound decisions.

Key messages:

ICV calculation is complex and very time consuming, because a lot of data need to be collected and interpreted and quite a number of calculations need to be carried out and put into perspective. Since IC clearly comprises distinct areas, ICV techniques can be used to calculate very specific sub-sections of elements that are part of the Intellectual Capital of an organization or an enterprise. In this particular case the efforts focused on the calculation of the increase of the structural and non-structural Human Capital Value of an organization as a result of particular training sessions, allowing management to concentrate resources on real value creating efforts, instead of focusing on the 'cost-effectiveness' (i.e. the cheapest training sessions available).

7. French: IC-dVAI[®]

Description

The IC-dVAI approach was developed by Ahmed Bounfour, Associate Professor Research Programme on Intangibles, University of Marne La Vallée. **The IC-dVAI**[®] is a strategic approach to Intellectual Capital from a dynamic perspective. The approach has been implemented under different contexts, at microeconomic as well as at macroeconomic levels. As far as metrics are concerned, these have to be defined dynamically along four important and interrelated dimensions of competitiveness:

• Resources as inputs to the production process: tangible resources, investment in R&D, acquisition of technology, etc.

- Processes. It is through processes that the deployment of a dynamic strategy founded on intangible factors can really be implemented.
- The building of intangibles (Intellectual Capital). These can be built by the combination of intangible resources.
- Outputs. It is on this level that performance of organizations is classically measured, through the analysis of their products and services' market positioning.

The IC d-VAL® defines and measures Intellectual Capital in terms of relative indexes as well as in monetary terms. The starting point is a clear definition of the main components for the four dimensions – Resources, Processes, Assets and Outputs. Then a benchmarking process is conducted for these items. Basically we compare the position of an enterprise or a nation to those considered as best performers. The benchmarking exercise leads to calculating ad hoc performance indexes, as well as to a composite index per activity, company, group, country, region or any community.

Case study

Case study 11: Data Processing in the Engineering Department of a Large Airline

Company profile: The company is an important international airline. The internal department for data processing used IC Reporting to benchmark its position against other airlines. For this department, the principal key factors of competitiveness are those relating to the improvement of the quality of the supplied service and to the realisable reduction in cost, due to the methodological developments implemented.

Case study background and objectives: From the point of view of the leaders of the department, it is important to develop internal resources with the intent to deliver "world class" service. To ensure such a quality of service, a hierarchy of criterion was established. Several factors were identified as particularly critical:

- For the resources: the investment in R&D and innovation, the general level of the financial resources available to the firm and the quality of technology and knowledge held by the firm.
- For the processes: the ability to combine intangible resources with the processes and systems
 dedicated to the creation of new knowledge.
- For output: the quality of the internal services.

The model used for IC Reporting: The IC-dVAl[®] (Intellectual Capital dynamic Value²³)

Main findings: The benchmarking of the competitive positioning of the department compared to those best in class showed that the department is positioned better in terms of output and resources than in terms of processes. The total index of performance was good, even though progress could be made on some items.

Key messages: This case study illustrates the possibility of valuing three aspects of Intellectual Capital: resources, processes and output. This offers several advantages:

- benchmarking corporate performance;
- correction of the market's possible value overestimates;
- the indication of areas of improvement;
- the possibility of developing performance indicators directly connected to operational responsibilities such as: the direction of research for investment in R&D, the direction for product design responsibility, development that optimises the "time-to-market" constraints, or the direction of human resources for the motivation and the development of human capital, whether it is considered on the individual or collective level;
- the development of a "signalling" policy that addresses the main internal and external stakeholders;
- the presentation of a reasonable indication of the value of the firm.

²³ The IC-dVAl[®] has been developed by A. Bounfour. (Bounfour, 2000, 2003)

8. European: MERITUM

www.uam.es/meritum

Description

The MERITUM project was developed jointly by research groups from Spain (coordinator), France, Norway, Sweden, Finland and Denmark. **MERITUM** Guidelines for Managing and Reporting on Intangibles provide a common framework for the identification, measurement and control of intangibles as well as proposing criteria for the disclosure of information on the intangible determinants of the firm's value. The purpose of the Guidelines is, on the one hand, to assist companies in the development of their ability to identify, measure and control its intangibles, in order to increase the efficiency of their management and to improve their financial performance. On the other hand, the Guidelines attempt to provide useful guidance for firms willing to disclose information on the intangible determinants of their value creation capability, in order to help the providers of capital to efficiently estimate the future payoffs and the risks associated with their investment opportunities. MERITUM distinguishes between Human, Structural and Relational Capital.

Case study

Case study 12: INGENASA

www.ingenasa.es

Company profile: INGENASA is a biotechnology firm working in the area of animal health. It has 33 employees and a turnover in 2004 of 2.1 million Euros. It is a highly qualified company with 52% of the employees university graduates and 40% holding a PhD. Its customers, suppliers and R&D partners are important sources of innovation.

Case study background and objective: INGENASA is a small company that has not made any previous attempt to measure, manage or publicise its Intellectual Capital. However, it has recently decided to apply the MERITUM model and Guidelines to the company and learn from the experience. Accordingly, a process of identification of its critical intangible resources and activities has been developed and a set of indicators to manage and monitor them has been constructed. The indicators have been checked against a series of characteristics such as: relevance, objectivity, reliability, feasibility, and usefulness. The IC Statement that has been produced will be used for internal management purposes. The company is also willing to combine it with the Annual Report.

Main motivations to report on Intellectual Capital: An IC Statement is a good internal tool to spread and communicate the vision and mission of the company within the organization. As an external tool it is a good way to show to stakeholders the value creation process of the firm in a systematic manner, focussing on aspects of crucial importance for a firm like INGENASA: knowledge creation and innovation.

Model used: The company implemented the MERITUM model.

Main activities undertaken to acquire, improve or monitor IC resources: INGENASA is a highly innovative company and its main structural capital activity is R&D; to which it devotes 50% of its turnover. Its main aim is to create knowledge and innovation. Most of its supporting activities – such as the permanent training of all employees, the activities to acquire R&D funds, both at national and international level, and meetings with suppliers, customers and partners – are aimed at knowledge creation. The company also codifies its knowledge by developing internal manuals and protocols and by registering and maintaining patents, which are afterwards licensed. Internal quality assurance processes and employees' and customers' satisfaction surveys are also usually undertaken.

Main results:

During the exercise of creating the IC Report, the management of INGENASA realized that the company had many intangible resources and that it was undertaking many intangible activities. However, these resources and activities were not measured and the IC Reporting exercise helped to create some very simple indicators; like the percentage of revenue coming from new products. These indicators can show the potential of the company to stakeholders. The exercise has helped the company to realize that there is a need for company routines to monitor Intellectual Capital and a need to market this within the firm.

In a small company it is a necessary that all employees be convinced of the importance of IC Reporting for the company. The management believes that IC Reporting can make the investments of the company in knowledge more visible and that as a result, the company may become more attractive to potential business angels or venture capital investors.

Key message:

This case shows that starting an IC Reporting exercise can produce a lot of new insights into the company thereby highlighting the importance of IC resources and activities for company success.

Tool

Tool 5: Characteristics of the Indicators

A long list of indicators can be a burden for a company. It may increase its management cost without providing clear benefits. Companies need to make sure that the indicators they are constructing fulfil a set of characteristics to make the effort interesting and worthwhile.

The characteristics are the following (source: MERITUM [2002])

		USEFUL			
Relevant		Comparable		Reliable	
Significant Understandal	le Timely		Objective	Truthful	Verifiable
		Feasible			

<u>USEFUL</u>: allows decision making both by internal and external users.

<u>RELEVANT</u>: provides information that can modify or reassure the expectations of decision makers. To allow this, they should be:

- SIGNIFICANT: related to issues critical for the companies,
- UNDERSTANDABLE: presented in a way it is easily understood by potential users, and
- TIMELY: available when it is required for analysis, comparison or decision making purposes.

<u>COMPARABLE</u>: presented following general accepted criteria, so that users may make comparisons over time and across companies, and

<u>RELIABLE</u>: trustworthy. This requires the indicators to be:

- OBJECTIVE: the value is not affected by any bias arising from the interests of the parties involved in the preparation of the information,
- TRUTHFUL: the information reflects the real situation, and
- VERIFIABLE: it is possible to assess the credibility of the information it provides.

<u>FEASIBLE:</u> the information for their elaboration can be obtained from the company's information system, or the cost of modifying those systems to obtain the required information should be lower than the benefits (private or social) arising from the use of the indicator.

9. Japanese: Guidelines for Disclosure of IA Based Management

http://www.meti.go.jp/policy/intellectual assets/GuidelineforIAM.pdf

Description

The Guidelines for Disclosure of Intellectual Assets Based Management were published by the Japanese Ministry of Economy, Trade and Industry. They describe the outline of a voluntary intellectual assets based management report that explains the probability of future cash flow by using intellectual assets as sources of future profits as well as historical performance. The guidelines suggest that an intellectual assets based management report should have the following structure.

[Main body (General)	Basic management philosophy
(General)	
	Outline of business characteristics
(From Pas	st to Present)
	A: Management policy in the past
	B: Investment (based on A) (performance figures included)
	C: Unique intellectual assets accumulated in the company, strengths based on them, and value creation method (based on A and B) (supporting intellectual assets indicators included)
	D: Actual performance in the past, such as profits (as a result of value creation C) (figures included)
(From Pre	sent to Future)
	E: (Based on C and the assessment of the past to the present) Intellectual assets that are rooted in the company and will be effective in the future, and future value creation methods based on them (supporting intellectual assets' indicators included)
	F: Identification of future uncertainty/risks, how to deal with them, and the future management policy including those elements
	G: New/Additional investment for maintenance and development of intellectual assets needed (in line with the management policy F) (figures included)
	H: Expected future profits, etc. (based on E to G) (numerical targets included)
[Attachme	nt]
	llectual assets' indicators (optional)

In addition, the guidelines provide a comprehensive list of possible indicators in the area of:

- Management stance/ Leadership;
- · Selection and concentration;
- External negotiation power/ relationships;
- Knowledge creation/ innovation/ speed;
- Teamwork/ organizational knowledge;
- Risk management/ governance;
- Coexistence in society.

10. Australian: Guiding Principles on Extended Performance Management

The Australian Guiding Principles on Extended Performance Management were developed by the Society for Knowledge Economics. The Society was established in June 2005 following a mandate from the Australian Government Consultative Committee on Knowledge Capital and the Australian Government Information Management Office. The Society's founding members include CPA Australia the Institute of Actuaries of Australia, the Australian Government Consultative Committee on Knowledge Capital and Microsoft Australia.

The Guiding Principles propose a framework for structuring an extended performance account that supplements traditional financial statements. The framework distinguishes between three forms of Intellectual Capital: Human Capital, Structural Capital and Relational Capital. It suggests that for each type of capital, companies report on their strategic objectives, their managerial efforts (both current and planned), and related indicators; including indicators on the external social, environmental or economic impact of the efforts. The aim is to produce a one page account, which provides a summary of the value and performance of the organization's knowledge intensive resources and activities relative to its strategic objectives.

	Strategic Objectives	Manageria	al efforts	(Ext	Indicators ernal and Inter	nal)
		Current activities	Planned actions	Indicators	Past/ Current	Target
Relational capital						
Structural capital						
Human capital						

Appendix H. The AIAF model

The AIAF model for evaluating company communication on intangibles (2002)

In recent years the Italian Association of Financial Analysts (AIAF) has become involved in the study of several issues about intangibles (in particular for explaining the growing differences between the values of companies, as disclosed in the financial statements, and the values expressed by the stock market).

One study, realised in cooperation with the University of Ferrara, has specifically examined intangible asset communication (AIAF, 2002).

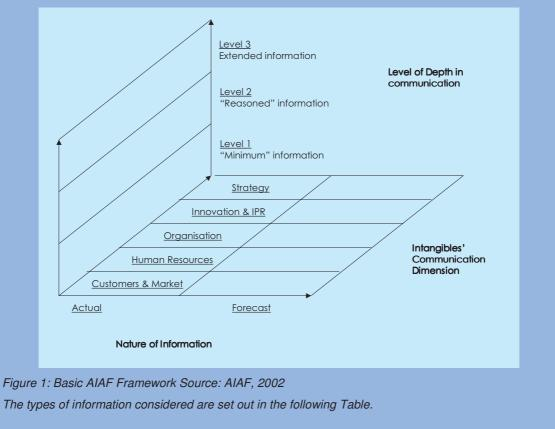
The aim of this study is to create an enterprise classification system on three levels, depending on the company capacity to provide information about its intangibles.

The model is based on a three-dimensional framework (Figure 1). The three dimensions are the following:

- the nature of information: forecast and actual;
- the five communication dimensions: strategy, customers and markets, human resources, processes and innovation, and finally, organisation;
- the level of depth in communication: "minimum" information, "reasoned" information, and "extended" information.

The model should, in principle, be applicable to different industries. Obviously, for certain industries the information on several dimensions might be unavailable or it might not be relevant for the analysis. For example, the processes and innovation dimension is unquestionably relevant for new economy companies, but not for companies operating in traditional markets (even though intangibles are always important for all types of companies).

As to the level of depth in communication, there is also a "zero" information level where the information provided by the company covers none of the five communication dimensions. In such cases, the analyst is not able to formulate any estimation given that data available is inadequate.



Г	Customers & Market	Human Resources	Organisation
•	Customer (name, number, localisation, type, etc) Supplier (number, localisation, etc) Market (description, market share, etc)	 Employee (number, number of woman, full-time, part-time, etc) Remuneration policy Employee policy Training activities 	 Organisation chart Factories (number, localisation, etc) Cultural activities Organisational structure (description)
IΓ	Innovation & IPR	Strategy	
• • •	R&D (activities, expenses, investments etc) Researchers (number, name) Technologies Objectives and organisation	 Strategy (plan, agreements, etc) Focus, mission Target and objectives Environmental or social policy 	

As to the levels of the depth in IC communication, they can be described as follows.

Level 1- "Minimum" information

The specific characteristics of the first information level on intangibles are as follows:

- Included in the statutory and consolidated financial statements of the period;
- Mainly directed towards actual figures;
- Must ensure at least the minimum coverage of the five dimensions identified;
- It is largely qualitative.

In this case, the objective of the company is to provide the analyst with a clear outline of the company's strategy and the key variables that management keeps under control for the purpose of carrying out this strategy. Through these first indications, perhaps the analyst will not be able to define a complete method for assessing the Intangible Capital; however, it will be possible to have an idea of how the company's intangibles may be made up. This level allows the analyst to formulate at least a "minimum" image of the intangible investment of an enterprise, whilst this is not possible with "zero" information.

The distinguishing factor between this basic level and level "zero" is the ability to provide a non-partial outline of the subject. Perhaps the company is communicating very general information that is highly approximated; nonetheless, the 5 dimensions of communication described above should all be covered and detailed.

The principal weakness in this level of information is due to the scarce inclination to provide forecast elements, which, as already mentioned, constitute one of the most important areas for evaluation purposes.

Level 2 - "Reasoned" information

The specific features of the second information level on intangibles are the following:

- Included in the statutory and consolidated financial statements of the period;
- Also directed towards forecast information;
- Organised according to the logic of "IC Reporting".

The second level assumes that the company has commenced an "ad hoc project" for communication relating to the subject of intangibles. This level reflects then the company's intention to increase its communications concerning intangibles.

The document used as a reference is still the consolidated financial statements, in which a section could be created that summarises all of the information relating to intangibles. The management report would appear to be an ideal document for this information, although some sections of the notes to the accounts could also be dedicated to these matters.

The information provided may be similar to the first level, but the forecast element should be accentuated. In particular, for each of the five dimensions indicated, information should be provided, including qualitative indications, regarding the expected development of the dimension, the company's strategy and the related general objectives.

	Year -2	Year -1	Year 0	Objective
Customers				
Number of active clients				
Market share				
Retention rate				
Personnel				
Employees by category				
Average employee cost by category				
Turnover				
Organisation				
Organisation chart				
Peripheral organisation and locations				
Value of licenses				
Processes and innovation				
New products				
Turnover breakdown for new products (analysed by phase of				
corresponding life cycle)				
Research costs				
Strategy				
Financial indicators (ad hoc and aimed at providing a picture				
of the general strategy progress described in the related section)				
(e.g.: degree of diversification= principal product turnover				
/total turnover , profitability=ROE)				

Figure 2 – Example of a concise control table for IC information

The information contained could be summarised in a concise control table, as per the structure set out in Figure 2. This could include 15/20 indicators that, interpreted through the qualitative information used to represent them, could favour a general understanding of the subject area and, in particular, provide a measure that is comparable over time.

Level 3 – Extended information

At the third information level the company draws up a specific document relating on intangibles (cf. IC Report). This document may be structured on the basis of the five dimensions of communication, or more, and each section may include qualitative and quantitative information on the company's intangibles.

Each section will contain an extended level of information with:

- Qualitative descriptions;
- Quantitative data;
- Actual data and forecast information.

We set out below a sample summary of an IC Statement (Table 2).

Sect I	Strategy
	1 The company-products & services
	2 The market
	3 Competitors
	4 Development prospects (internal growth vs external growth)
	5 Commercial/industrial alliances
Sect II	Customers
	6 Reference market (analysis per customer, geographical area, products, points of sale,)
	7 Market share
	8 New clients
	9 Profitability margin of the activity
	10 Investment in client acquisition
	11 Investment in client maintenance
Sect III	Personnel
	12 Employees (number and breakdown)
	13 Remuneration structure
	14 Average employment history/length of service in the company
	15 Turnover
	16 Training
	17 Ability to attract qualified resources
	18 Level of qualification
	19 Management
Sect IV	Organisation
	20 Organisation chart
	21 Locations (offices and factories)
	22 Licenses
	23 Suppliers (number, turnover, certification processes,)
	24 Description of information systems
	25 Structure functioning (support systems, shared databases, network connections,)
Sect V	Processes & information
	26 Description of sector innovation processes
	27 Technology utilised
	28 New ideas/projects/products implemented
	29 Investment in product development
	30 Investment in new product development (design-implementation)
	31 Breakdown of turnover for new products (analysed by corresponding life cycle phase)32 Institutional research activities (publications,)
Sect VI	· · · · ·
Jeci VI	Forecasts and objectives

Table 2 - Sample Summary of an IC Statement

In order to facilitate the assignment of an enterprise's IC information to one of the three levels of communication, a radar diagram was designed, still in collaboration with the University of Ferrara (Figure 3). This graphic helps to represent the results obtained and it facilitates conclusions. The diagram can also represent both the level of information supplied by an individual company and the level of information supplied by a sample of companies.

The scale goes from 0 to 15, representing the measurement of communications capacity. A "zero" score represents a zero information level; on the other side of the scale, a score of 15 represents optimal (extensive) information. Between these two extremes, two intermediate information levels have been identified: insufficient ("minimum"), with a score of 5, and sufficient ("reasoned"), with a score of 10.

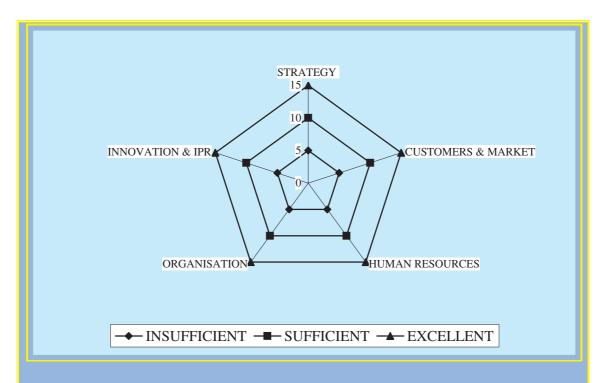


Figure 3 – Radar Diagram Source: AIAF, 2002.

In conclusion, given that the implicit value of intangibles translates into more justifiable, future profit benefits, a complete analysis of the intangible factors must be such that the analyst may independently form a more precise opinion on the short and medium term projections of the company valued as a whole. This opinion may be expressed using various approaches and methods:

It may be expressed as a summary indicator formed on the basis of properly organised information gathered in the IC Statement;

or

It results in a corrective factor as an additional, adjusting component of the basic valuation parameters and, in particular, in relation to the cost of capital.

The final result of the analysis could be that of refining the estimated cost of capital for the company. A lower cost of capital would be obtained in those situations where the value of intangibles is much higher than the sector average; similarly a higher cost of capital would be attributed to companies in the opposite situation. What we would like to point out here is that the absence of information on this subject leads to conditions of high volatility.

Appendix I. The ELIOP case

Company profile: The company is working in the area of control systems. It employs 150 employees. Its turnover in 2004 was 18.3 million Euros.

Case study background and objectives: The company started to produce some information on Intellectual Capital in 1997. At that moment a few indicators were produced for management purposes and used in the narrative part of the Annual Report. From 1999 onwards the company applied the MERITUM model and between 1999 and 2002 a knowledge narrative and a set of indicators was published as part of the Annual Report. However since 2002 the disclosure of this information was stopped and the information obtained from the model is now only used for internal management purposes. The reason is that the company feels that disclosure is only useful if the market and the stakeholders appreciate it and if comparison with other companies is possible. This was not the case as Spanish financial institutions did not seem to react favourably to IC information and not many companies, in the same or other industries, were keen to produce IC Reports. Without commonly accepted concepts and internationally agreed upon definitions for some of the indicators for Intellectual Capital, the company felt that the effect of reporting on Intellectual Capital may be counterproductive because an indicator may be understood in the wrong way by an external reader.

Main motivations to measure and/or report on Intellectual Capital: The company felt that it is extremely useful for strategic decision making, since the IC Statement reflects much better the real value of the company than the financial statements.

Model used: The company follows the MERITUM model and distinguishes between Human, Structural and Relational Capital.

The **MERITUM** Guidelines for Managing and Reporting on Intangibles provide a common framework for the identification, measurement and control of intangibles as well suggesting criteria for the disclosure of information on the intangible determinants of the firm's value. The purpose of the Guidelines is to assist companies in the development of their ability to identify, measure and control its intangibles in order to increase the efficiency of their management and to improve their financial performance. In addition, the Guidelines attempt to provide a useful guide for firms willing to disclose information on its IC in order to help the providers of financial capital to estimate efficiently the future payoffs as well as the risks associated with their investment opportunities. MERITUM distinguishes between Human, Structural and Relational Capital.

Main activities undertaken to acquire, improve or monitor IC resources: As a result of working with the IC Report, the main focus of the management of ELIOP turned on the following activities:

- <u>Human Capital</u>: a) Rotation; b) Employee satisfaction; c) Training
- <u>Structural Capital</u>: a) Technology and Innovation activities; b) Follow up of turnover coming from innovations and new products
- <u>Relational Capital</u>: a) Customer satisfaction; b) Long term customer relationships; c) Communication

Main findings:

- The IC Reporting process has helped ELIOP to define precise objectives for its R&D and to manage and monitor the development of its R&D activities.
- Job rotation and permanent monitoring of employee satisfaction has improved the working climate and has increased productivity.
- The organization of the R&D function has been changed drastically. Before the use of IC Reporting there were two different positions, a) the product manager (responsible for R&D activities) and b) the project manager (responsible for marketing activities). They cooperated at different stages in the production process. After the implementation of IC Reporting, there is just one person who plays the two roles at different moments of time. The higher integration between the two departments has resulted in greater efficiency and efficacy of the whole process.

Key message:

ELIOP felt that there was no use for the external publication of their IC Statement as long as there are no internationally accepted concepts for Intellectual Capital and no standard definitions for the most important indicators. Meanwhile, the company continues to use IC Reporting to support business management.

Appendix J. References

- AIAF, 2002. Official Report n. 106, The communication of intangibles and intellectual capital: an empirical model of analysis, Milan
- Airtel-Vodafone Foundation, Madrid, and Zambon (2000), The strategic connotations of knowledge and intellectual capital: the new drivers of the internal and external company value, presentation delivered at the Business International Conference on "The value of intangible assets", Milan, March.
- Alwert, K., Bornemann, M., Kivikas, M. (2004) "Intellectual Capital Statement Made in Germany; Guideline on the preparation of an intellectual capital statement", The German Federal ministry of economics and labor, Berlin.
- Alwert, K., Heisig, P., Mertins, K. (2005), Wissensbilanzen-Intellektuelles Kapital erfolgreich nutzen und entwickelen, Springer Verlag, Berlin
- Andriessen, D. (2004), Making sense of Intellectual Capital Designing a method for the valuation of intangibles, Elsevier Butterworth-Heinemann, MA, USA.
- Andriessen, D., Tissen, R., (2000), Weightless wealth: find your real value in a future of intangibles assets, Financial Times Prentice Hall, London.
- Arbeitskreis "Immaterielle Werte im Rechnungswesen" der Schmalenbach-Gesellschaft für Betriebswirtschaft e.V. (2001), Kategorisierung und bilanzielle Erfassung immaterieller Werte, in: Der Betrieb, 19.
- ARC seibersdorf research GmbH (2002), "Intellectual Capital Report 2002- Knowledge shapes the future", Seibersdorf, Vienna.
- Baldwin, J.R., Johnson, J. (1996), "Business strategies in more- and less-innovative firms in Canada", Research Policy 25: 785-804.
- Ballot, G., Fakhfakh, F. and Taymaz, E. (2001): Firms' Human Capital, R&D and Performance: A study on French and Swedish Firms. Labour Economics, 8: 443-462.
- Bañegil, T.M. and R. Sanguino (2005) Informe sobre el Estado del Arte de la Gestión del Conocimiento en España. Grupo de Gestión de Empresas. Universidad de Extremadura. Working Paper 05/42001
- Bounfour A. (2003), The Management of Intangibles, The organisation's Most Valuable Assets, Routledge, London and New York.
- Bounfour, A, and Edvinsson, L (2005), IC For Communities, Nations, Regions, and Cities, Butterworth-Heinemann, Boston.
- Bounfour, A. (2005), "Modeling intangibles, transaction regime versus Community regime", in: Bounfour A., Edvinssson.L. (eds.), Intellectual Capital for Communities, Nations, Regions and Cities. Elsevier Buttwerworth-Heinemann, Boston, MA. Chapter 1.
- Bounfour, A.(forthcoming.) Knowledge resources, complementary assets and reporting.
- Canibano, L.; García-Ayuso, M.; Sánchez, P. (2000) Shortcomings in the measurement of innovation. Implications for accounting standard setting. Journal of Management and Governance, Vol, 4, n 4, pp. 319-342.
- Chaminade, C. and U. Johansson (2003) Can guidelines for intellectual capital management and reporting be considered without addressing cultural differences? Journal of Intellectual Capital, Vol 4, nº 4, pp 528-542
- Chiesa, V., Piccalunga, A. (1999) "The Birth of High-Tech Firms, Impresa & Stato", No.43.
- Czarnitzki, D., Hussinger, K. (2004) "The IInk Between R&d Subsidies, R&D Spending and Technological Performance", ZEW Discussion Paper No. 04-56, Mannheim.
- Cordazzo M. (2005), "IC Statement vs. Environmental and Social Reports: An Empirical Analysis of their Convergences in the Italian Context", *Journal of Intellectual Capital*, Vol. 6, no. 3

- Di Tommaso M.R., Paci D. (2004), 'The Geography of Intangibles", in P. Bianchi, S. Labory, *The Economic Importance of Intangibles*, Aldershot: Ashgate.
- Dodgson, M., Bessant, (19969 J. Effective Innovation Policy. A New Approach, International Thomson Business Press.
- Edvinsson, L (2002), Corporate Longitude-Navigating the Knowledge Economy, Book House Publishing, Sweden
- Edvinsson, L., and Malone, M.S. (1997), Intellectual Capital: realizing your company's true value by finding its hidden brainpower, Harper Business, New York.
- Edvinsson, L., Richtner, A. (1999) "Words of value- giving words to IC", Skandia.
- ENSR (2002) Enterprise Survey
- European Commission (1997), "Second European Report on S&T Indicators", Luxembourg.
- European Commission (2000), The European Observatory for SME Sixth Report, Luxembourg.
- European Commission (2002) "Observatory of European SMEs 2002, no. 6, High-tech SMEs in Europe", Luxembourg.
- European Commission (2003 a) "Observatory of European SMEs 2003, no. 2, SMEs and access to finance", Luxembourg.
- European Commission (2003 b), Observatory of European SMEs. Highlights form the 2002 Survey, ENSR Enterprise Survey 2002, Brussels
- European Commission (2003 c), Third European Report on Science and Technology Indicators.
- European Commission (2003d) "Observatory of European SMEs 2003", No. 8. Highlights from the 2003 Observatory, Brussels.
- European Commission (2004a), European Innovation Scoreboard 2004.
- European Commission (2004b), Innovation in Europe results for the EU, Iceland and Norway.
- EVCA (2002), The Survey of the Economic and Social Impact of Venture Capital in Europe.
- German Accounting Standards Committee (2002), GAS 12 Non-current intangible assets, Berlin.
- Gray, C. (1997), Managing Entrepreneurial Growth: A question of Control? in: Deadkins et al. (eds.), Small Firms: Entrepreneurship in the Nineties, Paul Chapman, London.
- Hand J., & Lev. B. (2003), Intangible Assets- values, Measures, and Risks, Oxford University Press,NewYork.
- IFKA (The Institute of Market Trends) (2002), The Danish Supply of Courses Upgrading of Competences in the Private Sector, Copenhagen.
- Johanson, U & Backlund, A, "Can health be subject to management control?" Textbook on Stress. Eds.; Bengt B. Arnetz & Rolf Ekman, Wiley. Forthcoming
- Kaplan, R.S, Norton D.P. (1996), The Balanced Scorecard: Translating Strategy into Action, Harvard Business School Press, Boston, MA.
- Kivikas, M, & Pfeifer, G. (2005) Wissenzbilanzierung als Chance für Standort Deutschland; Ein Fallbeispiel. Finanz, 12.
- Koch, G; Leitner, K.H.; Bornemann, M. (2000) Measuring and Reporting Intangible Assets and Results in a European Contract Research Organisation. Joint German-OECD Conference, Section on Benchmarking Industry-Science Relationships, Berlin,
- Laursen, K., Foss, N.J., (2000), "New HRM Practices, Complementarities, and the Impact on Innovation Performance", Working Paper, Department of Industrial Economics and Strategy, Copenhagen Business School.
- Leitner, K.H, Warden C. (2003), "Managing and reporting knowledge-based resources and processes in research organisations: specifics, lessons learned and perspectives", Elsevier/ Management Accounting Research, Vol 15, pp. 33–51
- Leitner, K.H. (2005) "Managing and reporting intangibles assets in Research Technology Organisations", R&D Management", Vol 35 No 2, pp. 125-136

Lev, B. (2001), Intangibles. Brookings Institution Press, Washington, D.C.

- MERITUM (2002), Canibano, L. Garcia Ayuso, M. Sanchez, P. Chaminade, C (Eds) Guidelines for managing and reporting on intangibles (Intellectual Capital Report), Airtel-Vodafone Foundation, Madrid. Available at: <u>www.uam.es/meritum</u>
- METI (2004), Ministry of Economy, Trade and Industry, Reference Guideline for Intellectual Property Information Disclosure: In the pursuit of Mutual Understanding between Companies and Capital Markets through Voluntary Disclosures of Information on Patent and Technology. Available at: http://www.meti.go.jp/english/information/downloadfiles/cIPP0403e.pdf

METI (2005), Ministry of Economy, Trade and Industry, Guidelines for Disclosure of Intellectual Assets Based Management. Available at: http://www.meti.go.jp/policy/intellectual_assets/GuidelineforIAM.pdf

Michie, J., Sheehan, M. (1999), HRM Practices, R&D Expenditure and Innovative Investment: Evidence form the UK's 1990 Workplace Industrial Relations Survey, Industrial and Corporate Change 8: 211-234.

Mouritsen, J. (2001), IC and the Capable Firm, Copenhagen Business School.

- Mouritsen, J., Bukh, p., Kaasgaard B. H. (2005), Understanding Intellectual Capital in an Innovative Medium-sized Firm: The Case of Maxon, The Aarhus School of Business, Copenhagen.
- Mouritsen, J., et.al. (2003 a), Analyzing Intellectual Capital Statements, The Danish Ministry of Science, Technology and Innovation. Copenhagen.
- Mouritsen, J., et.al. (2003), Intellectual Capital Statements The New Guideline, The Danish Ministry of Science, Technology and Innovation, Copenhagen.
- Mouritsen, J., Larsen, H.T. & Bukh, P.N. (2001a) Reading Intellectual Capital Statements: Describing and Prescribing Knowledge Management Strategies, Journal of Intellectual Capital Vol.2, no. 4, pp. 359-383
- NIF-The Nordic Industrial Fund (2003) "Nordic harmonized knowledge indicators-Harmonized guidelines for IC Reporting in the Nordic IT industry", NIF, Copenhagen.
- Normann, Ramirez, R. (1999), Value Constellations, Blackwell.
- OECD (2002, 6th edition) "Frascati Manual 2002; Proposed Standard Practice for Surveys on Research and Experimental Development." OECD Publications, Paris, France.
- OECD/European Commission Eurostat (1997, 2nd edition) "Proposed guidelines for collecting and interpreting technological innovation data Oslo Manual, The Measurement of Scientific and Technical Activities." OECD Publications, Paris, France.
- PIP Project -Putting IC into Practice (2004 version 2), The selected indicators, Nordisk Innovations Center.
- Prince, Y. (1998) 'De innovativiteit van de Nederlandse industrie', [Innovation capacity in the Dutch industry], EIM reports.
- Romer, P. (1990): Endogenous Technical Change. Journal of Political Economy, 98, 5: pp71-102.
- Roos, G., Roos, J., Dragonetti, N., and Edvinsson, L. (1997), Intellectual Capital: navigating in the new business landscape, University Press, New York: New York.
- Rothwell, R. and Dodgson, M. (1989) 'Technology-based small and medium sized firms in Europe : the IRDAC results and their public policy implications', Science and Public Policy, Guildford, Vol. 16, No. 1, Feb. 1989, pp. 9-18.
- Rübig, P. (2005) 'SMEs on their way to Lisbon'', The European Enterprise Journal -A publication of the European Enterprise Institute, No 2, pp. 12-13
- Society for Knowledge Economics (2005), Australian Guiding Principles on Extended Performance Management; A Guide to Better Managing, Measuting and Reporting Knowledge Intensive Organisational Resources.
- Subcommittee on Management & Intellectual Assets (2005), Interim Report by Subcommittee on Management & Intellectual Assets, New Growth Policy Committee, Industrial

Structure Council, Japan. Available at:

http://www.meti.go.jp/policy/intellectual assets/english.htm

- Sullivan, P.H. (1998), Introduction to Intellectual Capital management, John Wiley & Sons, NewYork.
- Sveiby, K.E. (1997), The New Organizational Wealth: Managing and Measuring Knowledge-Based Assets, Berrett-Koehler, San Francisco.
- Teece, D. (1987), "Profiting from technological innovation: implications for integration, Collaboration, Licensing and Public Policy", in : "The Competitive Challenge: Strategies for Industrial Innovation and Renewal, D.J. Teece (ed.), Ballinger, Cambridge, MA.
- Teece, D. (2000), Managing Intellectual Capital, Oxford University Press. Oxford.
- TERSTI (2003), Third European Report on Science & Technology Indicators 2003, DG Research, European Commission.
- UNESCO (1978), Recommendation Concerning the International Standardization of Statistics on Science and Technology, Paris.
- University Organisation and Studies Act (Universities Act 2002), University Organisation Amendment Act and Universities of the Arts Organisation Amendment Act, No. 120/2002 / 9th August, 2002, National Council of the Republic of Austria.
- Wall, A., Kirk, R., Martin, G. (2004), Intellectual capital- Measuring the immeasurable, Elsevier, Oxford, UK.

Wallison, Peter J. (2004) The New Republic, December 20, 2004.

- Wissenskapital (2003), Future culture and earnings capabilities of Celle Technology Center, Wissenskapital Edvinsson & Kivikas Entwicklungsunternehmen, Oberreichenbach.
- Zambon S. (ed.) (2003), *Study on the Measurement of Intangible Assets and Associated Reporting Practices*, prepared for the "Enterprise" Directorate General of the European Commission, April, Brussels, available at: http://europa.eu.int/comm/enterprise/services/business_related_services/policy_papers

brs/intangiblesstudy.pdf

European Commission

EUR – 22095 Reporting intellectual capital to augment Research, Development and Innovation in SMEs – Report to the Commission of the High Level Expert Group on RICARDIS

Luxembourg: Office for Official Publications of the European Communities

2006 — 164 pp. — 21.0 x 29.7 cm

ISBN 92-79-02149-4

SALES AND SUBSCRIPTIONS

Publications for sale produced by the Office for Official Publications of the European Communities are available from our sales agents throughout the world.

You can find the list of sales agents on the Publications Office website (http://publications.europa.eu) or you can apply for it by fax (352) 29 29-42758.

Contact the sales agent of your choice and place your order.

The RICARDIS report is the result of the work of a group of experts set up by the European Commission and composed of specialists from all over Europe. The group was asked to identify the relevant categories of intellectual capital, present the reasons for which the various categories are important to research intensive SMEs and the financial sector and suggest ways in which research intensive SMEs can be stimulated to report on their intellectual capital. Furthermore, an overview of recent initiatives, current challenges and existing trends is provided, as well as comparative analyses based on a number of case studies. The findings of this report are in many cases not only applicable to SMEs, but also to other types of enterprise and to research organisations.

The report identifies a number of recommendations that draw partially from earlier work for the European Commission on increasing the transparancy of Intellectual Capital, in particular the recommendations by the PRISM and MERITUM/E*Know-Net projects and the Study on the Measurement of Intangible Assets and Associated Reporting Practices (Zambon, 2003). These recommendations include:

- Producing a practical guide on IC reporting for research intensive SMEs, banks, investors and infomediaries;
- Using IC reporting as an important criterion for public support;
- Applying IC reporting as a tool for government agencies;
- Commencing further research on new business model dynamics and the importance of intellectual capital;
- Setting up an international Standardisation Steering Group;
- Encouraging banks to develop new forms of finance for research-based SMEs;

The group has also proposed the establishment of a European Adoption Task Force to raise IC awareness and to improve and promote IC reporting competencies among research intensive SMEs.

This report is issued further to the European Commission's communication 'More research and innovation' (COM(2005)488), which has already set out some actions in this area.



